# Expressiveness and Performance of Full-Text Search Languages

Chavdar Botev Cornell University cbotev@cs.cornell.edu Sihem Amer-Yahia AT&T Labs–Research sihem@research.att.com Jayavel Shanmugasundaram Cornell University jai@cs.cornell.edu

#### Abstract

We study the expressiveness and performance of full-text search languages. Our main motivation is to provide a formal basis for comparing such languages and to develop a model for full-text search that can be tightly integrated with structured search. We develop a formal model for full-text search based on the positions of tokens (words) in the input text, and develop a full-text calculus (FTC) and a full-text algebra (FTA) with equivalent expressive power. This suggests a notion of completeness for full-text search languages and can be used as a basis for a study of their expressiveness. We show that existing full-text languages are incomplete and develop COMP, a complete full-text search language. We also identify practical subsets of COMP that are more powerful than existing languages, develop efficient query evaluation algorithms for these subsets, and study experimentally their performance.

# **1** Introduction

Full-text search is an important aspect of many information systems that deal with large document collections with unknown or ill-defined structure. The common full-text search method is to use simple keyword search queries, which are usually interpreted as a disjunction or conjunction of query keywords. Such queries are supported by traditional full-text search systems over "flat" text documents [3], over relational data [4, 23], and more recently over XML documents [15, 19, 37]. Many new and emerging applications, however, require full-text search capabilities that are more powerful than simple keyword search. For instance, legal information systems (e.g., LexisNexis®)<sup>1</sup> and large digital libraries (e.g., such as the Library of Congress (LoC))<sup>2</sup> allow users to specify a variety of full-text conditions such as the ordering between keywords and keywords distance. For example, a user can issue a query to find LoC documents that contain the keywords "assignment", "district", and "judge" in that order, where the keywords "district" and "judge" occur right next to each other (i.e., within a distance of 0 intervening words), and the keyword "judge" appears within 5 words of the keyword "assignment". In a recent panel at SIGMOD 2005,<sup>3</sup> a librarian at the LoC mentioned that support for such "structured" full-text queries is one of the most important requirements for effectively querying LoC documents.

Given structured full-text queries, one of the practical problems that arises is being able to model, optimize and efficiently evaluate such queries. This problem has been studied for simple structured full-text queries in the information retrieval community [7], and more recently, for more complex structured full-text queries using text region algebras (TRAs) [16]. TRAs explicitly model keyword positions and pre-defined regions such as sentences and paragraphs in a document, and develop efficient evaluation algorithms for set

<sup>&</sup>lt;sup>1</sup>http://www.lexisnexis.com/

<sup>&</sup>lt;sup>2</sup>http://thomas.loc.gov/

<sup>&</sup>lt;sup>3</sup>http://cimic.rutgers.edu/ sigmod05/

operations between regions such as region inclusion and region ordering. While TRAs are an excellent first step, they have a fundamental limitation: they are not expressive enough to write certain natural structured full-text queries that combine inclusion and ordering of multiple regions. Further, since TRAs are based on a different algebraic model than the relational model, it is difficult to tightly integrate structured full-text search with structured search (which is usually relational).

To address the above issues, we propose a new model for structured full-text search. Specifically, we develop a Full-Text Calculus (FTC) based on first-order logic and an equivalent Full-Text Algebra (FTA) based on the relational algebra as models for full-text search languages. At an abstract level, such languages require the ability to manipulate individual *tokens* (or words) and their *positions* in the input text and return the nodes (e.g., documents, tuples, or XML elements) that satisfy the full-text search condition. We thus define a formal model based on the positions of tokens in the input text. Based on this model, we define a notion of completeness and develop an associated full-text calculus (FTC) based on first-order logic and a full-text algebra (FTA) based on the relational algebra. We also show how the FTC and FTA can be extended to capture the notion of scores, such as scores computed using TF-IDF [3, 31]. The development of the FTA and the FTC is our first contribution (Section 2).

Our second distribution (Section 3) is the design of a scoring framework that can be used within our full-text search model. The scoring framework does not mandate a fixed scoring method but allows the use of large class of existing scoring methods. In Section 3, we describe the framework and show how it can be used with two of the most popular scoring methods: TF-IDF [31] and probabilistic scoring [20, 44]

Our third contribution (Section 4) is defining a notion of completeness, based on the FTC and FTA and showing that existing query languages, including those based on TRAS, are incomplete with respect to this definition. The key difference that results in more expressive power for the FTA when compared to TRAS, is that the FTA deals with *tuples of one or more positions*, while TRAS only only keep track of the start and end positions of a region during query evaluation, and lose information about individual keyword positions within regions. We thus propose COMP, a new complete full-text search language based on the FTC. COMP naturally generalizes existing Boolean full-text search languages and is able to express primitives such as order specifications between words, paragraph scoping and word distance.

Our fourth contribution (Sections 5 and 6) is the identification of practical subsets of COMP that are significantly more powerful than existing full-text search languages, but which can still be evaluated in a linear scan over inverted list data structures, which are commonly used in full-text search. We also experimentally evaluate our proposed algorithms using real and synthetic data sets.

# 2 Full-Text Model, Full-Text Calculus and Algebra

At its core, a full-text search specification has two components: (1) the *search context*, which specifies the set of *context nodes* (e.g., document corpus in an IR system, tuples in a relational database or elements in XML documents) over which the full-text search is to be performed and, (2) the *full-text condition*, which specifies the condition that should be evaluated on each context node. Only the context nodes that satisfy the full-text condition qualify as answers. As an illustration, consider the following example from the XQuery Full-Text Use Cases Document [40].

**Example 1 (Use Case 10.4)**: Given an XML document that contains book and article elements, find the book elements containing the "efficient" and the phrase "task completion" in that order with at most 10 intervening tokens.

In this example, the context nodes are book elements (and not articles), and the full-text search condition

Figure 1: Positions Example

is: contains the keyword "efficient" and the phrase "task completion" in that order with at most 10 intervening tokens. Note that the search condition includes multiple primitives: Boolean AND, phrase matching, order specifications, and distance predicates.

Thus, in order to specify a full-text search query, we need (1) a language to specify the context nodes and, (2) a language to specify the search condition (the full-text search language). For (1), we can use SQL in the case of relational data, XQuery in the case of XML documents, or simply the entire document collection in the case of traditional IR systems. Since SQL and XQuery have well-defined formal semantics, we focus on the full-text search language. We first present our model, before discussing the FTC, the FTA, and scoring issues.

## 2.1 Full-Text Model

We first introduce two aspects of our model: a model for context nodes, and our requirement for completeness.

#### 2.1.1 Modeling Context Nodes

Existing models for context nodes are insufficient for expressive full-text search. For instance, the XQuery data model for the book element in Figure 1 treats all the text under an element as a single text node (ignore the numbers in parentheses for now). This model is enough to identify sub-strings in the text and evaluate queries such as *find author nodes containing 'Elina'*. However, it is insufficient to answer queries such as *find books that contain the tokens 'usability' and 'testing' with 3 intervening tokens*. Most IR models solve part of this problem by tokenizing the input text, and representing each token separately. Thus, in our example, the text in the context node would be modeled as the "bag of words" {*book, id, 1000, author, Elina, Rose, ...*}. However, this model still cannot capture the distance between tokens (some IR languages, however, do support limited forms of distance predicates; see Section 4.3 for more details).

In this paper, we explicitly model the *position* of a token in a context node. We argue that this model, although simple, is powerful enough to capture the semantics of existing full-text search languages. Further, it serves as the formal basis for defining position-based predicates such as proximity distance and order

predicates. In Figure 1, we have used a simple numeric position (within parenthesis) for each token. Our proposed model, however, does not dictate any specific implementation of positions and is extensible with respect to the set of predicates. More expressive positions that capture the notions of lines, sentences and paragraphs can be used, and this will enable more sophisticated predicates on positions.

We now define our formal model.  $\mathcal{N}$  is the set of context nodes,  $\mathcal{P}$  is the set of positions, and  $\mathcal{T}$  is the set of tokens. The function  $Positions : \mathcal{N} \to 2^{\mathcal{P}}$  maps a context node to the set of positions in the context node. The function  $Token : \mathcal{P} \to \mathcal{T}$  maps each position to the token stored at that position. In the example in Figure 1, if the context node is denoted by n, then  $Positions(n) = \{1, 2, ..., 28\}$ , Token(1) = book, Token(2) = id, and so on.

#### 2.1.2 Requirement for Completeness

The full-text search language should be at least as expressive as first-order logic formulae specified over the positions of tokens in a context node.

The above requirement identifies tokens and their positions as the fundamental units in a full-text search language, and essentially describes a notion of completeness similar to that of relational completeness [13] based on first-order logic. We note that other notions of completeness can certainly be defined based on higher-order logics, but as we shall soon see, defining completeness in terms of first-order logic allows for both efficient evaluation and tight integration with the relational model. One other issue to note in the above requirement is that each context node is considered separately, i.e., a full-text search condition does not span multiple context nodes or documents. This is in keeping with the semantics of existing full-text languages, and while other extensions are certainly possible, we do not consider them here.

## 2.2 Full-Text Calculus

The full-text calculus defines the following predicates to model basic full-text primitives.

- SearchContext(node) is true iff  $node \in \mathcal{N}$  (recall that  $\mathcal{N}$  is the set of context nodes).
- hasPos(node, pos) is true iff pos ∈ Positions(node). This predicate explicitly captures the notion of positions in an XML node.
- *hasToken*(*pos*, *tok*) is true iff *tok* = *Token*(*pos*). This predicate captures the relationship between tokens and the positions in which they occur.

A full-text language may also wish to specify an additional set of position-based predicates, Preds, depending on user needs. The calculus is general enough to support arbitrary position-based predicates. Specifically, given a set VarPos of position variables, and a set Consts of constants, the calculus can support any predicate of the form:  $pred(p_1, ..., p_m, c_1, ..., c_r)$ , where  $p_1, ..., p_m \in VarPos$  and  $c_1, ..., c_r \in Consts$ . For example, we could define  $Preds = \{distance(pos_1, pos_2, dist), ordered(pos_1, pos_2), samepara(pos_1, pos_2), diffpos(pos_1, pos_2)\}$ . Here,  $distance(pos_1, pos_2, dist)$  returns true iff there are at most dist intervening tokens between  $pos_1$  and  $pos_2$ ;  $ordered(pos_1, pos_2)$  is true iff  $pos_1$  occurs before  $pos_2$ ;  $samepara(pos_1, pos_2)$  is true iff  $pos_1$  is in the same paragraph as  $pos_2$ ;  $diffpos(pos_1, pos_2)$  is true iff  $pos_1$  and  $pos_2$  are different positions.

#### 2.2.1 Full-Text Calculus Queries

A full-text calculus query is of the form:  $\{node | SearchContext(node) \land QueryExpr(node)\}$ . Intuitively, the query returns *nodes* that are in the search context, and that satisfy QueryExpr(node). QueryExpr(node), hereafter called the *query expression*, is a first-order logic expression that specifies the full-text search condition. *node* is the only free variable in the query expression. The structure of the query expression is recursively defined as follows.

- $hasPos(node, pos_i)$  is a query expression where *node* is the free variable and  $pos_i \in VarPos$ .
- $hasToken(pos_i, tok)$  is a query expression, where  $pos_i \in VarPos$  and  $tok \in Consts$ .
- $pred(pos_1, ..., pos_m, c_1, ..., c_r)$  is a query expression, where  $pred \in Preds$ ,  $pos_i \in VarPos$  and  $c_i \in Consts$ .
- If  $qe_1$  and  $qe_2$  are query expressions,  $\neg qe_1$ ,  $qe_1 \land qe_2$ , and  $qe_1 \lor qe_2$  are query expressions.
- If qe is a query expression, then  $\exists pos_i(hasPos(node, pos_i) \land qe)$ , and  $\forall pos_i(hasPos(node, pos_i) \Rightarrow qe)$  are query expressions, where  $pos_i \in VarPos$ .

A full-text calculus query has the conventional semantics of first-order logic. The form of the quantification in the last bullet guarantees that the query expression in the full-text calculus can be evaluated using only the positions and tokens in the context node, without having to look at other positions. This notion is similar to the notion of safety for the relational calculus.

We now provide some examples of full-text calculus queries. The following query returns the context nodes that contain the tokens 'test' and 'usability'.

 $\{node | SearchContext(node) \land \exists pos_1(hasPos(node, pos_1) \land hasToken(pos_1, 'test') \land \exists pos_2(hasPos(node, pos_2) \land hasToken(pos_2, 'usability')))\}$ 

In the subsequent examples, we only show the query expression since the rest of the query is the same. The following query returns the context nodes that contain the token 'test' and the token 'usability' with at most 5 intervening tokens.

```
\exists pos_1(hasPos(node, pos_1) \land hasToken(pos_1, 'test') \land \exists pos_2(hasPos(node, pos_2) \land hasToken(pos_2, 'usability') \land distance(pos_1, pos_2, 5)))
```

The following query returns the context nodes that contain two occurrences of the token 'test' and do not contain the token 'usability'.

 $\exists pos_1(hasPos(node, pos_1) \land hasToken(pos_1, 'test') \land \exists pos_2(hasPos(node, pos_2) \land hasToken(pos_2, 'test') \land diffpos(pos_1, pos_2) \land \forall pos_3(hasPos(node, pos_3) \Rightarrow \neg hasToken(pos_3, 'usability'))))$ 

## 2.3 Full-Text Algebra

We now define our full-text relations and algebra operators. The underlying data model for our algebra is a *full-text relation* of the form  $R[CNode, att_1, ..., att_m]$  where the domain of CNode is  $\mathcal{N}$  (context nodes), and the domain of  $att_i$  is  $\mathcal{P}$  (positions). R satisfies the following properties.

• R has always at least the attribute CNode. This captures the context node for full-text search. The remaining attributes in R capture the essence of full-text search, which is to manipulate positions.

• Each tuple t in a full-text relation should satisfy the condition that for all the positions *pos* in t, *pos* ∈ *Positions*(*t.CNode*). The intuition is that a full-text search query can only manipulate positions within a single context node.

A full-text algebra expression is based on the following full-text relations that characterize the search context nodes, their positions, and the tokens at these positions.

- SearchContext(CNode): This relation contains a tuple (*node*) for each  $node \in \mathcal{N}$ .
- HasPos(CNode, att<sub>1</sub>): This relation contains a tuple for each (*node*, *pos*) pair that satisfies: *node*  $\in N \land pos \in Positions(node)$ . Intuitively, this relation relates context nodes to their positions.
- R<sub>token</sub>(CNode, att<sub>1</sub>): This is a family of relations, one for each token ∈ T. R<sub>token</sub> contains a tuple for each (node,pos) pair that satisfies: node ∈ N ∧ pos ∈ Positions(node) ∧ token = Token(pos). Intuitively, R<sub>token</sub> contains positions that contain token, and is similar to an inverted list in IR.

We note that while each  $R_{token}$  relation is finite, there number of such relations will be infinite if T is infinite. However, this does not lead to a problem in defining the algebra because each algebra expression is finite, and can only refer to a finite set of such relations. Also, physically instantiating the potentially infinite set of  $R_{token}$  relations is not a problem because only a finite sub-set of these relations will be non-empty (because the search context is finite), so only this finite set of relations will have to be explicitly stored. This is in fact what happens in current implementations of inverted lists.

In addition, as in the calculus, we have a set of position-based predicates *Preds*.

# 2.3.1 Full-Text Algebra Operators and Queries

The full-text algebra operators are similar to the relational operators, but with two important differences. First, full-text algebra operators only operate on full-text relations (as defined above), and not on arbitrary relations, due to the nature of full-text search. Second, full-text algebra operators implicitly enforce that each operation only manipulates positions within a single node, and not across nodes. These two properties ensure that the full-text algebra is equivalent to the full-text calculus in characterizing full-text search. A full-text algebra expression is defined recursively as follows.

- SearchContext is an algebra expression that returns the tuples in the full-text relation SearchContext.
- HasPos is an algebra expression that returns the tuples in the full-text relation HasPos.
- $R_{token}$  is an algebra expression that returns the tuples in the  $R_{token}$  relation, where  $token \in T$ .
- If  $Expr_1$  is an algebra expression,  $\pi_{CNode,att_1,...,att_i}(Expr_1)$  is an algebra expression. If  $Expr_1$  evaluates to the full-text relation  $R_1$ , the full-text relation corresponding to the new expression is:  $\pi_{CNode,att_1,...,att_i}(R_1)$ , where  $\pi$  is the traditional relational projection operator. The attribute names of the result full-text relation are renamed to have consecutive  $att_i$ 's. Note that  $\pi$  always has to include CNode in the full-text algebra this enforces the property that full-text search is always scoped within a single context node.
- If Expr<sub>1</sub> and Expr<sub>2</sub> are algebra expressions, then (Expr<sub>1</sub> ⋈ Expr<sub>2</sub>) is an algebra expression, If Expr<sub>1</sub> and Expr<sub>2</sub> evaluate to R<sub>1</sub> and R<sub>2</sub> repectively, then the full-text relation corresponding to the new expression is: R<sub>1</sub> ⋈<sub>R1.CNode=R2.CNode</sub> R<sub>2</sub>, where ⋈<sub>R1.CNode=R2.CNode</sub> is the traditional relational

equi-join operation on the CNode attribute. The duplicate CNode attribute is projected out in the result full-text relation, and the position attributes are renamed to be consecutive  $att_i$ 's. Note again how the full-text algebra does not allow operations across nodes because the only predicate that is permitted in the join is equality between the attributes CNode of the two relations.

- If Expr<sub>1</sub> is an algebra expression, then σ<sub>pred(att1,...,attm,c1,...,cq</sub>)(Expr<sub>1</sub>) is an algebra expression, where pred ∈ Preds. If Expr<sub>1</sub> evaluates to R<sub>1</sub>, the full-text relation corresponding to the new expression is: σ<sub>pred(att1,...,atm,c1,...,cq</sub>)(R<sub>1</sub>), where σ is the traditional relational selection operator.
- If *Expr*<sub>1</sub> and *Expr*<sub>2</sub> are algebra expression, then (*Expr*<sub>1</sub> − *Expr*<sub>2</sub>), *Expr*<sub>1</sub> ∪ *Expr*<sub>2</sub>, and *Expr*<sub>1</sub> ∩ *Expr*<sub>2</sub> are algebra expressions. These −, ∪ and ∩ operators have the same semantics as in traditional relational algebra.

A full-text algebra query is a full-text algebra expression that produces a full-text relation with a single attribute (this attribute has to be CNode by definition). The set of nodes in the result full-text relation defines the result of a full-text algebra query.

We now provide some examples of full-text algebra queries that correspond to the calculus example in Section 2.2.1. The following query returns the context nodes that contain the token 'test' and 'usability':  $\pi_{CNode}(R_{test} \bowtie R_{usability})$ 

The following query returns the context nodes that contain the token 'test' and the token 'usability' within a distance of 5:  $\pi_{\text{CNode}}(\sigma_{distance(p_1, p_2, 5)}(\mathbb{R}_{\text{test}} \bowtie \mathbb{R}_{\text{usability}}))$ 

The following query returns the context nodes that contain two occurrences of the token 'test' and do not contain the token 'usability':  $\pi_{\text{CNode}}((\sigma_{diffpos(att_1, att_2)}(\mathbf{R}_{\text{test}} \bowtie \mathbf{R}_{\text{test}})) \bowtie (\text{SearchContext} - \pi_{\text{CNode}}(\mathbf{R}_{\text{usability}})))$ 

# 2.4 Equivalence of Calculus and Algebra and Its Applications

**Theorem 1** Given a set of position-based predicates Preds, the full-text calculus and the full-text algebra are equivalent in expressive power.

The proof is in Appendix A, and is similar to the equivalence proof for the relational calculus and algebra.

The equivalence of the full-text calculus and algebra suggests a notion of completeness for full-text search languages. This provides a formal basis for comparing the expressive power of different query languages, as we shall do in the next section. To the best of our knowledge, this is the first attempt to formalize the expressive power of full-text search languages, either for flat documents or for XML documents. Developing a full-text algebra in terms of relations also provides a foundation for tightly integrating, optimizing and evaluating structured (relational or XML) queries with full-text search.

The full-text algebra also enables us to rank query results by leveraging existing work on the probabilistic relational model developed in the context of IR [20, 44]. Specifically, the probabilistic relational model includes a probability attribute for each tuple that specifies its relevance to the result relation. A tuple with a high probability is very relevant to the result relation, while a tuple with low probability is not. In addition, the model defines how these probabilities are propagated through traditional relational operators. In our context, we simply need to add a new probability attribute to our full-text relations. We can then rely on these techniques to propagate this attribute through the algebra operators, and produce ranked results.

# **3** Scoring

Scoring (or ranking) is an important aspect of full-text search. However, there is no standard agreed-upon method for scoring full-text search results. In fact, developing and evaluating different scoring methods is still an active area of research [14, 19, 22, 21, 29, 37, 20, 44]. Thus, rather than hard-code a specific scoring method into our framework, we describe a general scoring framework based on the FTC and the FTA, and show how some of the existing scoring methods can be incorporated into this framework. Specifically, we now show how TF-IDF [31] and PRA [20, 44] scoring methods can be incorporated. We only describe how scoring can be done in the context of the FTA; the extension to the FTC is similar.

# 3.1 TF-IDF Based Scoring

TF-IDF is one of the most common IR scoring methods [31].

Our scoring framework is based on two extensions to our model: (1) per-tuple scoring information and (2) scoring transformations. Per-tuple scoring information associates a score with each tuple in a full-text relation, similar to [20]. However, unlike [20], the scoring information need not be only a real number (or probability); it can be any arbitrary type that can be extended for the needs of the scoring method. Scoring transformations extend the semantics of FTA operators to transform the scores of the input full-text relations. For example, a selection operator can scale the scores based in the selection predicate (such as distance) and so on.

We now show how TF-IDF scoring can be captured using our scoring framework. We use the following widely-accepted TF and IDF formulae for a node n and a token t:  $tf(n,t) = occurs(n,t)/unique\_tokens(n)$  and  $idf(t) = ln(1+db\_size/df(t))$ , where occurs(n,t) is the number of occurrences of t in n,  $unique\_tokens(n)$  is the number of unique tokens in n,  $db\_size$  is the number of nodes in the database, and df(t) is the number of nodes containing the token t. The TD-IDF scores are aggregated using the cosine similarity:  $score(n) = \sum_{t \in q} w(t) * tf(n,t) * idf(t)/(||n||_2 * ||q||_2)$ , where q denotes the bag of search tokens in the query, w(t) denotes the weight of the search token t and  $|| \cdot ||_2$  is the  $L_2$  measure.

To model TF-IDF, we associate a numeric score with each tuple. Intuitively, the score contains the TF-IDF measure for all the positions in the tuple. Initially, the  $R_t$  relations contain the static scores: the idf(t) for the token t at that position divided by the product of the normalization factors  $unique\_tokens * ||n||_2$ . This is the  $L_2$  normalized TF-IDF measure for each position containing the token t. Thus, if we sum all the scores in  $R_t$ , we get exactly the  $L_2$ -normalized TF-IDF measure of t with regards to n. It is also important to note that all of the scoring information in  $R_t$  can be precomputed.

To capture TF-IDF score of search tokens, the above tuple score can be scaled by  $weight(t)/(unique\_search\_tokens * ||q||_2)$ , where  $unique\_search\_tokens$  is the number of unique search tokens in the query q. This scale factor is query-dependent and cannot be precomputed. Thus, we can consider that the persistent index structures contain the  $idf(t)/(unique\_tokens * ||n||_2)$  score. When the  $R_t$  relation is processed, the precomputed score is multiplied by  $idf(t)/unique\_search\_tokens * ||q||_2$  to obtain the final score for a tuple t:

$$t.score = idf(t)^2/(unique\_tokens * unique\_search\_tokens * ||n||_2 * ||q||_2)$$

We now describe the scoring transformations for each FTA operator.

• Given two expressions  $Expr_1$  and  $Expr_2$  that evaluate to the full-text relations  $R_1$  and  $R_2$ , a tuple  $t_1$  in  $R_1$ , a tuple  $t_2$  in  $R_2$  and  $t_3$  in  $(Expr_1 \bowtie Expr_2)$  where  $t_3$  is the result of joining  $t_1$  and  $t_2$ , i.e.,

 $t_1.CNode = t_2.CNode$ , the score formula associated with join is:

$$t_3.score = t_1.score/|R_2| + t_2/|R_1|$$

Above,  $|\cdot|$  denotes the cardinality of the relation. We need to scale down the  $t_1$ .score and  $t_2$ .score because their relevance decreases due to the increased number of tuples (solutions) in the resulting relation. Informally, one can think of this as "the first law of thermodynamics" for conservation of energy: the join conserves the total score (energy) of the input relations because it neither adds nor removes solutions (tuples).

• Given an expression  $\pi_{\text{CNode,att}_1,\dots,\text{att}_i,\text{score}}(Expr_1)$  where  $Expr_1$  evaluates to  $R_1$  and all tuples  $t_1 \dots t_n$  in  $R_1$  that project out onto the same output tuple  $t_3$  (i.e., they share thesame values for the projected attributes), the score formula associated with projection is:

$$t_3.score = \sum_{i=1,..,n} t_i.score$$

Projection also obeys the above score-conservation: the new relation should have the same total score as the original one.

• Given  $\sigma_{pred(att_1,...,att_n,c_1,...,c_m)}(Expr_1)$  where  $Expr_1$  is an algebra expression whose corresponding full-text relation is  $R_1$ . Let  $R_2$  is the resulting relation. If  $t_2$  is a tuple in  $R_2$  such that  $t_1 = t_2$ , then:

$$t_2.score = t_1.score$$

- Given an expression  $\neg Expr_1$  where  $Expr_1$  evaluates to  $R_1$  and t is a tuple in  $R_1$ , the score formula associated with the negation is: t.score = 1 t.score (tie negation to difference in the definition of the algebra).
- Given  $(Expr_1 \cup Expr_2)$  where  $Expr_1$  and  $Expr_2$  are algebra expressions whose corresponding fulltext relations are  $R_1$  and  $R_2$  and  $t_1$  is a tuple in  $R_1$  and  $t_2$  is a tuple in  $R_2$  and  $t_3$  is the result of the union of  $t_1$  and  $t_2$ , the score formula associated with the union is:

$$t_3.score = t_1.score + t_2.score$$

We assume that if  $t_i.score = 0$  if  $\nexists t_i \in R_i$   $t_i = t_3$  for i = 1, 2; i.e., missing tuples are assumed to have score 0.

• Given  $(Expr_1 - Expr_2)$  where  $Expr_1$  and  $Expr_2$  are algebra expressions whose corresponding fulltext relations are  $R_1$  and  $R_2$ . Let  $R_3$  is the resulting relation. If  $t_3$  is a tuple in  $R_3$  such that  $t_1 = t_3$ , then:

$$t_3.score = t_1.score$$

• Similarly, given  $(Expr_1 \cap Expr_2)$  where  $Expr_1$  and  $Expr_2$  are algebra expressions whose corresponding full-text relations are  $R_1(CNode, att_1, ..., att_n)$  and  $R_2(CNode, att_1, ..., att_n)$ . Let  $R_3$  is the resulting relation. Let  $t_1$  is a tuple in  $R_1$  and  $t_2$  is a tuple in  $R_2$  such that  $t_1.CNode = t_2.CNode, t_1.att_1 = t_2.att_1, ..., t_1.att_n = t_2.att_n$ , and  $t_3 \in R_3$  be the resulting tuple, then:

$$t_3.score = Min(t_1.score, t_2.score)$$

The following theorem holds.

**Theorem 2** The TF-IDF propagation of scores preserves the traditional semantics of TF-IDF for conjunctive and disjunctive queries.

*Proof sketch.* We consider restricted FTC expressions of the form  $\{node \mid hasPos(node) \land QueryExpr(node)\}$  where QueryExpr(node) can be one of the following

- $hasPos(node, p) \land hasToken(p, t)$  for some  $p \in \mathcal{P}, t \in \mathcal{T}$
- (QueryExpr1(node))∧(QueryExpr2(node)) for some restricted FTC expressions QueryExpr1(node) and QueryExpr1(node)
- (QueryExpr1(node))∨(QueryExpr2(node)) for some restricted FTC expressions QueryExpr1(node) and QueryExpr1(node)

We assume that all search tokens are distinct. This can be achieved by considering the search token position in the query to be part of the search token. Notice that this does not influence the TF-IDF score of query results. Let two search tokens  $t_1$  and  $t_2$  have the same TF measure tf and IDF measure idf. Let the weight of the first one be  $w_1$  and the weight of the second one be  $w_2$ . Then their combined TF-IDF score is  $(w_1 * tf * idf + w_2 * tf * idf)/(||n||_2 * ||q||_2) = (w_1 + w_2) * tf * udf/(||n||_2 * ||q||_2)$ , i.e. it is the same as a token with weight  $w_1 + w_2$ .

We use structural induction on the restricted FTC expression E. We will prove the following invariant. Let  $E_1$  is a subexpression of E. Let  $AExpr_1$  be its corresponding FTA expression. Then, for every attribute  $att_i$  in the resulting relation  $R_1$  of  $AExpr_1$  and its corresponding search token  $q_i$ , the following holds  $\forall u \in \pi_{CNode,att_i}(AExpr_1)$  u.score =  $score(u.CNode,q_i)$ . Here,  $score(n,q_i) = w(q_i) * tf(n,q_i) * idf(q_i)/(||n||_2 * ||q||_2)$  is the score of the search context node  $n \in \mathbb{N}$  with respect to the token  $q_i$ .

Let E = hasPos(node, p) ∧ hasToken(p,t) for some p ∈ P, t ∈ T, i.e. we are searching for the token t. The corresponding FTA expression is π<sub>CNode</sub>(R<sub>t</sub>). The score of every n ∈ N is

$$score(n) = \sum_{u \in \mathbb{R}_{t}} u.score = \sum_{u \in \mathbb{R}_{t}} \frac{idf(t)^{2}}{unique\_tokens * unique\_search\_tokens * ||n||_{2} * ||q||_{2}}$$
(1)  
$$= \frac{occurs * idf(t) * idf(t)}{unique\_tokens * unique\_search\_tokens * ||n||_{2} * ||q||_{2}}$$
(2)  
$$= \frac{w(t) * tf(n, t) * idf(t)}{||n||_{2} * ||q||_{2}}$$
(3)

This is exactly the TF-IDF score with respect to the search token t.

• Let  $E = (QueryExpr_1(node)) \land (QueryExpr_2(node))$ . Let  $QueryExpr_1(node)$  and  $QueryExpr_2(node)$ have corresponding FTA expressions  $AExpr_1$  and  $AExpr_2$  respectively. Let  $R_1$  and  $R_2$  be the results of the evaluation of  $AExpr_1$  and  $AExpr_2$ . Remember that the search tokens (i.e. postition attributes in the resulting full-text relations) are distinct. As in the proof of Theorem 1, the FTC expression Eevaluates to the relation  $R(CNode, att_1, ..., att_n)$  that is the result of  $AExpr_1 \bowtie AExpr_2$ .

Let  $att_i$  is a position attribute of R. Without loss of generality,  $att_i$  also belongs to the relation  $R_1$ . Using the induction hypothesis, we get that  $\forall u \in \pi_{CNode,att_i}(AExpr_1) \ u.score = score(u.CNode, q_i)$ . We have that  $\pi_{CNode,att_i}(AExpr_1 \bowtie AExpr_2) = \pi_{CNode,att_i}(AExpr_1)$  because  $AExpr_1$  and  $AExpr_2$  evaluate to relations that have no position attributes in common. Furthermore, for every tuple  $u \in R_1$ , there exist exactly  $|R_2|$  tuples  $v_1, ..., v_{|R_2|}$ , each with score  $u.score/|R_2|$ , such that  $u.CNode = v_j.CNode \land u.att_i = v_j.att_i$  for  $j = 1, ..., |R_2|$ . Consequently,  $\sum_{j=1}^{|R_2|} v_j.score = u.score = score(u.CNode, q_i)$ .

Let  $v \in \pi_{CNode,att_i}(AExpr_1 \bowtie AExpr_2) = \pi_{CNode,att_i}(AExpr_1)$ . Thus, there exist tuples  $v_1, ..., v_{|R_2|}$ such that  $v.CNode = v_j.CNode \land v.att_i = v_j.att_i$  for  $j = 1, ..., |R_2|$ . Therefore,  $v.score = \sum_{j=1}^{|R_2|} v_j.score = score(u.CNode, q_i)$ .

• The case  $E = (QueryExpr_1(node)) \lor (QueryExpr_2(node))$  is similar to the previous one.

QED

Further, this scoring method is more powerful than traditional TF-IDF because it can be generalized to arbitrarily complex queries (not just simple conjunctive and disjunctive queries) by defining appropriate scoring transformations for the other operators. For instance, we can define a scoring transformation for distance selection predicates thereby extending the scope of TF-IDF scoring.

#### 3.2 Probability Based Scoring

One of the popular scoring methods employed by the IR community is using probability-based measures to indicate the relevance of a context node to a full-text search condition. The formal underpinnings for this work is specified by the probabilistic relational model [20, 44]. Specifically, this model includes a probability attribute for each tuple that specifies its score (relevance) to the result relation. A tuple with a high probability score is very relevant to the result relation, while a tuple with low probability score is not. In addition, the model defines how these probabilities are propagated through traditional relational operators.

It is easy to incorporate the above probability-based scoring in the FTA; we simply need to add a new probability attribute to the full-text relations. This new attribute will represent the probability (score) of each tuple in the full-text relation. Since all FTA operations are specified in terms of relational algebra operations, we can directly use the techniques in the probabilistic relational model to propagate the scores for arbitrarily complex FTA expressions.

The probabilistic relational algebra is the most prominent scoring method in full-text search [20]. This algebra operates on tuples with a score attribute. The score of a tuple represents the probability associated with that tuple. A score formula is associated with each operator with transforms its input tuples scores into output tuples scores. We adapt the relational probabilistic model to our algebra. Every full-text relation  $R_{token}$ , where  $token \in T$ , is augmented with a *score* attribute. Conceptually, the score of a tuple in  $R_{token}$  represents the probability that that tuple contains token. Hence, the value of *score* should be a float between 0 and 1. This value can be computed using a variety of techniques, including TF and IDF [35]. For example, if TF-IDF is used, then the score of each tuple could be defined as IDF/NF, where NF is the normalizing

factor used in computing the TF-IDF score (using the formula TF\*IDF/NF). We associate a score formula with each operator in our algebra. Each formula guarantees that output tuples will have a score value between 0 and 1. In the following, we assume that every full-text relation  $R_i$  has a *score* attribute.

• Given an expression  $\pi_{\text{CNode}, \text{att}_1, \dots, \text{att}_i, \text{score}}(Expr_1)$  where  $Expr_1$  evaluates to  $R_1$  and all tuples  $t_1 \dots t_n$  in  $R_1$  that project out onto the same output tuple  $t_3$  (i.e., they share thesame values for the projected attributes), the score formula associated with projection is:

 $t_3.score = 1 - (1 - t_1.score) \times (1 - t_2.score) \times \ldots \times (1 - t_m.score)$ 

This formula aggregates the scores of input tuples whose value is between 0 and 1 into a single score whose value is between 0 and 1.

• Given two expressions  $Expr_1$  and  $Expr_2$  that evaluate to the full-text relations  $R_1$  and  $R_2$ , a tuple  $t_1$  in  $R_1$ , a tuple  $t_2$  in  $R_2$  and  $t_3$  in  $(Expr_1 \bowtie Expr_2)$  where  $t_3$  is the result of joining  $t_1$  and  $t_2$ , i.e.,  $t_1.CNode = t_2.CNode$ , the score formula associated with join is:

 $t_3.score = t_1.score \times t_2.score$  Note that the join preserves the fact that the score of tuples has to be a value between 0 and 1.

Given an expression σ<sub>pred(att1,...,attm,c1,...,cq</sub>)(Expr1) where Expr1 evaluates to R1, the score formula associated with a predicate depends on the predicate pred. Therefore, given a tuple t in R1, its score is defined as follows:

 $t.score = t.score \times f$  where f is a function associated with the predicate and evaluates to a value between 0 and 1. For example, the function associated with the predicate  $distance(p_1, p_2, dist)$  is:  $f = 1 - |t.p_1 - t.p_2|/dist$ .

- Given an expression  $\neg Expr_1$  where  $Expr_1$  evaluates to  $R_1$  and t is a tuple in  $R_1$ , the score formula associated with the negation is: t.score = 1 t.score (tie negation to difference in the definition of the algebra).
- Given  $(Expr_1 \cup Expr_2)$  where  $Expr_1$  and  $Expr_2$  are algebra expressions whose corresponding fulltext relations are  $R_1$  and  $R_2$  and  $t_1$  is a tuple in  $R_1$  and  $t_2$  is a tuple in  $R_2$  and  $t_3$  is the result of the union of t1 and  $t_2$ , the score formula associated with the union is:  $t_3.score = 1 - (1 - t_1.score) \times (1 - t_2.score)$
- Given two expressions  $Expr_1$  and  $Expr_2$  that evaluate to the full-text relations  $R_1$  and  $R_2$ , a tuple  $t_1$  in  $R_1$ , a tuple  $t_2$  in  $R_2$  and  $t_3$  in  $(Expr_1 \cap Expr_2)$  where  $t_3$  is the result of joining  $t_1$  and  $t_2$ , i.e.,  $t_1.CNode = t_2.CNode$ , the score formula associated with join is:  $t_3.score = t_1.score \times t_2.score$  Intuitively, the intersection can be interpreted as a join on all attributes.
- The score for the case  $Expr_1 Expr_2$  can be derived using  $Expr_1 Expr_2 = Expr_1 \cap \neg Expr_2$ .

# 4 Completeness of Full-text Search Languages

In this section, we show the incompleteness of existing full-text languages with respect to the algebra and calculus. We then define a complete full-text language based on the full-text calculus that naturally generalizes existing languages.

# 4.1 Text Region Algebras

We now show that Text region algebras (TRAs) [5, 16, 26, 30, 34, 42] are incomplete. TRAs operate on text regions: sequences of consecutive words in a document. Text regions are often used to represent the structural parts of a document (e.g., a chapter). It is identified by the positions of the first and the last words in the region. Common operators are the set-theoretic operators, inclusion between regions and ordering of regions [42] as defined below:

- A region s is represented as the ordered pair (s.l, s.r), where s.l is the left end-point of the region, and s.r is its right end-point.
- A query operator has the form {s ∈ S | ∃d ∈ D Pred(s, d)}, where S and D are sets of regions and Pred is a Boolean expression with the logical operators ∨ and ∧ and containing clauses of the form (x ⊙ y), where ⊙ ∈ {=, <, >, ≤, ≥}, x ∈ {s.l, s.r, s.l + const, s.l const, s.r + const, s.r const}, y ∈ {d.l, d.r}, and const is a constant.

Next, we prove a theorem showing that TRAs are incomplete with respect to the FTC.

**Theorem 3** There exists a query that can be expressed in FTC with  $Preds = \{ordered(p_1, p_2), samepara(p_1, p_2)\}$  that cannot be expressed in TRA.

*Proof Sketch:*. The following FTC query cannot be expressed using TRA:

 $\exists pos_1, pos_2(hasPos(node, pos_1) \land hasToken(pos_1, t_1) \land hasPos(node, pos_2) \land$ 

 $hasToken(pos_2, t_2) \land ordered(pos_1, pos_2) \land samepara(pos_1, pos_2))$  (find context nodes that contain the tokens  $t_1$  and  $t_2$  in that order within the same paragraph). The proof is very similar to the proof by Consens and Milo [16], who have shown that TRAs cannot represent simultaneously inclusion and ordering constraints. In particular, they prove that the query: find documents with regions  $s \in S$  that contain two other regions  $t \in T$  and  $u \in U$  such that t comes before u, cannot be represented using TRA. When we consider S to be the regions with the same start and end positions which correspond to the occurrences of the keyword  $k_1$ , and similarly for T for keyword  $k_2$ , and set U to be regions representing paragraphs, the theorem follows.  $\Box$ .

## 4.2 Incompleteness of Boolean Full-Text Search Languages

Boolean full-text search languages are commonly used in IR, and have also been proposed for XML full-text search [19, 37]. A typical syntax for such languages, which we shall call BOOL, is given below. The simplest query is a search token, which can either be a string literal (such as 'test') or the keyword ANY, which matches any token in a node. In addition, the query can be composed with Boolean operators.

Query := Token | NOT Query | Query AND Query | Query OR Query

Token := StringLiteral | ANY

We can recursively define the semantics of BOOL in terms of our calculus. If the query is a StringLiteral 'token', it is equivalent to the calculus query expression  $\exists p(hasPos(n,p) \land hasToken(p,'token'))$ . If the query is ANY, it is equivalent to the expression  $\exists p(hasPos(n,p))$ . If the query is of the form NOT Query, it is equivalent to  $\neg Expr$ , where Expr is the calculus expression for Query. If the query is of the form Query1 AND Query2, it is equivalent to  $Expr1 \land Expr2$ , where Expr1 and Expr2 are calculus expressions for Query1 and Query2 respectively. OR is defined similarly. As an example, the query 'test' AND NOT 'usability' is equivalent to the calculus query expression:  $\exists p_1(hasPos(n,p_1) \land hasToken(p_1,'test')) \land \neg (\exists p_2hasPos(n,p_2) \land hasToken(p_2,'usability'))$ .

Obviously, BOOL cannot express position-based predicates. However, we now show that even if we disallow such predicates in the calculus (i.e.,  $Preds = \phi$ ), BOOL is still incomplete if T is infinite.

# **Theorem 4** If T is infinite, there exists a full-text query that can be expressed in the full-text calculus with $Preds = \phi$ , but which cannot be expressed by BOOL.

Proof Sketch: We shall show that no query in BOOL can express the following calculus query:  $\exists p(hasPos(n,p) \land \neg hasToken(p,t_1))$  (i.e., find context nodes that contain at least one token that is not  $t_1$ ), where  $t_1 \in \mathcal{T}$ . The proof is by contradiction. Assume that there exists a query  $\mathcal{Q}$  in BOOL that can express the calculus query. Let  $\mathcal{T}_{\mathcal{Q}}$  be the set of tokens that appear in  $\mathcal{Q}$ . We construct two context nodes  $CN_1$  and  $CN_2$ .  $CN_1$  contains only the token  $t_1$ .  $CN_2$  contains the token  $t_1$  and one other token  $t_2 \in \mathcal{T} - (\mathcal{T}_{\mathcal{Q}} \cup \{t_1\})$  (such a token  $t_2$  always exists because  $\mathcal{T}$  is infinite and  $\mathcal{Q}$  is finite). By the construction, we can see that  $CN_1$  does not satisfy the calculus query, while  $CN_2$  does. We will now show that  $\mathcal{Q}$  either returns both  $CN_1$  or  $CN_2$  or neither of them; since this contradicts our assumption, this will prove the theorem.

Let  $C_Q$  be the calculus expression equivalent to Q. We show by induction on the structure of  $C_Q$  that every sub-expression of  $C_Q$  (and hence  $C_Q$ ) returns the same Boolean value for  $CN_1$  and  $CN_2$ . If the sub-expression is of the form  $\exists p(hasPos(n,p) \land hasToken(p,token))$ , it returns true for both  $CN_1$  and  $CN_2$  if  $token = t_1$ , and false if  $token \neq t_1$  (by construction of  $CN_1$  and  $CN_2$  - recall that token appears in Q). If the sub-expression is of the form  $\exists p(hasPos(n,p))$ , it returns true for both  $CN_1$  and  $CN_2$ . If the sub-expression is of the form  $\neg Expr$ , then it returns the same Boolean value for both  $CN_1$  and  $CN_2$ because Expr returns the same Boolean value (by induction). A similar argument can also be made for the  $\land$  and  $\lor$  Boolean operators.  $\Box$ 

If we limit  $\mathcal{T}$  to be finite, however, we can prove that BOOL is complete with  $Preds = \phi$ .

**Theorem 5** If T is finite, every query that can be expressed in the full-text calculus with  $Preds = \phi$  can be expressed in BOOL.

The proof is presented in Appendix A. The main intuition is that, if  $\mathcal{T}$  is finite, we can express queries such as:  $\exists p(hasPos(n,p) \land \neg hasToken(p,t_1))$  in BOOL by explicitly listing all the tokens that are not  $t_1$ . Although BOOL is complete under this assumption, it is not always practical because even for simple queries such as the one above, we need to explicitly list all possible tokens other than  $t_1$  in the query.

#### 4.3 Incompleteness of Existing Predicate-Based Full-Text Search Languages

We now consider full-text languages that have position-based predicates in addition to Boolean operators [3, 7]. A typical syntax for such a language, which we shall call DIST, is given below.

- Query := Token | NOT Query | Query AND Query | Query OR Query | dist(Token,Token,Integer)
- Token := StringLiteral | ANY

The semantics of DIST is the same as BOOL, except for the addition of dist (Token, Token, Integer). This construct is the equivalent of the *distance* predicate introduced in the calculus (Section 2.2), and specifies that the number of intervening tokens should be less than the specified integer. More formally, the semantics of dist( $t_1, t_2, d$ ) for some tokens  $t_1$  and  $t_2$  and some integer d is given by the calculus expression:  $\exists p_1(hasPos(n, p_1) \land hasToken(p_1, t_1) \land \exists p_2(hasPos(n, p_2) \land hasToken(p_2, t_2) \land distance(p_1, p_2, d)))$ . If  $t_1$  or  $t_2$  is ANY instead of a string literal, then the corresponding hasToken predicate is omitted in the semantics. We now show that DIST is incomplete with respect to the calculus so long as T is not trivially small. We can also prove similar incompleteness results for other position-based predicates. **Theorem 6** If  $|\mathcal{T}| \ge 2$ , there exists a full-text query that can be expressed in the full-text calculus with  $Preds = \{distance(p_1, p_2, d)\}$ , but which cannot be expressed by DIST.

*Proof Sketch:* We shall show that no query in DIST can express the following calculus query:

 $\exists p_1(hasPos(n, p_1) \land \exists p_2(hasPos(n, p_2) \land hasToken(p_1, t_1) \land hasToken(p_2, t_2) \land \neg distance(p_1, p_2, 0))),$ where  $t_1 \in \mathcal{T}, t_2 \in \mathcal{T}$  and  $t_1 \neq t_2$  (i.e., find context nodes where the tokens  $t_1$  and  $t_2$  do not appear next to each other at least once). The proof is by contradiction. Assume that there exists a query  $\mathcal{Q}$  in DIST that can express the calculus query. We now construct two context nodes  $CN_1$  and  $CN_2$  as follows.  $CN_1$ contains the tokens  $t_1$  followed by  $t_2$  followed by  $t_1$ .  $CN_2$  contains the tokens  $t_1$  followed by  $t_2$  followed by  $t_1$  followed by  $t_2$ . By the construction, we can see that  $CN_1$  does not satisfy the calculus query, while  $CN_2$  does. Using induction on the structure of  $\mathcal{Q}$  similar to the proof of Theorem 4, we can show that  $\mathcal{Q}$ either returns both  $CN_1$  or  $CN_2$  or neither of them. This is a contradiction.  $\Box$ 

# 4.4 A Complete Full-Text Query Language

We now present a new language COMP based on the full-text calculus that is complete even in the presence of arbitrary position-based predicates. COMP shares the same syntax as BOOL for simple Boolean queries, but naturally generalizes BOOL with position variables to achieve completeness. Thus, simple queries retain the same conventional syntax, while new constructs are only required for more complex queries.

Query := Token | NOT Query | Query AND Query | Query OR Query | SOME Var Query | EVERY Var Query | Preds Token := StringLiteral | ANY | Var HAS StringLiteral | Var HAS ANY

Preds := distance(Var,Var,Integer) | diffpos(Var,Var) | ...

The main additions to BOOL are the HAS construct in Token, and the SOME, EVERY and Preds constructs in Query (the semantics of the other constructs remain unchanged from BOOL). The HAS construct allows us to explicitly bind position variables (Var) to positions where tokens occur. The semantics for ' $var_1$  HAS tok' in terms of the calculus, where tok is a StringLiteral is:  $hasToken(var_1, tok)$ . The semantics for ' $var_1$  HAS ANY' is:  $hasPos(n, var_1)$ . While the HAS construct allows us to explicitly bind position variables to token positions, the SOME and EVERY constructs allows us to quantify over these positions. The semantics of 'SOME  $var_1$  Query' is  $\exists var_1(hasPos(n, var_1) \land Expr)$ , where Expr is the calculus expression semantics for Query. The semantics of 'EVERY  $var_1$  Query' is  $\forall var_1(hasPos(n, var_1) \land Expr)$ , where Expr is the calculus expression semantics for Query. Finally, the Preds construct allows for the definition of arbitrary position-based predicates. The semantics of a predicate 'pred( $var_1, ..., var_p, c_1, ..., c_q$ )', is simply:  $pred(var_1, ..., var_p, c_1, ..., c_q)$ .

As an illustration of the power of COMP, the following two queries express the calculus queries used to prove the incompleteness of BOOL and DIST in Theorems 4 and 6, respectively.

Some  $p_1$  (not  $p_1$  has  $t_1$ )

SOME  $p_1$  SOME  $p_2$  ( $p_1$  HAS  $t_1$  AND  $p_2$  HAS  $t_2$  AND NOT distance( $p_1, p_2, 0$ )) We can prove that COMP is complete (the proof is in the appendix).

**Theorem 7** Every query that can be expressed in the full-text calculus using predicates Preds can be expressed by COMP using Preds.

# 5 Query Complexity and Evaluation Algorithms

While one important aspect of a full-text language is expressibility (discussed in the previous section), another important aspect is query complexity, i.e., the efficiency of evaluating a query in a full-text language.

In this section, we study the query complexity of different full-text languages and develop efficient query evaluation algorithms. Due to space constraints, we will only sketch the algorithms to evaluate NPRED queries.

Like other formal languages, full-text languages have a tradeoff between expressibility and query complexity: the more expressive the language, the greater its query complexity. We formalize this notion by developing a complexity hierarchy of full-text languages based on the inverted list [31] model for query evaluation commonly used in the IR community (see Section 5.1.2). At the top of our complexity hierarchy is COMP, which is the most expressive but which also has the greatest query complexity. At the bottom of the hierarchy is BOOL, which is the least expressive but also has the lowest query complexity. We also identify two new classes of languages between these two extremes: PPRED, which stands for a subset of COMP restricted to "Positive" PREDicates, and NPRED, which stands for a subset of COMP restricted to "Negative" PREDicates (we shall formally define positive and negative predicates in Sections 5.5 and 5.6). PPRED includes most common full-text predicates, such as distance and samepara, but is more powerful than existing full-text languages such as DIST. NPRED is a superset of PPRED and includes the negations of most common full-text predicates.

An interesting result of our study is that the query evaluation complexity of PPRED is linear in the size of the query token inverted lists, and quadratic in the size of the query. Specifically, in Section 5.5, we present an algorithm whereby PPRED queries can be evaluated in a single scan over the query term inverted lists. This illustrates a practical application of our formalism: developing full-text languages such as PPRED that are more powerful than existing full-text predicate languages (such as DIST), but which can still be evaluated efficiently in a single scan over inverted lists. Similarly, we also show in Section 5.6, that the query evaluation complexity of NPRED is linear in the size of the query inverted lists but, in some case, exponential in the size of the query – this additional complexity is the price paid for negation.


We note that our focus in this section is on establishing query complexity *upper bounds* for the various full-text languages by developing concrete, efficient, and practical query evaluation algorithms (especially for PPRED and NPRED). Exploring query complexity lower bounds is beyond the scope of this paper, and is part of future work. We now start by describing our complexity model.

### 5.1 Complexity Model

Our study of the complexity of full-text search languages is similar in spirit to the vast body of work on the complexity of database query languages (e.g., [8, 9, 24, 41]). However, there are two main reasons why the complexity results for database query languages do not directly apply to our setting.

First, our focus is specifically on full-text search using the inverted list model for data organization (which is the commonly used model in the IR community). Thus, our complexity parameters are expressed in terms of this model, and we establish upper bounds by developing concrete query evaluation algorithms based on this model. In contrast, most database query languages work with arbitrary relations (not just full-text relations and inverted lists); while this leads to more general results, these results do not isolate the complexity of full-text primitives in the context of the inverted list model.

Second, most database query language complexity studies treat *expression complexity* (i.e., the complexity of evaluating a query as a function of the size of the query, assuming the database is the same) [9, 41] and *data complexity* [24, 41] (i.e., the complexity of evaluating a query as a function of the size of the data, assuming that the query is the same) separately. In contrast, we are interested in *combined complexity* (defined, but not explored in [41]), whereby we want to determine the complexity of evaluating a query as a function of *both* the query size and the data size in order to study their *relative impact* on query performance.



cn	PosList	cn	PosList	
1 51	3 12 39 56 59	1 75	25 29 42 81	2
89	96 102 108			

Figure 2: Inverted Lists Examples

# 5.1.1 Query Model

We characterize a COMP query Q by the following parameters. Since the other full-text languages that we consider are subsets of COMP, these parameters apply to these languages as well.

- $toks_Q$ : The number of tokens in Q, including string literals and the universal token ANY.
- $preds_Q$ : The number of predicates in Q.
- $ops_Q$ : The number of operations in Q, where an operation can be NOT, AND, OR, SOME, or EVERY.

The above parameters characterize the total size of a COMP query since they capture all the primitives that can appear in a query.

# 5.1.2 Data Model

As mentioned earlier, we use the inverted list model [31] for representing context nodes. For each token *tok* that appears in at least one context node in  $\mathcal{N}$ , there is an associated inverted list  $IL_{tok}$ .  $IL_{tok}$  contains a list of one or more *entries*. Each entry is a pair: (cn, PosList), where cn is the id of a context node that contains *tok*, and *PosList* is the list of positions in *cn* that contain *tok*. The positions in *PosList* are ordered based on their order of occurrence in *cn*, and the entries in  $IL_{tok}$  are ordered based on the ids of the context nodes. Intuitively,  $IL_{tok}$  corresponds to the physical representation of the full-text relation  $R_{tok}$  in the FTA. Figure 2 shows example inverted lists for the usability and software tokens, where the document in Figure 1 is one of the context nodes and has id 1.

In addition to the inverted lists, there is also a list,  $IL_{ANY}$ , which contains one entry for each context node in  $\mathcal{N}$ . Each entry is the pair: (cn, PosList), where cn is the id of a context node, and PosList is the list of positions that occur in cn. Again, the positions in PosList are ordered based on their order of occurrence in cn, and the entries in  $IL_{ANY}$  are ordered based on the ids of the context nodes. Intuitively,  $IL_{ANY}$  corresponds to the physical representation of the ANY full-text relation in the FTA.

One important restriction on inverted lists is that they can only be accessed sequentially (some IR implementations allow restricted random accesses, but we do not consider these extensions here). Specifically, the only way to access an inverted list  $IL_{tok}$  (similarly, for  $IL_{ANY}$ ) is to open a *cursor*. Each cursor sequentially scans  $IL_{tok}$  and supports the following two operations.

• **nextEntry**(): The first nextEntry() call moves the cursor to the first entry e in  $IL_{tok}$ , and returns the id of the context node in e. Each subsequent call advances the cursor to the next entry in  $IL_{tok}$  and returns the corresponding context node id. When all entries have been scanned, nextEntry() returns NULL. The entry pointed to by the cursor at any time is called the *current entry*.

• getPositions(): This call returns the list of all positions (*PosList*) in a given entry int he inverted list.

We assume that each invocation of the above operations is executed in O(1) (i.e., constant) time. Finally, to quantify the size of the inverted lists, we use the following parameters. We use  $\mathcal{T}$  to denote the set of all tokens that appear in the context nodes  $\mathcal{N}$ .

- cnodes:  $|\mathcal{N}|$  (the number of context nodes).
- **pos\_per\_cnode**:  $max_{(cn,PosList) \in IL_{ANY}}(|PosList|)$  (the maximum number of positions in a context node).
- entries\_per\_token:  $max_{tok \in \mathcal{T}}(|\{e|e \in IL_{tok}\}|)$  (the maximum number of entries in a token inverted list).
- **pos\_per\_entry**:  $max_{tok\in\mathcal{T}}max_{(cn,PosList)\in IL_{tok}}(|PosList|)$  (the maximum number of positions in an entry in a token inverted list).

We note that the above parameters are conservative in the sense that they use the maximum values for the number of positions per context node, etc.; we do this to keep the model simple. However, as we shall soon see, these conservative parameters are still sufficient to clearly separate the query evaluation complexity of the full-text languages that we consider.

# 5.2 Summary of Complexity Results




Figure 3: Complexity Hierarchy

Figure 3 summarizes our complexity results; we present the details in the subsequent sections. We represent each language by a bounding box and depict the query complexity of that language (expressed in terms of our complexity parameters) within the bounding box; note that these are upper bounds on the query complexity. If the bounding box of a language A encloses the bounding box of another language B, then all queries in B can be expressed in A. If the bounding boxes of two languages A and B intersect, but no one bounding box contained in the other, then there are some queries that can be expressed in A but not in B, and vice versa.

As shown, the main results are:

- The query complexity of COMP is polynomial in the size of the inverted lists and exponential in the size of the query.
- The query complexity of BOOL without negation (BOOL-NONEG) is linear in the size of the query token inverted lists, and linear in the size of the query.

- The query complexity of BOOL (with negation) is linear in the size of the ANY list, and linear in the size of the query.
- The query complexity of PPRED is linear in the size of the query token inverted lists, and linear in the size of the query.
- The query complexity of NPRED is linear in the size of the query token inverted lists, and possibly exponential in the size of the query.

The above complexity results demonstrate the potential for performance savings using PPRED and NPRED: they reduce the query complexity from *polynomial* in the size of the data (for COMP) to *linear* in the size of the data.

We now discuss the complexity results and query evaluation algorithms in more detail. Due to space constraints, we only briefly discuss BOOL and COMP, and focus mainly on developing efficient query evaluation algorithms for PPRED. We will only sketch the implementation of NPRED due to space limitations.

# 5.3 BOOL: Evaluation and Complexity

As mentioned in Section 4.2, BOOL is commonly used in IR systems. We first consider a subset of BOOL called BOOL-NONEG, which does not have ANY and does not allow NOT as the first operator. It has the following grammar (note that NOT can only appear along with an AND).

Query := Token | Query AND NOT Query | Query AND Query | Query OR Query

Token := StringLiteral

A common way to evaluate queries in the above language is to merge [31] the inverted lists for the query tokens. For example, consider the query ('software' AND 'users' AND NOT 'testing') OR 'usability'. The query can be evaluated by merging  $IL_{software}$  and  $IL_{users}$  (for the first AND) to determine the context node ids that contain both tokens. This result can then be merged with  $IL_{testing}$  to determine the context node ids that do not contain 'testing' (for NOT). Finally, this result can be merged with  $IL_{usability}$  to determine the union of the context node ids (for OR). Since the inverted list entries are sorted by the context node ids, each merge can be done in a single scan over the query token inverted lists. Since the total size of the relevant parts of the query token inverted lists is  $entries_per_token \times toks_Q$  (since BOOL-NONEG ignores positions), and each inverted list entries are scanned at most once for each operator, the query evaluation complexity of BOOL-NONEG is:  $O(entries_per_token \times toks_Q \times (ops_Q + 1))$ .

In contrast to BOOL-NONEG, BOOL allows ANY and NOT to appear anywhere in the query (Section 4.2). Since ANY and NOT require access to  $IL_{ANY}$  (to find all positions in a context node), and  $IL_{ANY}$  has *cnodes* entries, the query complexity of BOOL is:  $O(cnodes \times toks Q \times (ops_Q + 1))$ .

A scoring formula is associated with each Boolean operator in BOOL and BOOL-NONEG as is defined in [20]. Initially, a score is associted with each entry in the inverted lists and are modified by each Boolean operator in the query plan.

## 5.4 COMP: Evaluation and Complexity

As discussed in Section 4.4, COMP has a one-to-one mapping to the FTC. Since the FTC is a Quantified Boolean Formula (QBF), it is LOGSPACE-complete for data complexity (complexity in the size of the database) and PSPACE-complete for expression complexity (complexity in the size of the query) [41]. It is an open question as to whether LOGSPACE is a strict subset of PTIME (polynomial time), and whether PSPACE is a strict subset of EXPTIME (exponential time). Thus, for all practical purposes given our current

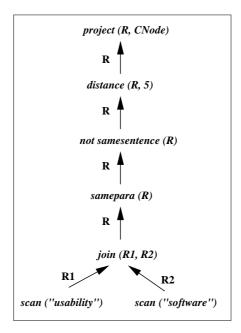


Figure 4: Query Plan Example

knowledge, we can only devise a query evaluation algorithm that is polynomial in the size of the data and exponential in the size of the query. We now outline one such algorithm.

The basic idea is to translate the FTC expression corresponding to a COMP query into an equivalent FTA expression (using the equivalence of FTC and FTA given in Section 2.4). The FTA expression can then be evaluated using regular relational operators. As an illustration, consider the following COMP query: SOME  $p_1$  SOME  $p_2$  ( $p_1$  HAS 'usability' AND  $p_2$  HAS 'software' AND samepara( $p_1, p_2$ ) AND  $\neg$  samesentence( $p_1, p_2$ ) AND distance( $p_1, p_2, 5$ )) (return context nodes that contain the words "usability" and "software" in the same paragraph, in that order, within at most 5 words of each other). The resulting FTA expression tree is shown in Figure 4.

The complexity of evaluating a COMP query is thus bounded by the complexity of the FTA operators. Since all FTA operators except the join operator have complexity linear in the size of their input, we focus on the join operator. If the join operator takes in two inputs I and J, and I has p tuples for context node cn, and J has q tuples for context node cn, then the result has  $p \cdot q$  tuples for context node cn (since the full-text join operator always performs an equi-join on the context nodes). Thus, the worst case complexity of a join is a cartesian product of the number of tuples per context node. Since there can be at most  $toks_Q$  joins in a COMP query, and the query can access the  $IL_{ANY}$  relation in general (with size  $cnodes \times pos_per_cnode$ ), the complexity of a COMP is:

 $O(\mathbf{cnodes} \times (\mathbf{pos\_per\_cnode})^{\mathbf{toks_Q}} \times (\mathbf{preds_Q} + \mathbf{ops_Q} + 1))$ 

Scoring in COMP is handled by each operator in the query plan as defined in Section 3. This also applies to PPRED and NPPRED.

# 5.5 PPRED: Evaluation and Complexity

PPRED is a subset of COMP that restricts the use of negation and only allows "positive" predicates (which will shall formalize soon), which actually include most common predicates used in the IR community. The

surprising aspect of PPRED is that, by placing these restrictions, it can guarantee that queries can be run in *linear* time over the size of the query inverted lists, instead of in *polynomial* time; for large, practical data sets, this translates to a huge gain in performance. The grammar for PPRED is given below, where Query\* refers to a Query with no free variables.

 $Query := Token \mid Query \text{ And } Not \text{ Query} * \mid Query \text{ And } Query \mid Query \text{ Or } Query \mid \text{ Some } Var \text{ Query}$ 

Token := StringLiteral | Var HAS StringLiteral

Preds := distance(Var,Var,Integer) | ordered(Var,Var) | ...

Like BOOL-NONEG, PPRED only allows negations to appear in the context of an AND and cannot explicitly specific ANY. Both of these restrictions ensure that  $IL_{ANY}$  does not need to be accessed during query processing. Since query operations can be implemented in a linear scan over the query inverted lists in the presence of "positive" predicates, we have the following query complexity for PPRED:

## $O(\text{entries\_per\_token} \times \text{pos\_per\_entry} \times toks_Q \times (\text{preds}_Q + \text{ops}_Q + 1))$

We now describe the intuition behind positive predicates and how it enables an efficient linear query evaluation algorithm. We then formalize the properties and algorithms.

#### 5.5.1 Positive Predicates: Intuition

Intuitively, positive predicates are those that are true in a contiguous region in the position space, and are false outside of this region. For instance, the distance predicate is true in the region where both positions are within the distance limit, and false outside this region. A more complex example of a positive predicate is ordered, where the region specifies the part of the position space where the positions are in the required order. Other common full-text predicates such as samepara, window, etc. are also positive predicates. Given positive predicates, how can we use their property to devise efficient query evaluation algorithms?

Recall from the complexity discussion in COMP that the main source of complexity stems from the evaluation of the join operation, which computes the cartesian product of the number of tuples *per context node*. If the query contains only positive predicates, we can avoid computing this cartesian product, while still producing the correct results. The key idea is to *skip over* continuous regions of positions in the cartesian product by exploiting the property of positive predicates, without missing any answer to a query. This skipping over is done in *increasing order* of positions, and hence can be done in a linear scan over the inverted lists.

As an illustration, consider the following query: SOME  $p_1$  SOME  $p_2$  ( $p_1$  HAS 'usability' AND  $p_2$  HAS 'software' AND distance( $p_1$ ,  $p_2$ , 5)) (return context nodes that contain the words "usability" and "software" within at most 5 words of each other). Consider evaluating the query over the inverted lists shown in Figure 2. A naive evaluation plan would be to join  $IL_{usability}$  and  $IL_{testing}$  on the context node, and compute the cartesian product of positions, and then apply the distance predicate. For the context node with id 1, this corresponds to computing 9 pairs of positions (3 in each inverted list), and then only selecting the final pair (39,42) that satisfies the distance predicate. However, it is sufficient to determine the answer by only scanning 6 pairs of positions (3 + 3 instead of 3 \* 3).

Specifically, we start with the smallest pair of positions (3,25) and check whether it satisfies the distance predicate. Since it does not, we move *the smallest position* to get (12,25). Since this does not satisfy the predicate again, we move the smallest position to get (39,25), and so on until we find the solution (39,42). Note that we only scan each inverted list position exactly once, so the complexity is linear in the size of the inverted lists. The reason we were able to move the smallest position is because the distance predicate is true in a contiguous region, and if the predicate is false for the smallest position in the region, we can infer that it is also false for other positions without having to explicitly enumerate them.

#### 5.5.2 Positive Predicates: Definition

We now formally define positive predicates.

**Definition 1** [Positive Predicates] A *n*-ary position-based predicate pred is said to be a positive predicate iff there exists n functions  $f_i : \mathcal{P}^n \to \mathcal{P}$   $(1 \le i \le n)$  such that:

$$\begin{aligned} \forall p_1, \dots, p_n \in \mathcal{P} \; (\neg pred(p_1, \dots, p_n) \Rightarrow \\ \forall i \forall p'_i \in \mathcal{P} \; p_i \leq p'_i < f_i(p_1, \dots, p_n) \Rightarrow \\ \forall p'_1, \dots, p'_{i-1}, p'_{i+1}, \dots, p'_n \in \mathcal{P} \\ p_1 \leq p'_1, \dots, p_{i-1} \leq p'_{i-1}, \\ p_{i+1} \leq p'_{i+1}, \dots, p_n \leq p'_n \Rightarrow \neg pred(p'_1, \dots, p'_n) \\ & \land \\ \exists j \; f_j(p_1, \dots, p_n) > p_j \end{aligned}$$

Intuitively, the property states that for every tuple of positions that do not satisfy the predicate (a) there exists a contiguous area, in which all tuples do no satisfy the predicate; this area is specified in terms of the functions  $f_i(p_1, ..., p_n)$ , which specifies the lower bound of the next possible solution, and (b) at least one  $f_i(p_1, ..., p_n)$  has value greater than  $p_i$ ; this specifies which position inverted list can be moved forward without compromising correctness.

As mentioned earlier, predicates such as *distance*, samepara, ordered are positive predicates. For instance, for the 2-ary distance predicate (we only count position parameters in the arity),  $f_1(p_1, p_2) = p_1 + 1$  if  $p_2 > p_1$ , and  $= p_1$  otherwise. Similary,  $f_2(p_1, p_2) = p_2 + 1$  if  $p_1 > p_2$ , and  $= p_2$  otherwise. samepara and ordered have similar  $f_i$  functions.

#### 5.5.3 **PPRED** Query Evaluation Algorithms

We now present the algorithm for evaluating a PPRED query. The query is first rewritten to push down projections wherever possible so that spurious positions are not propagated. Given the resulting PPRED query, an operator tree is constructed based on the FTA operators. Figure 4 shows a sample query evaluation plan for the query in Section 1. Since we do not want to materialize the entire output full-text relation corresponding to an operator, each operator exposes a new API for traversing its output. This API ensures that successive calls can be evaluated in a single scan over the inverted list positions. We denote the output full-text relation for an operator o, R which has n position columns. The API, defined below, maintains the following state: *node*, which tracks the current node, and  $p_1, ..., p_n$ , which track the current positions in *node*.

- advanceNode(): On the first call, it sets node to be the smallest value in π<sub>node</sub>(R) (if one exists; else node is set to NULL). It also sets position values, p<sub>1</sub>,..., p<sub>n</sub> such that: (node, p<sub>1</sub>,..., p<sub>n</sub>) ∈ R ∧ ∀p'<sub>1</sub>,..., p'<sub>n</sub>(node, p'<sub>1</sub>,..., p'<sub>n</sub>) ∈ R ⇒ p'<sub>1</sub> ≥ p<sub>1</sub> ∧ ... ∧ p'<sub>n</sub> ≥ p<sub>n</sub> (i.e., it sets positions p<sub>1</sub>,..., p<sub>n</sub> to be the smallest positions that appear in R for that node; we will always be able to find such positions due to the property of positive predicates). On subsequent calls, node is updated to the next smallest value in π<sub>node</sub>(R) (if one exists), and p<sub>1</sub>,..., p<sub>n</sub> are updated as before.
- getNode(): Returns the current value of *node*.

- advancePosition(i,pos): It sets the values of p<sub>1</sub>,..., p<sub>n</sub> such that they satisfy: (node, p<sub>1</sub>,..., p<sub>n</sub>) ∈ R ∧ p<sub>i</sub> > pos ∧ ∀p'<sub>1</sub>,..., p'<sub>n</sub>(node, p'<sub>1</sub>,..., p'<sub>n</sub>) ∈ R ∧ p'<sub>i</sub> ≥ pos ⇒ (p'<sub>1</sub> ≥ p<sub>1</sub> ∧ ... ∧ p'<sub>n</sub> ≥ p<sub>n</sub>) (i.e., the smallest values of positions that appear in R and that satisfy the condition p<sub>i</sub> > pos), and returns true. If no such positions exist, then it sets p<sub>i</sub>s to be NULL and returns false.
- getPosition(i): Returns the current value of  $p_i$ .

Given the operator evaluation tree in Figure 4, the general evaluation scheme proceeds as follows. To find a solution **advanceNode** is called on the top project operator which simply forwards this call to the distance selection operator below it. The latter tries to find a solution by continuously calling **advancePosition** on the ordered selection operator below it until it finds a satisfying tuple of positions (see more details about the exact algorithm below). The ordered selection operator behaves in a similar manner: it advances through the result tuples of the underlying operator until it finds a tuple that satisfies it. The evaluation proceeds down the tree until the leaves (the scan operators) are reached. The latter simply advances through the entries in the inverted lists. Notice that the entire evaluation is pipelined and no intermediate relations need to be materialized.

We now show how the different PPRED operators can implement the above API. The API implementation for the scan operator is straightforward since it directly operates on the inverted list. We will thus focus on the join operator (Algorithm 1) and the select operator for evaluating predicates (Algorithm 2). The algorithms for the project (Algorithm 3), union (Algorithm 4), and set difference (Algorithm 5) operators are essentially the same as in the relational model.

Algorithm 1 shows how the API is implemented for the join operator. We only show the implementation of the advanceNode and advancePos methods since the other methods are trivial. Intuitively, advanceNode performs an sort-merge join on the node. It then sets the positions  $p_i$  to the corresponding positions in the input. advancePosition(i,pos) moves the position cursor on the corresponding input.

Algorithm 2 shows how the API is implemented for the select operator implementing predicate pred with functions  $f_i$  (see definition in the beginning of the section). Each invocation of advanceNode, advances *node* until one that satisfies the predicate is found, or there are no *nodes* left. The satisfying node is found using the helper method advancePosUntilSat, which returns true iff it is able to advance the positions of the current *node* so that they satisfy the predicate *pred*. The implementation of advancePosUntilSat until a set of positions that satisfy *pred* are found.

The advancePosUntilSat function first checks whether the current positions satisfy *pred*. If not, it uses the  $f_i$  functions to determine a position *i* to advance, and loops back until a set of positions satisfying *pred* are found, or until no more positions are available. This is the core operation in the select operator: scanning the input positions until a match is found. The properties of positive predicates enable us to do this in a single pass over the input.

Algorithm 3, Algorithm 4, and Algorithm 5 contain a typical implementation similar to the one often used for relational algebra operators. The **advanceNode** function for the project operator is trivial. The **advancePosition** function for the same operator saves the current values of the projected-out columns and advances the specified cursor until a new set of values for the projected-out columns is found. The union operator performs a merge between the two inputs, always returning the smaller node identifier (for **advanceNode**) or the smaller tuple in lexicographic order (for **advancePosition**). Finally, the difference operator implements only the **advanceNode** function (it works only at the level of nodes) by always returning the first node from the first input not found in the second input.

#### Algorithm 1 PPRED Join Evaluation Algorithm

**Require:** inp1, inp2 are the two API inputs to the join, and have  $c_1$  and  $c_2$  position columns, respectively

- 1: Node advanceNode() {
- 2: node1 = inp1.advanceNode();
- 3: node2 = inp2.advanceNode();
- 4: while node1 != NULL && node2 != NULL && node1 != node2 do
- 5: **if** node1 < node2 **then** node1 = inp1.advanceNode();
- 6: **else** node2 = inp2.advanceNode(); **end if**
- 7: end while
- 8: if node1 == NULL  $\parallel$  node2 == NULL then
- 9: return NULL;
- 10: else {node1 == node2}
- 11: set  $p_i$  ( $i < c_1$ ) to inpl.getPosition(i);
- 12: set  $p_i$   $(i \ge c_1)$  to inp2.getPosition $(i c_1)$ ;
- 13: node = node1;
- 14: return node1;
- 15: end if}
- 16:

```
17: boolean advancePosition(i,pos) {
```

```
18: if i < c_1 then
```

```
19: result = inp1.advancePosition(i,pos);
```

```
20: if result then
```

- 21:  $p_i = \text{inp1.getPostion(i)};$ 22: **end if**
- 22: end if23: return result;

24: **else** 

25: //Similary for inp2

```
26: end if}
```

#### 5.5.4 Correctness and Complexity

We now present a sketch of the proof of correctness of the above algorithm. The proof has two parts: (1) soundness, i.e., every result returned by the algorithm is a result of evaluating the corresponding PPRED query and (2) completeness, i.e., proving that the algorithm does not miss any query results.

First, to prove the soundess we use structural induction on the structue of the operator evaluation tree.

- If the current operator is a scan operator for the token t, the corresponding FTA expression is  $R_t$ . Then, advanceNode moves the cursor to the first inverted list entry corresponding to the next context node, and advancePosition moves the cursor to the next inverted list entry. Given the direct correspondence between the inverted list and the token relation  $R_t$ , the new position obviously belongs to the result of the FTA expression.
- If the current operator is a selection operator for the positive predicate pred(p<sub>1</sub>, ..., p<sub>m</sub>, c<sub>1</sub>, ..., c<sub>q</sub>), then the corresponding FTA expression is AlgExpr = σ<sub>pred(att1,...,attm,c1,...,cq</sub>)(Expr'), where Expr' corresponds to the nested operator sub-tree. Let's consider advanceNode. Lines 2 and 4 guarantee that the current result always satisfies Expr' (induction hypothesis). The loop inlines 15-20 quarantees that the current solution also satisfies the predicate pred. The loop in lines 3-5 will not end until both the nested sub-expression and the predicate are satisfied. Therefore, advanceNode always produces correct results. Further, similar conclusions can be made for advancePosition.
- If the current operator is a join operator between te sub-trees  $T_1$  and  $T_2$ , it corresponds to the FTA

#### Algorithm 2 PPRED Predicate Evaluation Algorithm

**Require:** *inp* is API inputs to the predicate with *c* position columns

```
    Node advanceNode() {
    node = inp.advanceNode();
    while node != NULL && !advancePosUntilSat() do
    node = inp.advanceNode();
```

- 5: end while
- 6: return node; }
- 7:

```
8: boolean advancePosition(i,pos) {
```

- 9: success = inp.advancePosition(i,pos);
- 10: if !success then return false; endif
- 11:  $p_i = \text{inp.getPos}(i);$
- 12: return advancePosUntilSat(); }
- 13:

```
14: boolean advancePosUntilSat () {
```

- 15: while  $!pred(p_1, ..., p_c)$  do
- 16: find some *i* such that  $f_i(p_1, ..., p_c) > p_i$
- 17: success = inp.advancePos $(i, f_i(p_1, ..., p_c);$
- 18: **if** !success **then** return false; **end if**
- 19:  $p_i = \text{inp.getPosition}(i);$

```
20: end while
```

21: return true; }

expression  $AlgExpr = E_1 \bowtie E_2$ , where  $E_i$  corresponds to  $T_i$  for i = 1, 2. The **advanceNode** algorithm is a trivial sort-merge join. Therefore, the algorithm-produced result is correct (it is a result of AlgExpr) iff the results produced by the evaluation of  $T_1$  and  $T_2$  are correct. This is true by the induction hypothesis. **advancePosition** simply dispatches the call to the correct cursor from the nested sub-trees and thus, it trivially preserves the correctness.

- If the current operator is a project operator that projects out the columns i<sub>1</sub>,..., i<sub>m</sub>, then the corresponding FTA expression is AlgExpr = π<sub>CNode,att1</sub>,...,attn-m</sub>(E'), where the atti's are the remaining columns and E' corresponds to the nested operator sub-tree T'. advanceNode is trivially true because moving the context node always produces a new tuple. With respect to advancePosition, we can say that the loop in lines 14-30, guarantees that the algorithm produces the next distinct tuple of projected columns. Again, using the induction hypothesis for E' and T', the correcness is trivial.
- If the current operator is a union operator between the sub-trees  $T_1$  and  $T_2$ , then the corresponding FTA expression is  $AlgExpr = E_1 \cup E_2$ , where  $E_1$  and  $E_2$  correspond to  $T_1$  and  $T_2$ . The implementations of both **advanceNode** and **advancePosition** get the next smallest (in lexicographic order) tuple from the input streams. By the induction hypothesis for  $T_1, T_2, E_1, E_2$ , our algorithm trivially preserves the correcness.
- If the current operator is a set-difference operator between the sub-trees  $T_1$  and  $T_2$ , then the correspoding FTA expression is  $AlgExpr = E_1 E_2$ , where  $E_1$  and  $E_2$  correspond to  $T_1$  and  $T_2$ . The implementations of **advanceNode** gets the next smallest (in lexicographic order) tuple from the first input stream that is not in the second input stream. By the induction hypothesis for  $T_1, T_2, E_1, E_2$ , our algorithm trivially preserves the correcness.

The second part of the proof proves the completeness of the algorithm and is a bit more complex. We

#### Algorithm 3 PPRED Project Evaluation Algorithm

**Require:** inp is API inputs to the project operator;  $i_1, ..., i_m$  are the columns to be projected out

1: Node advanceNode() { 2: node = inp.advanceNode(); 3: return node; } 4: 5: boolean advancePosition(i,pos) { 6: if  $i \in \{i_1, ..., i_m\}$  then 7: error(); 8: end if 9: 10: //save current positions 11: for all j = 1, ..., m do 12:  $q_j = \text{inp.getPosition}(i_j);$ 13: end for 14: repeat success = inp.advancePosition(i,pos); 15: if !success then return false; endif 16: 17: for all j = 1, ..., m do  $nq_j = \text{inp.getPosition}(i_j);$ 18: 19: end for 20: **until**  $\exists j \ q_j \neq nq_j$  }

prove completeness by inductively showing for each operator that **advanceNode** and the **advancePosition** preserve the invariants shown in the beginning of Section 5.5.3, i.e. they always find minimal solutions for the corresponding operator tree. Therefore, they cannot "miss" solutions.

- Let the current operator be a scan operator for the token t. Then, **advanceNode** moves the cursor to the first inverted list entry corresponding to the next context node, and **advancePosition** moves the cursor to the next inverted list entry. Given the direct correspondence between the inverted list and the token relation  $R_t$ , the new position obviously belongs to the result of the FTA expression. Further, the minimality of the result (in lexicographic order) is implied by the presence of "the first inverted list entry corresponding to next context node" and "next inverted list entry".
- Let the current operator be a selection operator for the positive predicate  $pred(p_1, ..., p_m, c_1, ..., c_q)$ . The soundness of the algorithms guarantees the  $(node, p_1, ..., p_n \in R$  part of the properties. We will show minimality. We will focus on the **advancePosUntil** algorithm. If it finds a minimal solution, the completeness of both **advanceNode** and **advancePosUntil** chooses index  $i_0$  in line 15 guarantees that  $!pred(p_{i_1}, ..., p_{i_m}, c_1, ..., c_q)$ . Let **advancePosUntil** chooses index  $i_0$  in line 16. The positive-predicates property guarantees that there is at least one such index. Further, the same property guarantees that  $!pred(p'_{i_1}, ..., p'_{i_m}, c_1, ..., c_q)$  for every  $p'_{i_1}, ..., p'_{i_m}, p_{i_0} \leq f(p_{i_1}, ..., p_{i_n})$ , i.e. there is no solution for  $p_{i_0} \leq p'_{i_0} < f(p_1, ..., p_n)$ . Further, let line 17 moves the cursors to  $(p''_1, ..., p''_n)$ . The induction hypothesis guarantees that this is the smalles tuple that satisfies the nested sub-expression. Further, we will loop in lines 15-20 until  $pred(p''_{i_1}, ..., p''_{i_m}, c_1, ..., c_q)$  gets satisfied. Thus, we have minimality also with respect to pred.
- Let the current operator be a join operator between te sub-trees  $T_1$  and  $T_2$ . As already pointed out, the **advanceNode** algorithm is a trivial sort-merge join, which guarantees the minimality of the solution (given the induction hypothesis). **advancePosition** simply dispatches the call to the correct cursor from the nested sub-trees and thus, it trivially preserves the minimality too.

#### Algorithm 4 PPRED Union Evaluation Algorithm

**Require:**  $inp_1$ ,  $inp_2$  are API inputs to the union operator; minIdx is the index of the last input advanced (-1 initially) 1: Node advanceNode() { 2: if minIdx == -1  $||inp_1.getNode() == inp_2.getNode()$  then 3:  $hasMore_1 = inp_1.advanceNode() != NULL;$ 4:  $hasMore_2 = inp_2.advanceNode() != NULL;$ 5: else *hasMore*<sub>minIdx</sub> = *inp*<sub>minIdx</sub>.advanceNode() != NULL; 6: 7: end if 8: 9: //do a merge 10: if  $! hasMore_1$  then 11: if ! hasMore<sub>2</sub> then 12: return NULL; 13: else 14: return inp2.getNode(); 15: end if 16: else 17: if ! hasMore<sub>2</sub> then 18: return *inp*<sub>1</sub>.getNode(); 19: else if  $inp_2 \prec inp_1$  then 20: //inp2 precedes lexicographically inp1 21: minIdx = 2;22: return inp2.getNode(); 23: else 24: minIdx = 1;25: return inp1.getNode(); 26: end if 27: end if} 28: 29: boolean advancePosition(i,pos) { 30: //Similar to advanceNode but calling  $inp_1$ .advancePosition and  $inp_2$ .advancePosition }

- Let the current operator be a project operator that projects out the columns  $i_1, ..., i_m$  and with a nested operator sub-tree T'. **advanceNode** is trivially true because moving the context node always produces a new tuple with the minimal possible context node (given the induction hypothesis for T'. Similarly, the loop in lines 14-30 guarantees that the algorithm produces the next (in lexicographic order) distinct tuple of projected columns. Again, we use the induction hypothesis for T'. Therefore, the algorithm **advancePosition** is also complete.
- Let the current operator be a union operator between the sub-trees  $T_1$  and  $T_2$ . The implementations of both **advanceNode** and **advancePosition** get the next smallest (in lexicographic order) tuple from the input streams. By the induction hypothesis for  $T_1$  and  $T_2$ , our algorithms trivially preserve the minimality, i.e. they are complete.
- Let the current operator be a set-difference operator between the sub-trees  $T_1$  and  $T_2$ . The implementations of **advanceNode** gets the next smallest (in lexicographic order) tuple from the first input stream that is not in the second input stream. By the induction hypothesis for  $T_1$ , our algorithm trivially preserves the minimality. Therefore, it is complete.

The query evaluation complexity for the PPRED evaluation algorithm is given by:

#### Algorithm 5 PPRED Difference Evaluation Algorithm

**Require:**  $inp_1, inp_2$  are API inputs to the difference operator;

```
1: Node advanceNode() {
2: repeat
3:
      node = inp_1.advanceNode();
4:
      if node == NULL then
        return NULL;
5:
      end if
6:
7:
8:
      while node > inp_2.getNode() do
9:
        inp2.advanceNode();
10:
      end while
11: until node < inp_2.getNode()
12:
13: return node; }
14:
15: boolean advancePosition(i,pos) {
16: error(); //only node-level cursor movement is allowed }
```

#### $O(\text{entries\_per\_token} \times \text{pos\_per\_entry} \times \text{toks}_{\mathbf{Q}})$

 $\times \left(\mathbf{preds}_{\mathbf{Q}} + \mathbf{ops}_{\mathbf{Q}} + 1\right)\right)$ 

Intuitively, every node and every position within a node is processed at most once. For every combination of positions, we process each operator at most once. Note how the complexity compares with the naive approach in Section 5.1.2.

## 5.6 NPRED: Evaluation and Complexity

We now define the second class of full-text search predicates called *negative predicates*, which are designed to capture the negations of common full-text search predicates. For instance, *not-distance*, which is the negation of the *distance* predicate, is a negative predicate. Similarly, *not-ordered* and *not-samepara* are also negative predicates.

We show that even for this rich class of negative predicates, query evaluation can still be done in a linear scan over the positions in the inverted list, where the number of scans depends on the size of the query (and does not depend on the size of the data). However, unlike the case of positive predicates, query evaluation cannot always be done in a single scan of the positions. The extra scans are the price paid for negation. We note that the proposed algorithms can also support positive predicates in addition to negative predicates.

### 5.6.1 Negative Full-Text Predicates

**Definition (Negative Predicates)**: An n-ary position-based predicate *pred* is said to be a negative predicate iff

$$\begin{aligned} \forall p_1, \dots, p_n \in \mathcal{P} \neg pred(p_1, \dots, p_n) \Rightarrow \\ \exists i_1, \dots, i_n \ p_{i_1} \leq \dots \leq p_{i_n} \\ \land \forall p'_{i_n} \in \mathcal{P} \ p_{i_1} \leq p'_{i_n} \leq p_{i_n} \Rightarrow \\ \forall p'_{i_1}, \dots, p'_{i_{n-1}} \in \mathcal{P} \\ Bounded(p'_{i_1}, \dots, p'_{i_n}, p_{i_1}, \dots, p_{i_n}) \\ \Rightarrow \neg pred(p'_1, \dots, p'_n) \text{ where} \end{aligned}$$

 $\begin{array}{l} Bounded(p'_{i_1},...,p'_{i_n},p_{i_1},...,p_{i_n}) \equiv \\ p_{i_1} \leq p'_{i_1} \leq p'_{i_2} \wedge p_{i_2} \leq p'_{i_2} \leq p'_{i_3} \wedge ... \\ \wedge p_{i_{n-1}} \leq p'_{i_{n-1}} \leq p'_{i_n} \end{array}$ 

Intuitively, the property says that if a negative predicate is false for a given set of positions ordered as  $(p_{i_1} \leq ... \leq p_{i_n})$ , then it is also false for every other set of positions  $p'_{i_1}, ..., p'_{i_n}$  bounded by  $p_{i_1} \leq ... \leq p_{i_n}$  (denoted through  $Bounded(p'_{i_1}, ..., p'_{i_n}, p_{i_1}, ..., p_{i_n})$ ). A list of positions  $p'_{i_1}, ..., p'_{i_n}$  is said to be bounded by another list of positions  $p_{i_1} \leq ... \leq p_{i_n}$  if the ordering of the positions is preserved and each  $p'_{i_j}$  is bounded by (less than) its corresponding  $p_{i_j}$ . In other words, negative predicates can only be made true by *extending* the interval between the smallest and the largest positions. Note that for positive predicates, we needed to *contract* this interval.

Consider *not-distance*, the negation of *distance*, which returns true if the positions exceed a certain distance. *not-distance* is a negative predicate because it can only be made true by extending the window (distance). Similarly, the negation of other positive predicates such as *order* and *samepara*, referred to as *not-order* and *not-samepara*, are also negative predicates.

The NPRED language for negative predicates is similar to the PPRED language, except that it allows for both positive and negative predicates in the selection operators.

#### 5.6.2 Query Evaluation Overview

The addition of negative predicates to the query language increases the complexity of query evaluation when compared to positive predicates. To see why this is the case, consider the query  $\pi_{node}(\sigma_{not-distance(att_1,att_2,40)}(R_{assignment} \bowtie R_{judge}))$  (find nodes that contain tokens "assignment" and "judge" that are at least 40 positions apart). Now consider the inverted lists in Figure 2. The PPRED evaluation strategy (Section 5.5.3) of moving the smallest of the two positions  $p_1$  and  $p_2$  does not work in this case because the distance between  $p_1$  and  $p_2$  may never grow (recall that we want the distance to exceed 40, and moving the smallest position may always keep the positions withing 40 tokens of each other).

Instead of the PPRED evaluation strategy of moving the smallest position for *distance*, for *not-distance*, we wish to fix one position and move the other one until the predicate is satisfied. But which of  $p_1$  or  $p_2$  do we fix and which one do we move? Obviously, we have to try both alternatives because both alternatives (we do not know a priori which one) could lead to valid solutions: (100, 34) and (50, 97). Consequently, instead of scanning the inverted lists just once, we may have to scan them *as many times as the arity of the negative predicate* (in this case, twice). For each scan, we fix a partial order among the cursors: the positions pointed by the cursors must be ordered as specified by the partial order. Later if we need to evaluate another negative predicate, we may either use the existing partial order or extend it if the order is not sufficient (i.e., it does not specify the order between a couple of cursors). Since multiple partial orders enforce a total order in the worst-case, we may have to scan the inverted list position up to  $toks_Q!$  times, where  $toks_Q$  is the number of query tokens.

Below we present an algorithm for evaluating NPRED queries. It resolves the non-determinism outlined in the previous paragraph by running  $toks_Q!$  threads of the evaluation algorithm, where n is the number of search tokens. Each thread uses an *ordering permutation*  $i_1, ..., i_n$  of  $\{1, ..., n\}$ . The latter specifies an ordering of the cursors over the query token inverted lists. If  $p_1, ..., p_n$  are the current positions, then the invariant is that  $p_{i_1} \leq ... \leq p_{i_n}$ . Thus, when trying to satisfy a negative predicate, the algorithm moves always the iterator over the inverted list that points to the largest position.

It must be noted that the presented algorithm is not the most efficient. As we discussed above, we need orderings only among cursors that are used in negative predicates, i.e., we need a partial order among

#### Algorithm 6 NPRED Join Evaluation Algorithm

**Require:** inp1, inp2 are the two API inputs to the join, and have  $c_1$  and  $c_2$  position columns, respectively;  $i_1, ..., i_n$  specifies a permutation of the position columns

```
1: boolean advancePosition(index,pos) {
 2: repeat
 3:
       if index < c_1 then
         result = inpl.advancePosition(index,pos);
 4:
 5:
         if result then
            p_{index} = inp1.getPosition(index);
 6:
 7:
          end if
 8:
       else
 9:
         result = inp2.advancePosition(index-c_1,pos);
10:
         if result then
11:
            p_{index} = inp2.getPosition(index-c_1);
12:
          end if
13:
       end if
14:
       if result then
15:
         k = \{j \mid i_j = index\}
16:
         violated = (p_{index} < p_{i_{j+1}})
17:
       end if
18:
       if violated then
19:
         pos = p_{index}
20:
         index++
21:
       end if
22: until !result || !violated
23: return result; }
```

these cursors. On the other hand, the ordering permutation imposes a total order which is needed only if all positions are used in negative predicates. We chose to present this less efficient algorithm because it demonstrates the main points of the query evaluation while keeping the presentation simple. Our implementation generates only the necessary partial orders.

#### 5.6.3 NPRED Query Evaluation Algorithms

The query evaluation algorithm for NPRED is similar to PPRED with two exceptions: (1) each query evaluation thread is associated with a unique total order of query inverted list positions, and (2) the NPRED selection operators in a given thread only move the cursor that corresponds to the largest position in the total order associated with that thread. We only describe the join algorithm and the predicate evaluation algorithm; the other operator algorithms are only minor modifications of the corresponding PPRED evaluation algorithm to take cursor ordering into account.

Algorithm 6 presents the join algorithm for NPRED. It is based on the same evaluation interface as the one defined for PPRED in Section 5.5. The **advanceNode** method is identical to the PPRED case and is omitted. The **advancePosition** method is also similar to the one used for PPRED but it also ensures that the positions are always in the order specified by the permutation  $i_1, ..., i_n$ .

Algorithm 7 presents the predicate evaluation algorithm for NPRED. It differs from Algorithm 2 only in the **advancePosUntilSat** method which, unlike for positive predicates, moves the cursor pointing to the largest position to "extend" the gap between positions.

#### Algorithm 7 NPRED Predicate Evaluation Algorithm

**Require:** inp is API inputs to the predicate with c position columns;  $i_1, ..., i_n$  specifies a permutation of all position columns

- 1: boolean advancePosUntilSat () {
- 2: while  $!pred(p_1, ..., p_c)$  do
- 3: index = Max  $\{j \mid p_{i_j} \text{ is one of } p_1, ..., p_c\}$
- 4: success = inp.advancePos(*index*,  $f_i(p_1, ..., p_c)$ );
- 5: if ! success then
- 6: return false;
- 7: end if
- 8: end while
- 9: return true; }

#### 5.6.4 Correctness and complexity

Intuitively, the proof for correctness of the above algorithms is similar to the one for PPRED. Again, we have two parts: soundness and completeness. The soundness can be proven per evaluation thread and the proof is analogous to the soundness proof for PPRED. The difference is just in the join algorithm where lines 15-21 ensure that the ordering among inverted-lists cursors is preserved. It is not hard to see that in the case of **advancePosition**, we need to check whether the order is violated only for the position that has been moved (lines 14-21). Indeed, the order for the other positions is guaranteed to be correct by the induction hypothesis. As before, **advancePosUntilSat** loops until it finds a satisfying position-variable assignment.

For the completeness part, we will consider only the presented algorithms that have a non-trivial difference to their PPRED counterparts. Intuitively, we need to prove the minimality of the found solution only on a per-thread basis. If every thread finds a minimal solution, then minimal solution among all thread solutions is the global minimal solution. The latter holds because we have a thread for every possible ordering of the positions in a solution.

Thus, we need to show that given a thread, the algorithms for the join and selection operators preserve the minimality.

- Let the current operator be a selection operator for the positive predicate  $pred(p_{i_1}, ..., p_{i_m}, c_1, ..., c_q)$  with a sub-tree T'. The soundness of the algorithms guarantees the  $(node, p_1, ..., p_n \in R$  part of the properties. We will show minimality. As before, we will focus on the **advancePosUntil** algorithm. If it finds a minimal solution, the completeness of both **advanceNode** and **advancePosition** trivially follows. Now, line 2 ensures that for the current set of positions  $(p_1, ..., p_n)$ ,  $pred(p_{i_1}, ..., p_{i_m}, c_1, ..., c_q) = false$ . First, observe that the property of negative predicates guarantees that for the minimal solution  $(p'_1, ..., p'_n)$ , we have  $p_{i_m} < p'_{i_m}$ . It follows from the induction hypothesis, that the solution  $(p'_1, ..., p'_n)$  is the minimal solution for T' such that  $p''_{i_m} > p_{i_m}$ . Then, the loop in lines 2-8 guarantees that we stop moving  $i_m$ -th cursor once we find the first (minimal) set of positions that is a solution to T' and satisfes the predicate. Thus, we have minimality.
- Let the current operator be a join operator between te sub-trees  $T_1$  and  $T_2$ . The difference from the PPRED case stems from the fact that we need to ensure that the ordering permutation is satisfied by the current set of positions. It can be seen from lines 14-21 that in case of an order violation, it is resolved in an order of increasing positions. Therefore, given the induction hypothesis, the join algorithm always finds the minimal set of positions that satisfy the ordering permutation.

The query evaluation complexity for NPRED is similar to PPRED, except that there are  $toks_Q!$  different evaluation threads. Thus, the resulting complexity is:

 $O(\texttt{entries\_per\_tok} \times \texttt{pos\_per\_entry} \times \texttt{toks} \times \texttt{toks}_{\mathbf{Q}}! \times (\texttt{preds}_{\mathbf{Q}} + \texttt{ops}_{\mathbf{Q}} + 1))$ 

The scoring method presented in Section 5.5 can be directly applied for NPRED. As before, the computation of scores can be done in constant time and does not affect the complexity of the query evaluation algorithm.

# 6 Experiments

We performed experiments on both real and synthetic data sets. Due to lack of space, we report our experiments on real data and only mention similar results on synthetic data. The goals of our experiments are (1) to compare the performance of the evaluation algorithms in Section 5 and study the trade-offs between language expressiveness and complexity and, (2) to study the effect of the query parameters listed below on each algorithm.

- tok<sub>Q</sub>: The number of tokens in Q, including string literals and the universal token ANY.
- pred<sub>Q</sub>: The number of predicates in Q.
- $op_Q$ : The number of operations in Q, where an operation can be NOT, AND, OR

### 6.1 Summary of Results

Our results validate the complexity study presented in Section 5. We show that we can order our algorithms by performance:  $BOOL \leq PPRED \leq NPRED \leq COMP$ . This was expected given the expressibility of the languages. On the other hand, the interesting fact is that PPRED achieves greater expressibility (the ability to evaluate predicates) than BOOL at a marginally larger cost. On average, PPRED performs better than NPRED for positive predicates due to the fact that PPRED does not need to generate all permutations of the inverted lists. In general, NPRED has noticeably better performance than COMP for both positive and negative predicates. We also observe that in practice, our algorithms perform better than their worst case complexity. In particular, COMP might find a solution early and hence, avoid performing a Cartesian product which explains that sometimes COMP is not much worse than NPRED. Our experiments also show that all of the algorithms perform very similarly when queries do not contain predicates.

# 6.2 Experimental Setup

We implemented the algorithms for BOOL, PPRED, NPRED, and COMP in C++. The evaluation algorithm for BOOL follows the method outlined in the example in Section 5.3. The algorithm for COMP converts the query to an FTA expression and evaluates the latter as in the relational algebra. We ran our experiments on a AMD64 3000+ computer with 1GB RAM and one 200GB SATA drive, running under Linux 2.6.9.

To quantify the size of the scanned inverted lists, we use the following parameters ( $\mathcal{T}$  denotes all tokens that appear in the context nodes  $\mathcal{N}$ ).

- cnodes:  $|\mathcal{N}|$  (the number of context nodes).
- **pos\_per\_cnode**:  $max_{(cn,PosList) \in IL_{ANY}}(|PosList|)$  (the maximum number of positions in a node).
- entries\_per\_token:  $max_{tok \in \mathcal{T}}(|\{e|e \in IL_{tok}\}|)$  (the maximum number of entries in a token inverted list).

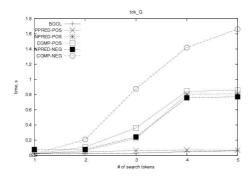


Figure 5: Varying Number of Query Tokens (INEX)

pos\_per\_entry: max<sub>tok∈T</sub> max<sub>(cn,PosList)∈IL<sub>tok</sub>
 (|PosList|) (the maximum number of positions in an entry in a token inverted list).
</sub>

We present the experiments for the effects of the  $tok_Q$ ,  $pred_Q$ , cnodes, and  $pos_per_entry$  query parameters given above. The experiments on the other parameters supported the conclusions from the summary above and are omitted in the interest of space. To test the influence of each parameter on query evaluation performance, we fixed the other parameters to their default values and varied the values of the studied parameter. In particular, we used: queries with 1 to 5 query tokens (default 3) to test  $tok_Q$ ; queries with 0 to 4 predicates (default 2) to test  $pred_Q$ ; 2500, 6000 (default), and 10000 context nodes to test **cnodes**; query tokens with at most 5, 25 (default), and 125 positions per inverted list entry to test **pos\_per\_entry**.

In order to understand the comparative behavior of our algorithms, we plot them all on the same graph. Each algorithm is run with a different query. While the labels BOOL, PPRED, NPRED and COMP represent each algorithm, PPRED-POS, NPRED-POS and COMP-POS (resp., NPRED-NEG and COMP-NEG) report queries with positive predicates only (resp., negative predicate only) for each algorithm. Since the performance of our algorithms is similar when queries have no predicates, we only report BOOL for such queries.

### 6.3 Data, Queries and Results

We used the INEX 2003 XML document collection dataset <sup>4</sup> which is 500MB large with a little over 12000 documents that contain articles from 17 IEEE journals between 1997 and 2001. Since we are interested in full-text search, we ignored the XML structure and indexed the documents as flat.

Figure 5 shows the performance of our algorithms when varying the number of tokens in the input query and keeping the input data fixed. Figure 6 shows the performance of our algorithms when varying the number of predicates in the input query and keeping the input data fixed. Both experiments show that BOOL and PPRED grow slowly linearly in each of the query size parameters, while COMP and NPRED grow exponentially, the former is faster. Both figures show that PPRED can achieve greater expressibility than BOOL at marginally worse performance.

The big difference in the evaluation time for positive and negative predicates can be explained with the difference in the selectivity of negative predicates: it is higher than the selectivity of the positive predicates. In fact, we used the negation of the positive predicates to generate the negative predicates queries. This explains why the performance of COMP-NEG is bad: large selectivity means it needs to scan many tuples

<sup>&</sup>lt;sup>4</sup>http://www.is.informatik.uni-duisburg.de/projects/inex03/

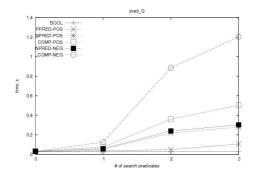


Figure 6: Varying Number of Query Predicates (INEX)

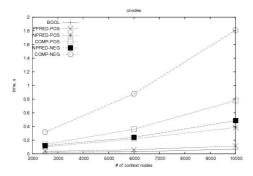


Figure 7: Varying Number Context Nodes (INEX)

to find a solution. In this case, NPRED is better than COMP for the same queries because it does a more intelligent scan of the inverted lists. It "searches" for the solution, while COMP just blindly enumerates the entire join. The pruning that does NPRED decreases significantly the influence of selectivity.

Although not reported, our experiments on synthetically generated data had similar results when varying the number of tokens and the number of predicates in queries.

Figure 7 shows the performance of our algorithms when varying the number of context nodes. As it can be seen, PPRED and BOOL offer the best scalability: slow linear decrease in performance. The scalability of NPRED is acceptable (the evaluation time increases linearly in the size of the database) while COMP does not scale very well – exponentially. The results for the scalability when we increase the number of positions per inverted list entry (Figure 8) show similar results. This directly influences the size of the join of the inverted lists, thus increasing the number of potential results. Again, PPRED and BOOL are the best, but NPRED also displays only a small increase.

# 7 Related Work

There has been extensive research in the information retrieval community on the efficient evaluation of full-text queries [3, 35, 38], including structured full-text queries [7]. However, the work on structured full-text queries only develops algorithms for specific full-text predicates (such as window) in isolation. Specifically, existing proposals do not develop a fully composable language for many full-text predicates, and also do not study the expressiveness and complexity of the language. This observation also applies to XML full-text search languages such as XQuery/IR [6], XSEarch [15], XIRQL [19], XXL [37] and Niagara [43]. Our

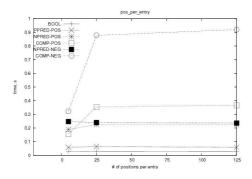


Figure 8: Varying Number of Positions Per Inverted List Entry (INEX)

proposed formalism is expressive enough to capture these existing languages, and is in fact, more powerful (see Section 4.3).

More recently, there has been some work on using text region algebras (TRAs) to model structured fulltext search [5, 16, 26, 30, 34, 42]. A text region is a sequence of consecutive words in a document and is often used to represent a structural part of a document (e.g., a chapter). It is identified by the positions of the first and the last words in the region. TRAs operate on sets of text regions which may contain overlapping regions ([5]) or strict hierarchies ([30]).

Efficient algorithms have been devised to evaluate TRA queries. However, while TRAs are useful in a number of scenarios (e.g. search over semi-structured SGML and XML documents), they have limited expressive power. Consens and Milo [16] showed that TRAs cannot represent simultaneously inclusion and ordering constraints (see Section 4.1). For example, the query: find a region that contains a region s from a set S and a region t from a set T such that s comes before t, cannot be represented in TRAs. As we shall show in Section 4.1, similar queries arise in structured full-text search, for instance, when trying to find two windows nested inside another window.

We can also show that existential queries in TRA, i.e. queries of the type  $\exists s \in S$  for some computed region set S, can be expressed in PPRED.

# **Theorem 8** For every query $Q \equiv \exists s \in S$ for some region set S, there exists a PPRED query Q' such that Q is true if and only if Q' is true.

*Proof Sketch:* We will use the TRA in [42] as a reference. We can use induction on the structure of the TRA expression S'. We transform it into a PPRED-like expression S' with exactly two free variables. Then  $Q' \equiv$  SOME q p HAS ANY AND q HAS ANY AND S'. The base case is when S is a pre-defined region sets. For each region set S we define a predicate same S which takes two positions and returns true if and only if poth positions are end-points in the same region. It is easy to show that all such predicates are positive. Indeed, given  $p_0$  and  $p_1$  such that  $sameS(p_0, p_1) = false$ , then  $f_0(p_0, p_1) = min_q\{\exists q' \geq q \ [q,q'] \in S \land q \leq p_1 \leq q'\}$  if  $p_0 < p_1$  and  $f_0(p_0, p_1) = p_0 + 1$  otherwise.  $f_1(p_0, p_1)$  is defined symmetrically. Intuitively, we can move the smallest position until we reach the first region that contains the larger position. Then  $S' \equiv sameS(p,q)$ .

For the query  $Q = \{s \in S \mid \exists d \in D \ Pred(s, d)\}$ , we replace s with two position variables sl and sr which denote both ends of the region. Similarly, we define dl and dr. We transform Pred(s, d) to the PPRED-like expression Pred'(sl, sr, dl, dr) with free variables sl, sr, dl, dr. We replace the clauses  $x + const \leq y$  with SOME t t HAS ANY AND ordered(x,t) AND disteq(x,t,const) AND

ordered(t,y), where disteq(p,q,d) returns true if and only if the distance between p and q is exactly d tokens. It is easy to show that disteq is a positive predicate. We transform similarly, the other types of clauses in *Pred*. Then,  $S' \equiv S'(sl, sr)$  AND SOME dl SOME dr D'(dl, dr) AND Pred'(sl, sr, dl, dr).  $\Box$ 

For example, PPRED can represent the query from Theorem 3 as SOME sl SOME sr SOME tl SOME tr SOME ul SOME ur sl HAS ANY AND sr HAS ANY AND tl HAS ANY AND tr HAS ANY AND ul HAS ANY AND ur HAS ANY AND sameS(sl, sr) AND sameT(tl, tr) AND sameU(ul, ur) AND ordered(sl, tl, tr, ul, ur, sr).

Besides TRAS, there has also been a significant amount of work on using relational databases to store inverted lists, and in translating keyword queries to SQL [11, 18, 23, 32, 33, 43]; however, they do not study the completeness of languages and do not develop specialized one-pass query evaluation algorithms for structured full-text predicates.

# 8 Conclusion

We presented a simple, yet powerful formalization of full-text search languages as a basis for studying expressiveness and efficiency. We believe that this work is an important first step for full-text search much like the relational model laid the foundation of extensive database research. We are planning to add new full-text primitives such as stemming, thesaurus and stop-words. We would also like to explore how our formalization in terms of the relational model enables the joint optimization of structured and full-text queries. Finally, we want to study the complexity implications of scoring and top-k techniques [10, 17, 27, 36].

# References

- [1] S. Amer-Yahia, C. Botev, J. Robie, J. Shanmugasundaram. TeXQuery: A Full-Text Search Extension to XQuery. http://www.cs.cornell.edu/database/TeXQuery/.
- [2] S. Amer-Yahia, C. Botev, J. Shanmugasundaram. TeXQuery: A Full-Text Search Extension to XQuery. WWW 2004.
- [3] R. Baeza-Yates, B. Ribiero-Neto. Modern Information Retrieval. Addison-Wesley, 1999.
- [4] G. Bhalotia, A. Hulgeri, C. Nakhe, S. Chakrabarti, S. Sudarshan. Keyword Searching and Browsing in Databases using BANKS. ICDE 2002.
- [5] C. Clarke, G. Cormack, F. Burkowski. An Algebra for Structured Text Search and a Framework for its Implementation. Comput. J. 38(1): 43-56 (1995)
- [6] J. M. Bremer, M. Gertz. XQuery/IR: Integrating XML Document and Data Retrieval. WebDB 2002.
- [7] E. W. Brown. Fast Evaluation of Structured Queries for Information Retrieval. SIGIR 1995.
- [8] A. Chandra, P. Merlin Optimal Implementation of Conjunctive Queries in Relational Databases. STOC 1977.
- [9] A. Chandra, D. Harel. Structure and Complexity of Relational Queries. FOCS 1980.
- [10] S. Chaudhuri, L. Gravano. Evaluating Top-k Selection Queries. In Proc. of 25th VLDB Conf.
- [11] T. T. Chinenyanga, N. Kushmerick. Expressive and Efficient Ranked Querying of XML Data. WebDB 2001.
- [12] E. F. Codd. A Relational Model of Data for Large Shared Data Banks. Commun. ACM 13(6): 377-387 (1970).

- [13] E.F. Codd. Relational Completeness of Database Sublanguages. In R. Rustin (ed.), Database Systems, Prentice-Hall, 1972.
- [14] W.W. Cohen. Integration of Heterogeneous Databases Without Common Domains Using Queries Based on Textual Similarity. SIGMOD 1998.
- [15] S. Cohen et al. XSEarch: A Semantic Search Engine for XML. VLDB 2003.
- [16] M. P. Consens, T. Milo. Algebras for Querying Text Regions: Expressive Power and Optimization. J. Comput. Syst. Sci. 57(3): 272-288 (1998)
- [17] R. Fagin, R. Kumar, D. Sivakumar. Efficient Similarity Search and Classification Via Rank Aggregation. SIG-MOD 2003.
- [18] D. Florescu, D. Kossmann, I. Manolescu. Integrating Keyword Search into XML Query Processing. WWW 2000.
- [19] N. Fuhr, K. Grossjohann. XIRQL: An Extension of XQL for Information Retrieval. SIGIR 2000.
- [20] N. Fuhr, T. Rölleke. A Probabilistic Relational Algebra for the Integration of Information Retrieval and Database Systems. ACM TOIS 15(1), 1997.
- [21] Y. Hayashi, J. Tomita, G. Kikui. Searching Text-rich XML Documents with Relevance Ranking. SIGIR Workshop on XML and Information Retrieval, 2000.
- [22] L. Guo, F. Shao, C. Botev, J. Shanmugasundaram. XRANK: Ranked Keyword Search over XML Documents. SIGMOD 2003.
- [23] V. Hristidis, L. Gravano, Y. Papakonstantinou. Efficient IR-Style Keyword Search over Relational Databases. VLDB 2003.
- [24] N. Immerman. Relational Queries Computable in Polynomial Time Information and Control. 68(1-3): 86-104 (1986).
- [25] Initiative for the Evaluation of XML Retrieval. http://www.is.informatik.uni-duisburg.de/projects/inex03/.
- [26] J. Jaakkola, P. Kilpelinen. Nested Text-Region Algebra Report C-1999-2, Dept. of Computer Science, University of Helsinki, January 1999
- [27] C. Li, K. Chang, I. Ilyas, S. Song. Query Algebra and Optimization for Relational Top-k Queries. SIGMOD 2005
- [28] Library of Congress. http://lcweb.loc.gov/crsinfo/xml/.
- [29] S.-H. Myaeng, D.-H. Jang, M.-S. Kim, Z.-C. Zhoo. A Flexible Model for Retrieval of SGML Documents. SIGIR 1998.
- [30] G. Navarro, R. Baeza-Yates. Proximal Nodes: a Model to Query Document Databases by Content and Structure. ACM Trans. Inf. Syst., 15(4), 1997.
- [31] G. Salton. Automatic Text Processing: The Transformation, Analysis and Retrieval of Information by Computer. Addison Wesley, 1989.
- [32] J. Melton, A. Eisenberg. SQL Multimedia and Application Packages (SQL/MM). SIGMOD Record 30(4), 2001.
- [33] A. Salminen. A Relational Model for Unstructured Documents. SIGIR 1987.
- [34] A. Salminen, F. Tompa. PAT Expressions: an Algebra for Text Search. Acta Linguistica Hungar. 41 (1-4), 1992
- [35] G. Salton, M. J. McGill. Introduction to Modern Information Retrieval. McGraw-Hill, 1983.
- [36] M. Theobald, G. Weikum, R. Schenkel. Top-k Query Evaluation with probabilistic guarantees. In Proc. of VLDB 2004.

- [37] A. Theobald, G. Weikum. The Index-Based XXL Search Engine for Querying XML Data with Relevance Ranking. EDBT 2002.
- [38] I. Witten, A. Moffat, and T. Bell. "Managing Gigabytes: Compressing and Indexing Documents and Images". Morgan Kaufmann Publishing, 1999.
- [39] The World Wide Web Consortium. XQuery 1.0: An XML Query Language. W3C Working Draft. http://www.w3.org/TR/xquery/.
- [40] The World Wide Web Consortium. XQuery and XPath Full-Text Use Cases. W3C Working Draft. http://www.w3.org/TR/xmlquery-full-text-use-cases/.
- [41] M. Vardi. The Complexity of Relational Query Languages. STOC 1982.
- [42] M. Young-Lai, F. Tompa. One-pass Evaluation of Region Algebra Expressions. Inf. Syst., 28(3), 2003.
- [43] C. Zhang, J. Naughton, D. DeWitt, Q. Luo, G. Lohman. On Supporting Containment Queries in Relational Database Management Systems. SIGMOD 2001.
- [44] E. Zimanyi. Query Evaluations in Probabilistic Relational Databases. Theoretical Computer Science, 1997.

# A Proofs of Theorems

#### Theorem 1: Equivalence of the Full-Text Calculus and Algebra

**Lemma 1.** For every full-text algebra expression that only uses position-based predicates from the set Preds, there exists an equivalent full-text calculus expression that only uses position-based predicates from the same set Preds.

*Proof Sketch:* We will prove that for every algebra expression AlgExpr, which evaluates to a relation  $R(CNode, att_1, att_2, ..., att_k)$ ,  $k \ge 0$ , there exists a calculus query expression  $CalcExpr(n, p_1, ..., p_k)$  with free variables  $\{n, p_1, ..., p_k\}$ , such that  $\{(n, p_1, ..., p_k) \mid SearchContext(n) \land hasPos(n, p_1) \land ... \land hasPos(n, p_k) \land CalcExpr(n, p_1, ..., p_k)\} = R.$ 

The proof is by induction on the structure of AlgExpr.

- If AlgExpr =SearchContext, then  $CalcExpr(n) = (\exists p \ hasPos(n,p) \land hasPos(n,p)) \lor \neg(\exists p \ hasPos(n,p) \land hasPos(n,p))$ . CalcExpr(n) is always true; therefore,  $\{n \mid SearchContext(n) \land CalcExpr(n)\}$  is equal to the full-text relation SearchContext by its definition.
- If AlgExpr = HasPos, then CalcExpr(n, p<sub>1</sub>) = hasPos(n, p<sub>1</sub>), i.e. {(n, p<sub>1</sub>) | SearchContext(n)∧ hasPos(n, p<sub>1</sub>)} is equal to the full-text relation HasPos by its definition.
- If AlgExpr = R<sub>token</sub>, then CalcExpr(n) = hasToken(p,' token'). {(n, p<sub>1</sub>) | SearchContext(n)∧ hasPos(n, p<sub>1</sub>) ∧ hasToken(p<sub>1</sub>,' token')} is equal to the full-text relation R<sub>token</sub> by its definition.
- If  $AlgExpr = \pi_{\text{CNode,att}_1,...,\text{att}_i}(\text{AlgExpr}')$ , where AlgExpr' is a full-text algebra expression whose equivalent calculus query expression is  $CalcExpr'(n, p_1, ..., p_m)$  and AlgExpr' evaluates to  $R'(CNode, att_1, att_2, ..., att_m)$ ,  $m \ge i$ , then  $CalcExpr(n, p_1, ..., p_i) = \exists p_{i+1} hasPos(n, p_{i+1}) \land ... \exists p_m hasPos(n, p_m) \land CalcExpr'(n, p_1, ..., p_m)$ .  $\{(n, p_1, ..., p_i) \mid SearchContext(n) \land \land j=1,...,i hasPos(n, p_j) \land CalcExpr'(n, p_1, ..., p_m)\} = \pi_{CNode,p_1,...,p_i}\{(n, p_1, ..., p_m) \mid SearchContext(n) \land \land j=1,...,m hasPos(n, p_j) \land CalcExpr'(n, p_1, ..., p_m)\} = \pi_{CNode,p_1,...,p_i}(R').$

- If  $AlgExpr = AlgExpr_1 \Join AlgExpr_2$ , where  $AlgExpr_1$  and  $AlgExpr_2$  are full-text algebra expressions that evaluate to  $R_i(CNode, att_1, ..., att_{m_i})$  for i = 1, 2, and their equivalent calculus query expressions are  $CalcExpr_i(n, p_1, ..., p_{m_i})$  for i = 1, 2, then  $CalcExpr(n, p_1, ..., p_{m_1+m_2}) = CalcExpr(n, p_1, ..., p_{m_1}) \land CalcExpr(n, p_{m_1+1}, ..., p_{m_1+m_2})$ .  $\{(n, p_1, ..., p_{m_1+m_2} \mid SearchContext(n) \land \land j=1,...,m_1+m_2 hasPos(n, p_j) \land CalcExpr(n, p_1, ..., p_{m_1}) \land CalcExpr(n, p_{m_1+1}, ..., p_{m_1+m_2}) = R_1 \Join R_2.$
- If  $AlgExpr = \sigma_{pred(att_1,...,att_m,c_1,...,c_q)}(Expr')$ , where Expr' is a full-text algebra expression that evaluates to the relaton R' and the equivalent calculus query expression is  $CalcExpr'(n, p_1, ..., p_k)$ , then  $CalcExpr(n, p_1, ..., p_k) = CalcExpr'(n, p_1, ..., p_k) \wedge pred(att_1, ..., att_m, c_1, ..., c_q)$ .  $\{(n, p_1, ..., p_k) \mid SearchContext(n) \wedge \bigwedge_{j=1,...,k} hasPos(n, p_j) \wedge CalcExpr'(n, p_1, ..., p_k) \wedge pred(att_1, ..., att_m, c_1, ..., c_q)\} = \sigma_{pred(att_1, ..., att_m, c_1, ..., c_q)} R'.$
- Let  $AlgExpr = AlgExpr_1 \cup AlgExpr_2$ , where  $AlgExpr_1$  and  $AlgExpr_2$  are full-text algebra expressions that evaluate to  $R_i$  for i = 1, 2 and their equivalent calculus query expressions are  $CalcExpr_i(n, p_1, ..., p_k)$  for i = 1, 2, then  $CalcExpr(n, p_1, ..., p_k) = CalcExpr_1(n, p_1, ..., p_k) \lor CalcExpr_2(n, p_1, ..., p_k)$ .  $\{(n, p_1, ..., p_k) \mid SearchContext(n) \land \bigwedge_{j=1,...,k} hasPos(n, p_j) \land (CalcExpr_1(n, p_1, ..., p_k) \lor CalcExpr_2(n, p_$
- Let  $AlgExpr = AlgExpr_1 \cap AlgExpr_2$ , where  $AlgExpr_1$  and  $AlgExpr_2$  are full-text algebra expressions that evaluate to  $R_i$  for i = 1, 2 and their equivalent calculus query expressions are  $CalcExpr_i(n, p_1, ..., p_k)$  for i = 1, 2, then  $CalcExpr(n, p_1, ..., p_k) = CalcExpr_1(n, p_1, ..., p_k) \land CalcExpr_2(n, p_1, ..., p_k)$ .  $\{(n, p_1, ..., p_k) \mid SearchContext(n) \land \bigwedge_{j=1,...,k} hasPos(n, p_j) \land (CalcExpr_1(n, p_1, ..., p_k) \land CalcExpr_2(n, p_$
- Let  $AlgExpr = AlgExpr_1 AlgExpr_2$ , where  $AlgExpr_1$  and  $AlgExpr_2$  are full-text algebra expressions that evaluate to  $R_i$  for i = 1, 2 and their equivalent calculus query expressions are  $CalcExpr_i(n, p_1, ..., p_k)$  for i = 1, 2, then  $CalcExpr(n, p_1, ... p_k) = CalcExpr_1(n, p_1, ... p_k) \land \neg CalcExpr_2(n, p_1, ... p_k)$ .  $\{(n, p_1, ..., p_k) | SearchContext(n) \land \bigwedge_{j=1,...,k} hasPos(n, p_j) \land (CalcExpr_1(n, p_1, ... p_k) \land \neg CalcExpr_2(n, p_1, ... p_k) \rangle = R_1 - R_2.$

This completes the structural induction. The requirement that full- text algebra queries evaluate to a relation with a single CNode attribute ensures that the corresponding CalcExpr expression will have only one free variable - n. Therefore,  $\{n | SearchContext(n) \land CalcExpr(n)\}$  is a valid calculus query.  $\Box$ 

**Lemma 2.** For every full-text calculus expression that only uses position-based predicates from the set Preds, there exists an equivalent full-text algebra expression that only uses position-based predicates from the same set Preds.

*Proof Sketch:* We will prove that for every query calculus expression  $CalcExpr(n, p_1, ..., p_k)$  with free variables  $\{n, p_1, ..., p_k\}, k \ge 0$ , there exists an algebra expression AlgExpr, which evaluates to a relation  $R(CNode, att_1, att_2, ..., att_k)$ , such that  $\{(n, p_1, ..., p_k) \mid SearchContext(n) \land \bigwedge_{j=1,..,k} hasPos(n, p_j) \land CalcExpr(n, p_1, ..., p_k)\} = R.$ 

The proof is by induction on the structure of *CalcExpr*.

• If CalcExpr(n, p) = hasPos(n, p), then AlgExpr = HasPos. The proof of the equivalence is the same as the analogous case from Lemma 1.

- If CalcExpr(n, p) = hasToken(p, 'token'), then  $AlgExpr = R_{token}$ . The proof of the equivalence is the same as the analogous case from Lemma 1.
- If  $CalcExpr(n, p_1, ..., p_k) = pred(p_1, ..., p_k, c_1, ..., c_q)$ , then  $AlgExpr = \sigma_{pred(p_1, ..., p_k, c_1, ..., c_q)}$ (HasPos  $\bowtie ... \bowtie$  HasPos), where the number of joins is k. Obviously,  $R = \{(n, p_1, ..., p_k) \mid SearchContext(n) \land \bigwedge_{i=1,...,k} hasPos(n, p_i) \land pred(p_1, ..., p_k, c_1, ..., c_q)\}$ .
- If  $CalcExpr(n, p_1, ..., p_l, q'_1, ..., q'_m, q''_1, ..., q''_c) = CalcExpr_1(n, p_1, ..., p_l, q'_1, ..., q'_m) \wedge CalcExpr_2(n, p_1, ..., p_l, q''_1, ..., q''_c)$ , where k = l + m + c,  $CalcExpr_1$ , and  $CalcExpr_2$  are calculus query expressions with equivalent algebra expressions  $AlgExpr_1$  and  $AlgExpr_2$ , which evaluate to  $R_1(CNode, att_1, ..., att_k, att'_1, ..., att'_m)$  and  $R_2(CNode, att_1, ..., att_l, att''_1, ..., att''_c)$ , then  $AlgExpr = (AlgExpr_1 \Join \pi_{CNode,q'_1,...,q''_c}AlgExpr_2) \cap (\pi_{CNode,q'_1,...,q''_m}AlgExpr_1 \Join AlgExpr_2)$ .  $R = \{(n, p_1, ..., p_l, q'_1, ..., q''_m, q''_1, ..., q''_c) \mid (n, p_1, ..., p_l, q'_1, ..., q'_m) \in R_1 \land (n, p_1, ..., p_l, q''_1, ..., q''_c) \in R_2\} = \{(n, p_1, ..., p_l, q'_1, ..., q''_m, q''_1, ..., q''_c) \mid CalcExpr_1(n, p_1, ..., p_l, q'_1, ..., q'_m) \land CalcExpr_2(n, p_1, ..., p_l, q''_1, ..., q''_c)\}$ , which is exactly what we wnated to show.
- If  $CalcExpr(n, p_1, ..., p_l, q'_1, ..., q'_m, q''_1, ..., q''_c) = CalcExpr_1(n, p_1, ..., p_l, q'_1, ..., q'_m) \lor CalcExpr_2(n, p_1, ..., p_l, q''_1, ..., q''_c)$ , where k = l + m + c,  $CalcExpr_1$ , and  $CalcExpr_2$  are calculus query expressions with equivalent algebra expressions  $AlgExpr_1$  and  $AlgExpr_2$ , which evaluate to  $R_1(CNode, att_1, ..., att_k, att'_1, ..., att'_m)$  and  $R_2(CNode, att_1, ..., att_l, att''_1, ..., att''_c)$ , then  $AlgExpr = (AlgExpr_1 \Join \pi_{CNode,q''_1,...,q''_c}AlgExpr_2) \cup (\pi_{CNode,q'_1,...,q''_m}AlgExpr_1 \Join AlgExpr_2)$ .  $R = \{(n, p_1, ..., p_l, q'_1, ..., q''_m, q''_1, ..., q''_c) \mid (n, p_1, ..., p_l, q'_1, ..., q''_m) \in R_1 \lor (n, p_1, ..., p_l, q''_1, ..., q''_c) \in R_2\} = \{(n, p_1, ..., p_l, q'_1, ..., q''_m, q''_1, ..., q''_c) \mid CalcExpr_1(n, p_1, ..., p_l, q'_1, ..., q'_m) \lor$
- Let us consider the case  $CalcExpr(n, p_1, ..., p_k) = \neg CalcExpr'(n, p_1, ..., p_k)$ , where CalcExpr' is a calculus query expression that is equivalent to the algebra expression AlgExpr', which evaluates to  $R'(n, p_1, ..., p_k)$ . If k > 0, then  $AlgExpr = (HasPos \bowtie ... \bowtie HasPos) AlgExpr'$ , where the number of joins is k.  $R = \{(n, p_1, ..., p_k) \mid SearchContext(n) \land \bigwedge_{i=1,...,k} hasPos(n, p_i) \land \neg CalcExpr'(n, p_1, ..., p_k)\}$ , which is what we wanted to show.

If k = 0, then AlgExpr = SearchContext - AlgExpr' and  $R = \{n \mid SearchContext(n) \land SearchContext(n) \land \neg CalcExpr'(n)\}$ 

- If  $CalcExpr(n, p_1, ..., p_k) = \exists p_{k+1} hasNode(n, p_{k+1}) \land CalcExpr'(n, p_1, ..., p_{k+1})$ , where CalcExpr' is a calculus query expression that is equivalent to the algebra expression AlgExpr', which evaluates to R', then  $AlgExpr = \pi_{CNode,p_1,...,p_k} \mathbb{R}'$  and  $R = \{(n, p_1, ..., p_k) \mid SearchContext(n) \land \exists p_{k+1} (n, p_1, ..., p_{k+1}) \in \mathbb{R}'\} = \{(n, p_1, ..., p_k) \mid SearchContext(n) \land \exists p_{k+1} CalcExpr'(n, p_1, ..., p_{k+1})\}.$
- Let  $CalcExpr(n, p_1, ..., p_k) = \forall p_{k+1} hasNode(n, p_{k+1}) \Rightarrow CalcExpr'(n, p_1, ..., p_{k+1})$ , where CalcExpr' is a calculus query expression that is equivalent to the algebra expression AlgExpr'. We use the equation  $CalcExpr(n, p_1, ..., p_k) = \neg \exists p_{k+1} \neg CalcExpr'(n, p_1, ..., p_{k+1})$  and apply the previous case..

For every calculus query, its query expression has only one free variable, n, therefore the equivalent algebra query evaluates to a relation that contains a single column, CNode. Therfore, it is a valid algebra query.  $\Box$ 

The above two Leammas prove the equivalence of the full-text calculus and algebra.

#### Theorem 5: Completeness of BOOL when T is finite

*Proof Sketch:* Let  $F = \{n \mid SearchContext(n) \land P(n)\}$  be a calculus query expression. We will prove that there exists an equivalent *Query* expression E in BOOL. Without loss of generality, we assume that every quantified variable in F has a unique name. Let these position variable names be  $p_1, p_2, ..., p_m$ .

We first normalize P(n) using the sequence of equivalence transformations presented below.

- 1. (Sink Negations) Move all negations down to the predicates  $hasPos(n, p_i)$  and  $hasToken(p_i, t)$ . Replace any repetitive negations  $\neg \neg A$  with A. Invert quantifiers:  $\neg \exists p \ hasPos(n, p) \land A$  is replaced with  $\forall p \ hasPos(n, p) \Rightarrow \neg A$  and  $\neg \forall p \ hasPos(n, p) \Rightarrow A$  is replaced with  $\exists p \ hasPos(n, p) \land \neg A$ .
- 2. (Group) Move every expression of the form hasToken(p<sub>i</sub>,t) and ¬hasToken(p<sub>i</sub>,t) out of the scope of any quantifier over a variable different from p<sub>i</sub>. This is possible because hasToken is applied on only one position variable. Formally, the transformation is a repeated application of Qp<sub>j</sub> A ∘ B ↦ B ∘ Qp<sub>j</sub> A where Q ∈ {∃, ∀}, ∘ ∈ {∧, ∨}, and B has no free variable p<sub>j</sub>. Use the commutativity of ∧ and ∨ to group the above predicate expressions next to each other and right after hasPos(n, p<sub>i</sub>). We get a propositional formula with propositions of the form Q<sub>i</sub>p<sub>i</sub> A<sub>i</sub>(n, p<sub>i</sub>) where Q<sub>i</sub> ∈ {∃, ∀}.
- 3. (*Remove universal quantification*) Remove any universal quantifiers by replacing  $\forall p_i \ hasPos(n, p_i) \Rightarrow X \ with \neg \exists p_i \ hasPos(n, p_i) \land \neg X$ . We get a propositional formula over propositions of the form  $\exists p_i \ hasPos(n, p_i) \land B_i(n, p_i)$ .
- 4. (Local DNF) Convert each  $B_i(n, p_i)$  to DNF.
- 5. (Split) Replace ∃p hasPos(n, p) ∧ (X(n, p) ∨ Y(n, p)) with (∃p' hasPos(n, p') ∧ X(n, p')) ∨ (∃p'' hasPos(n, p'') ∧ Y(n, p'')) to ∃p<sub>i</sub> hasPos(n, p<sub>i</sub>) ∧ B<sub>i</sub>(n, p<sub>i</sub>) for every disjunct in B<sub>i</sub>(n, p<sub>i</sub>). Let the new position variables be q<sub>1</sub>, ..., q<sub>k</sub>. We get a propositional formula over propositions of the form ∃q<sub>j</sub> hasPos(n, q<sub>j</sub>) ∧ C<sub>j</sub>(n, q<sub>j</sub>) where C<sub>j</sub> is a conjunction.
- 6. (*Global DNF*) Consider F to be a propositional formula over propositions of the form  $\exists q_j has Pos(n, q_j) \land C_j(n, q_j)$ . Convert it to a DNF.

We define QE(F) for a calculus query expression F as the equivalent query in BOOL.

We observe that after the normalization  $F = \{n \mid SearchContext(n) \land (\bigvee_i \bigwedge_j D_{i,j})\} = \bigcup_i \bigcap_j \{n \mid SearchContext(n) \land D_{i,j}\}$ , where each  $D_{i,j}$  is either of the form  $\exists q \; hasPos(n,p) \land C(n,q)$  or of the form  $\neg \exists q \; hasPos(n,p) \land C(n,q)$ , as in step GlobalDNF from the normalization. Therefore, F can be decomposed into the calculus expressions  $F_{i,j} = \{n \mid SearchContext(n) \land D_{i,j}\}$  and it is not difficult to see that  $QE(F) = (QE(F_{1,1}) \text{ AND } \dots \text{ AND } QE(F_{1,r_1})) \text{ OR } \dots \text{ OR } (QE(F_{s,1}) \text{ AND } \dots \text{ AND } QE(F_{s,r_s}))$ . Thus, we can focus only on converting each  $F_{i,j}$ .

As seen above, each  $F_{i,j}$  is of the form  $\exists p \ hasPos(n,p) \land \bigwedge_r H_r(n,p)$  or of the form  $\neg \exists p \ hasPos(n,p) \land \bigwedge_r H_r(n,p)$ , where  $H_r(n,p)$  is hasToken(p,t) or  $\neg hasToken(p,t)$ . In either case, we can consider there are no duplicates among  $H_r(n,p)$ ; otherwise, we can simply eliminate them.

Let us first consider the case where  $F_{i,j} = \exists p \ has Pos(n,p) \land \bigwedge_t H_t(n,p)$ .

• If there exists  $r_1$  and  $r_2$  such that  $H_{r_1}(n, p) = hasToken(p, t_1)$ ,  $H_{r_2}(n, p) = hasToken(p, t_2)$ , and  $t_1 \neq t_2$ , then the condition "one token per position" (Section 2.2) is violated. Therefore,  $F_{i,j}$  is the empty set.  $QE(F_{i,j}) = ANY AND NOT(t_1OR...ORt_c)$ ), where  $\mathcal{T} = \{t_1, ..., t_c\}$  is the set of all tokens. Intuitively, this query returns the empty set because it requires the result nodes to contain a token that is not in  $\mathcal{T}$ , which is impossible.

- If there exists  $r_1$  and  $r_2$  such that  $H_{r_1}(n,p) = hasToken(p,t)$  and  $H_{r_2}(n,p) = \neg hasToken(p,t)$ then this is an obvious contradiction and  $F_{i,j}$  is the empty set. We define  $QE(F_{i,j}) = ANY$  AND NOT  $(t_1OR...ORt_c)$  ) as above.
- Let there exists r<sub>1</sub> and there does not exist r<sub>2</sub> such that H<sub>r1</sub>(n, p) = hasToken(p, t) and H<sub>r2</sub>(n, p) = ¬hasToken(p, t). Then we can ignore any H<sub>r</sub>(n, p) which contains ¬hasToken(p, t') for some token t' ≠ t. The latter are trivially satisfied. In this case, F<sub>i,j</sub> = {n | SearchContext(n) ∧ ∃p hasPos(n, p) ∧ hasToken(p, t)}, which is exactly the semantics for QE(F<sub>i,j</sub>) = t.
- The last case is  $F_{i,j} = \{n \mid SearchContext(n) \land \exists p \ hasPos(n,p) \land \neg hasToken(p,t_{i_1}) \land \\ \dots \land \neg hasToken(p,t_{i_v}).$  This expression can be interpreted as the condition that n contains a token from the complement  $\{t_{j_1}, ..., t_{j_u}\}$  of  $\{t_{i_1}, ..., t_{i_v}\}$  with regards to the set  $\mathcal{T} : \{t_{j_1}, ..., t_{j_u}\} = \mathcal{T} \{t_{i_1}, ..., t_{i_v}\}$ . Due to the finiteness of  $\mathcal{T}$ ,  $F_{i,j} = \{n \mid SearchContext(n) \land \exists p \ hasPos(n,p) \land (hasToken(p,t_{j_1}) \lor ... \lor hasToken(p,t_{j_u}))\} = \bigcup_r \{n \mid SearchContext(n) \land \exists p \ hasPos(n,p) \land hasToken(p,t_{j_r})\}$ . The latter is trivially equivalent to the query  $QE(F_{i,j}) = t_{j_1} \ OR \ \ldots \ OR \ t_{j_u}$ .

In case  $F_{i,j} = \neg \exists p \ has Pos(n,p) \land \bigwedge_t H_t(n,p)$ , then  $QE(F_{i,j}) = \text{NOT} \ QE(\neg F_{i,j})$ , where  $\neg F_{i,j}$  is transformed as in the previous case.

# **Theorem 7: Completeness of COMP**

*Proof Sketch:* We will prove that every calculus query can be represented by a COMP query *CompQuery*. We use induction on the structure of the query expression  $CalcExpr(n, p_1, ..., p_k)$ .

- If CalcExpr(n, p) = hasPos(n, p), then CompQuery = p HAS ANY. This is equivalent to CalcExpr by definition.
- If CalcExpr(n, p) = hasToken(p, 'token'), then CompQuery = p HAS 'token'. This is equivalent to CalcExpr by definition.
- If  $CalcExpr(n, p_1, ..., p_k) = pred(p_1, ..., p_k, c_1, ..., c_q)$ , then  $CompQuery = pred(p_1, ..., p_k, c_1, ..., c_q)$ . This is equivalent to CalcExpr by definition.
- If CalcExpr(n, p<sub>1</sub>, ..., p<sub>l</sub>, q'<sub>1</sub>, ..., q'<sub>m</sub>, q''<sub>1</sub>, ..., q''<sub>c</sub>) = CalcExpr<sub>1</sub>(n, p<sub>1</sub>, ..., p<sub>l</sub>, q'<sub>1</sub>, ..., q'<sub>m</sub>)∧ CalcExpr<sub>2</sub>(n, p<sub>1</sub>, ..., p<sub>l</sub>, q''<sub>1</sub>, ..., q''<sub>c</sub>), where k = l + m + c, CalcExpr<sub>1</sub>, and CalcExpr<sub>2</sub> are calculus query expressions with equivalent COMP queries be CompQuery<sub>1</sub> and CompQuery<sub>2</sub>, then CompQuery = CompQuery<sub>1</sub> AND CompQuery<sub>2</sub>. This is equivalent to CalcExpr by definition.
- If CalcExpr(n, p<sub>1</sub>, ..., p<sub>l</sub>, q'<sub>1</sub>, ..., q'<sub>m</sub>, q''<sub>1</sub>, ..., q''<sub>c</sub>) = CalcExpr<sub>1</sub>(n, p<sub>1</sub>, ..., p<sub>l</sub>, q'<sub>1</sub>, ..., q'<sub>m</sub>)∨ CalcExpr<sub>2</sub>(n, p<sub>1</sub>, ..., p<sub>l</sub>, q''<sub>1</sub>, ..., q''<sub>c</sub>), where k = l + m + c, CalcExpr<sub>1</sub>, and CalcExpr<sub>2</sub> are calculus query expressions with equivalent COMP queries be CompQuery<sub>1</sub> and CompQuery<sub>2</sub>, then CompQuery = CompQuery<sub>1</sub> OR CompQuery<sub>2</sub>. This is equivalent to CalcExpr by definition.
- If  $CalcExpr(n, p_1, ..., p_k) = \neg CalcExpr'(n, p_1, ..., p_k)$ , where CalcExpr' is a calculus query expression that is equivalent to the COMP query CompQuery', then CompQuery = NOT CompQuery'. This is equivalent to CalcExpr by definition.
- If  $CalcExpr(n, p_1, ..., p_k) = \exists p_{k+1} hasNode(n, p_{k+1}) \land CalcExpr'(n, p_1, ..., p_{k+1})$ , where CalcExpr' is a calculus query expression that is equivalent to the COMP query CompQuery', then  $CompQuery = SOME \ p_{k+1}$  (CompQuery'). This is equivalent to CalcExpr by definition.

• If  $CalcExpr(n, p_1, ..., p_k) = \forall p_{k+1} \ hasNode(n, p_{k+1}) \Rightarrow CalcExpr'(n, p_1, ..., p_{k+1})$ , where CalcExpr' is a calculus query expression that is equivalent to the COMP query CompQuery', then  $CompQuery = \text{EVERY} \ p_{k+1}$  (CompQuery'). This is equivalent to CalcExpr by definition.  $\Box$