gamedesigninitiative at cornell university

Lecture 15

Perspective in 2D Games

Graphics Lectures

- Drawing Images
 - SpriteBatch interface
 - Coordinates and Transforms

bare minimum to draw graphics

side-scroller vs.

top down

- Drawing Perspective
 - Camera
 - Projections
- Drawing Primitives
 - Color and Textures
 - Polygons

necessary for

lighting & shadows



Take Away for Today

- What is the game "camera"?
 - How does it relate to screen space? Object space?
 - How does the camera work in a 2D game? 3D?
- How do we give 2D games depth?
 - Advantages, disadvantages of *orthographic view*
 - Advantages, disadvantages of axonometric view
- How does "tileability" affect art in games?

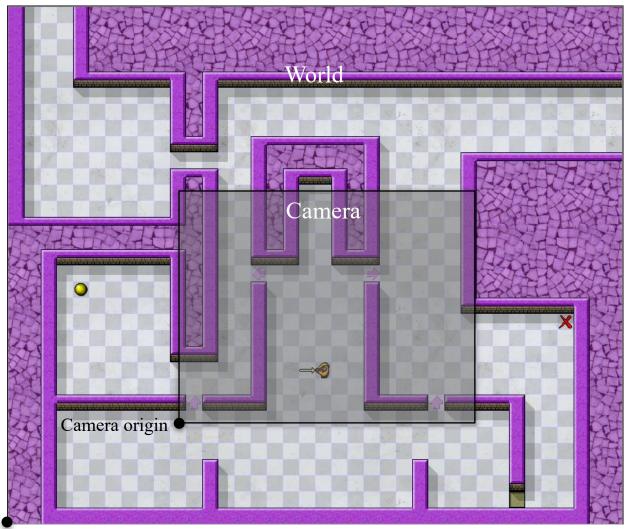


The Game Camera

- What makes a game 3-D?
 - Everything is shown on a 2-D screen (mostly)
- 3D game have a user controlled "camera"
 - Position camera to look at art from all sides
 - 3-D art has enough information to allow this
- CS/INFO 3152 limits you to a 2-D game
 - The game camera has a *fixed perspective*
 - You render all art to one visible side



Camera in 2D Games

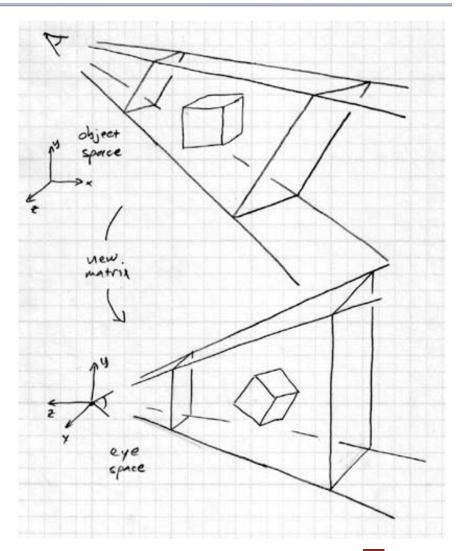


World origin



Specifying the Camera

- Camera is a coord space
 - Called "eye space"
 - Eye position at origin
- How to move camera?
 - Transforms again!
- Inverse of scrolling
 - Scrolling: move obj to eye
 - Camera: move eye to obj
 - Two matrices are *inverses*





Cameras in LibGDX

- LibGDX has a Camera class
 - Stores camera type, and eye location
 - We typically use OrthographicCamera
 - Define as size of screen, with origin at bottom
- Apply to SpriteBatch with setProjection()
 - Convert camera into a Matrix4 object
 - Use the combined field, not projection
 - See GameCanvas. java in Lab 2



Cameras in LibGDX

```
SpriteBatch batch = new SpriteBatch();
// Create a camera for the game window
Camera camera = new OrthogonalCamera(width,height);
// Set the camera in the SpriteBatch
Matrix4 matrix = camera.combined;
                                         Convert Camera to
                                          transform to use
batch.setProjectionMatrix(matrix);
// Ready to use SpriteBatch
batch.begin();
```



Cameras in LibGDX

OrthogonalCamera

- Used for all 2D games
 - Objects have 2d positions
 - Draws back-to-front
- Specify the *viewport*
 - The window size
 - The window origin
 - Move origin to scroll

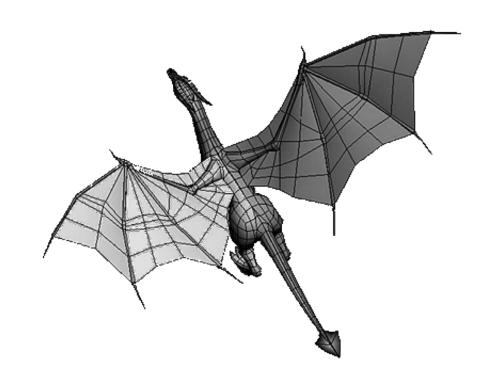
PerspectiveCamera

- Used for all 3D games
 - Objects have 3d positions
 - Draws a picture plane
- Specify eye coordinates
 - Eye origin
 - Looking direction
 - Up direction



Drawing for a Perspective

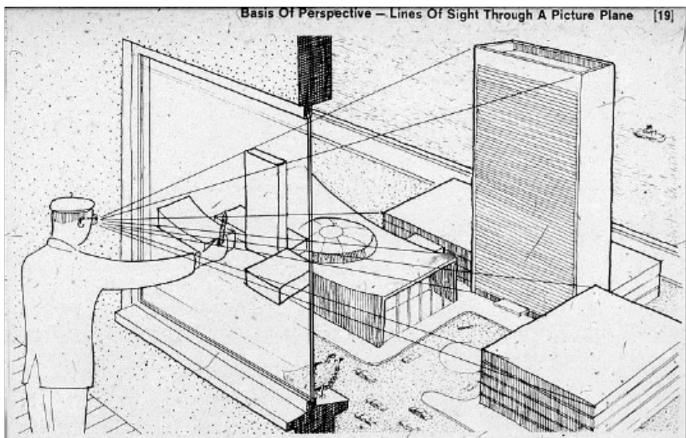
- 3D Models make it easy
 - Rotate model to position
 - Flatten to jpeg, tiff, etc...
- But 3D modeling is hard
 - Very technical programs
 - Cannot draw "by hand"
- How to draw perspective?
 - Artist "captures" camera
- Realism creates problems



. 1865 - HERRE HER 1861 - 1861

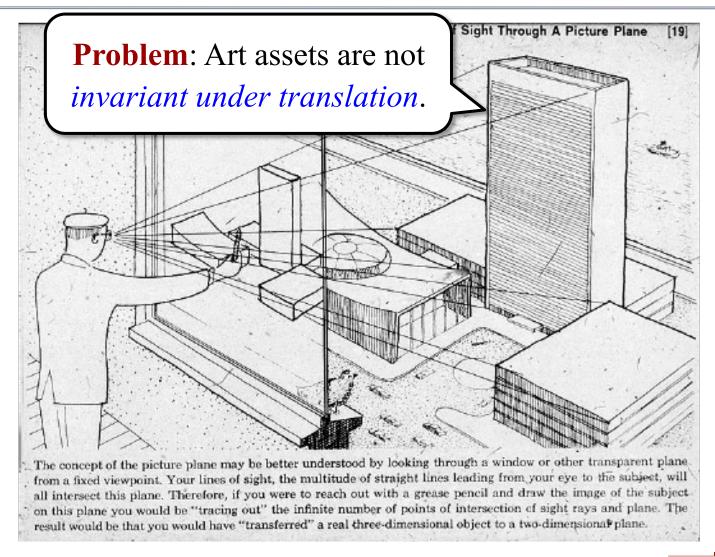


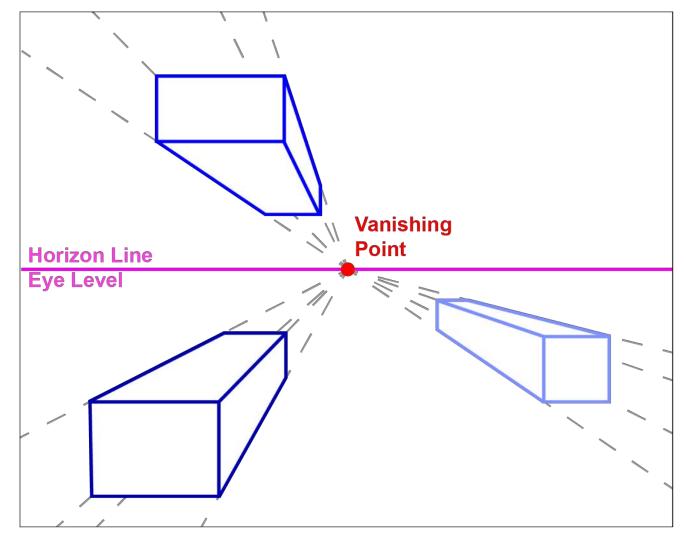
Plane Projection in Drawing



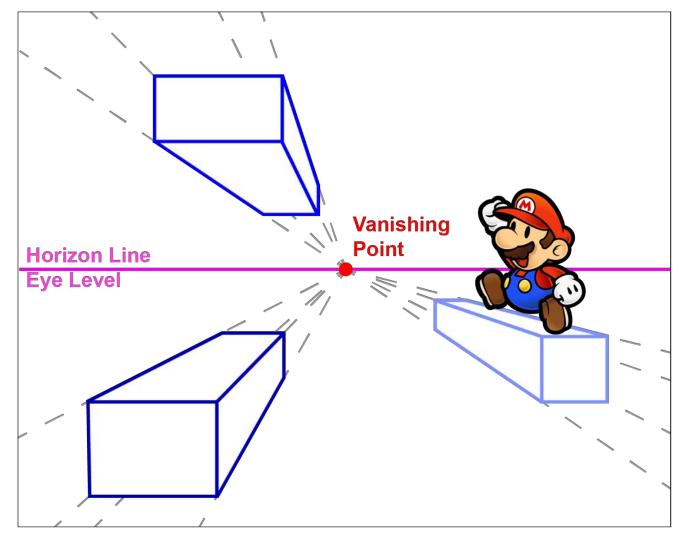
The concept of the picture plane may be better understood by looking through a window or other transparent plane, from a fixed viewpoint. Your lines of sight, the multitude of straight lines leading from your eye to the subject, will all intersect this plane. Therefore, if you were to reach out with a grease pencil and draw the image of the subject on this plane you would be "tracing out" the infinite number of points of intersection of sight rays and plane. The result would be that you would have "transferred" a real three-dimensional object to a two-dimensional plane.

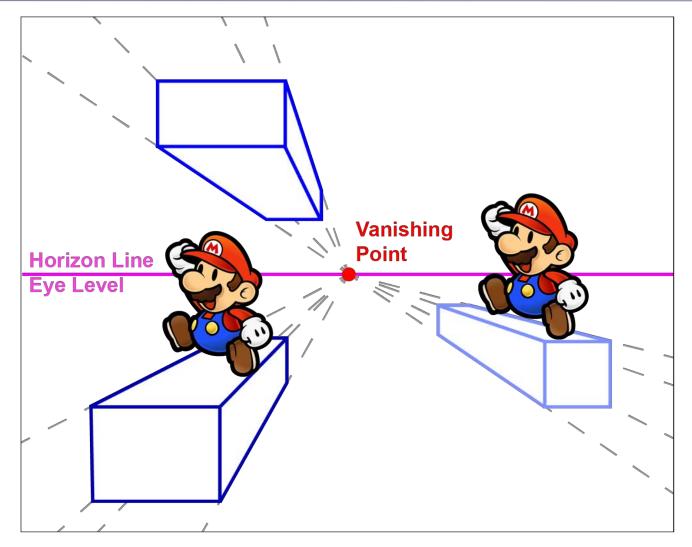
Plane Projection in Drawing

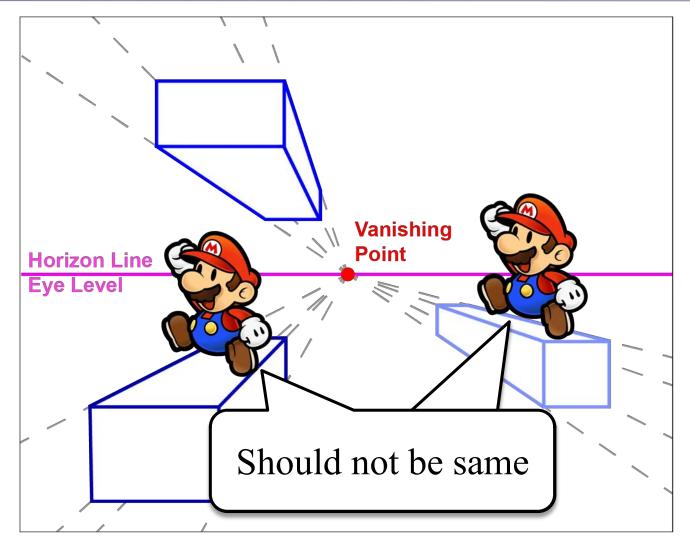




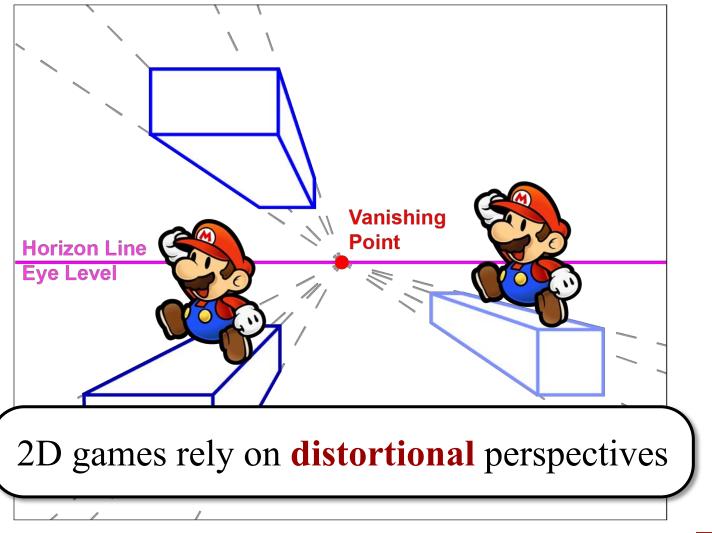












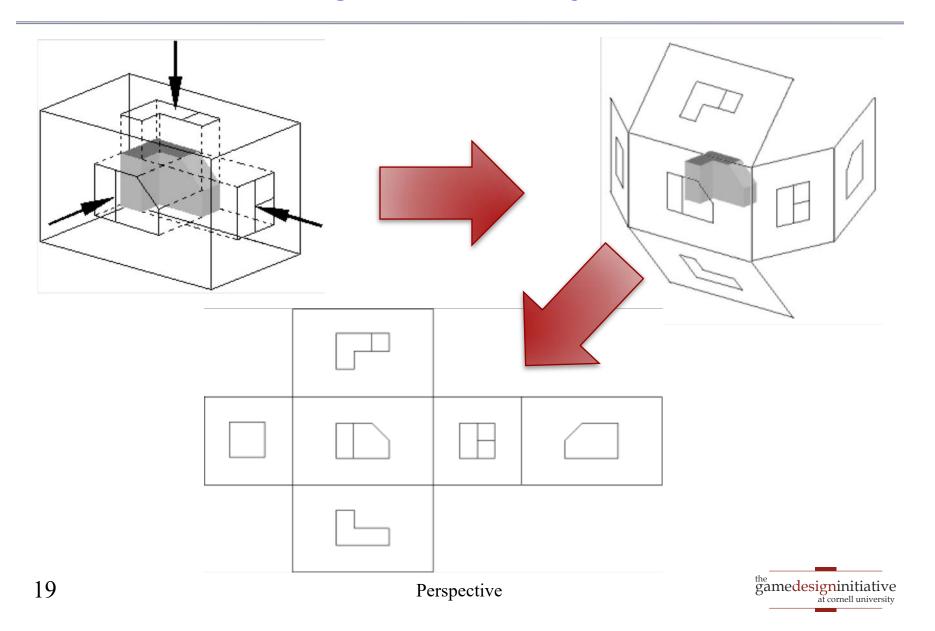
Orthographic Projection

- Project perpendicular to an axis
 - Top-down: perpendicular to z-axis
 - Side scrolling: perpendicular to y-axis
- Very easy to do artistically
 - Art objects are flat tiles
 - Layer tiles via compositing
- But enforces 2-D gameplay
 - 3rd dimension lost; cannot be seen
 - **Distorted**: All rays to eye are parallel



18

Orthographic Projection



Side-View: Braid





Top-Down: Hotline Miami





Top-Down: Gauntlet





Drawbacks of Orthographic Projection

- Top-down is extremely limiting
 - Can only see the top of the avatar
 - Hard to make interesting characters
 - Typically limited to platformers
- There little **no depth** to gameplay
 - At best can create gameplay *layers*
 - 3rd dimension is very discrete (2.5D)
 - Represent 3rd dimension with *parallax*



Parallax Scrolling


- Gives depth to orthographic projection
 - Objects in background have distance
 - Rate of scrolling depends on distance
- Implement with multiple background layers
 - Each layer scrolls at a different rate
 - See course website for sample code
- Often requires some degree of transparency
 - *Composite* front layers with back layers



Parallax Scrolling

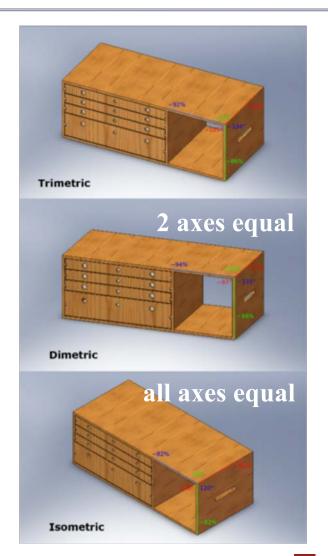


Parallax Scrolling



Axonometric Projection

- Off axis view of object
 - View along all 3-axes
- Once again: distorted
 - Not a true projection
 - No vanishing point
 - Axes are "foreshortened"
- Allows 3-D gameplay
 - "Cliffs" are visible
 - May also hide objects!

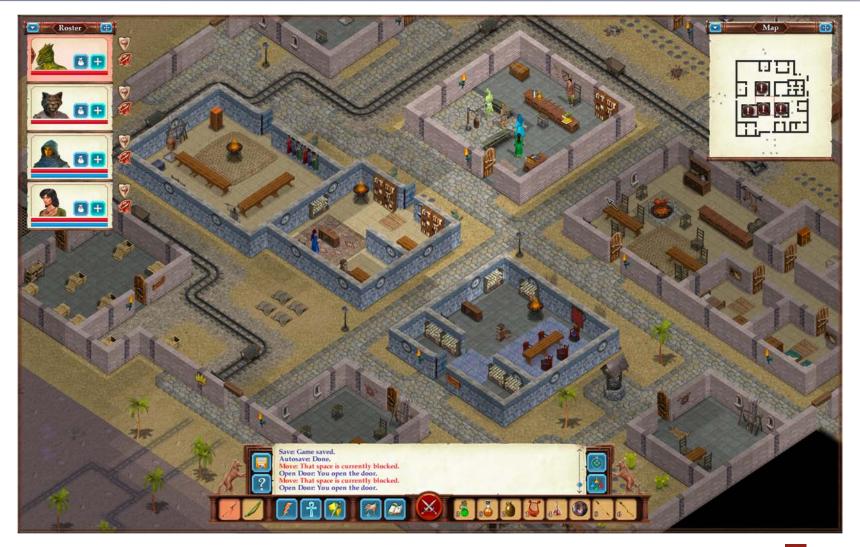




Axonometric Projection



Axonometric Projection





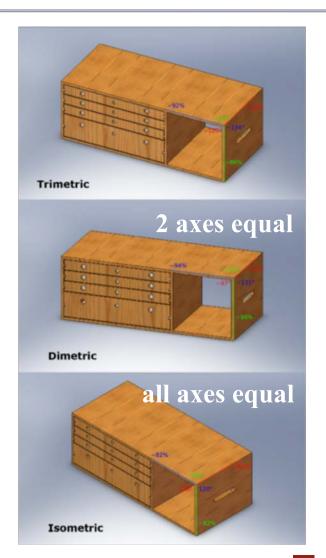
Projection Types

Isometric

- All axes are equal
- If need all dimensions
- Used in classic RPGs

Dimetric

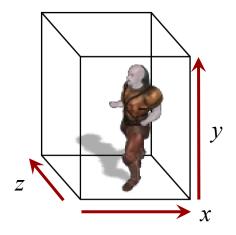
- z-axis is very short
- x, y axes are equal
- Orthographic+depth
- For aesthetic reasons only





Projection Geometry

- Axes relative to screen
 - z goes "into" the screen
 - x, y are in screen plane
- Axonometric coodinates
 - May not be "true" coords
 - "Meaning" of x, y, z?
- Orthographic substitutes
 - Side-scroller: *y* is height
 - Top-down: z is height



Isometric

z is "artificial" dimension

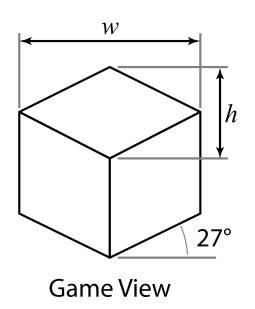


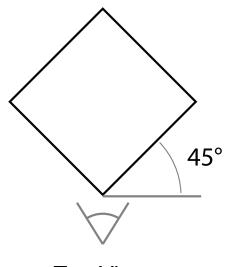
Isometric View

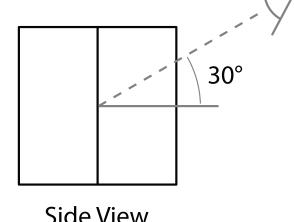
- x, y, z =Axonometric Coords
- x', y' =Screen Coordinates

$$x' = x - z$$

 $y' = y + \frac{1}{2}(x+z)$



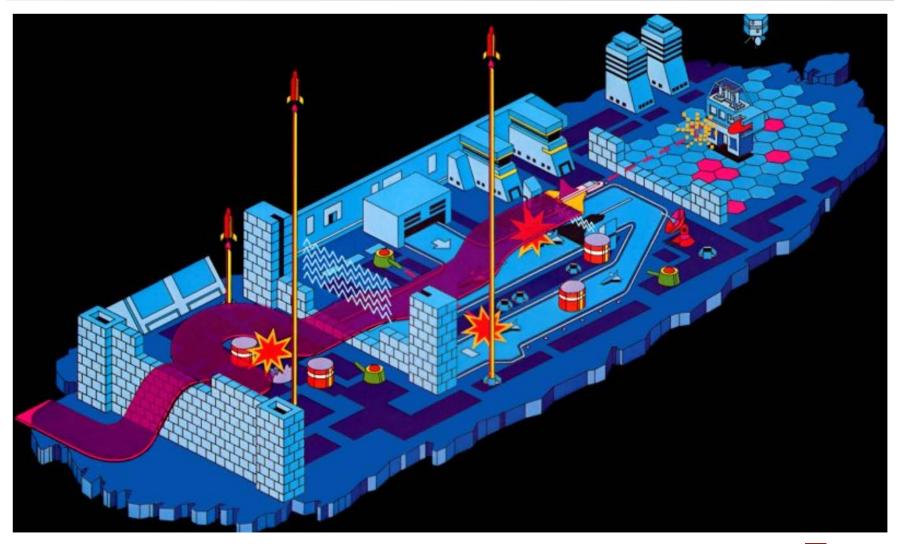




Top View



Isometric View: Zaxxon





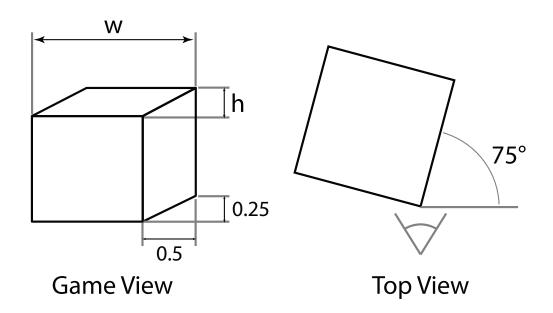
Dimetric View (Side-Depth)

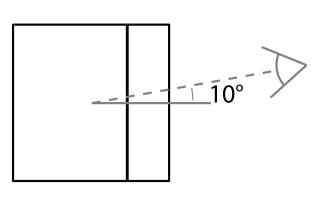
- x, y, z = Axonometric Coords
- x', y' =Screen Coordinates

$$x' = x + \frac{1}{2}(z)$$

 $y' = y + \frac{1}{4}(z)$

$$y' = y + \frac{1}{4}(z)$$





Side View



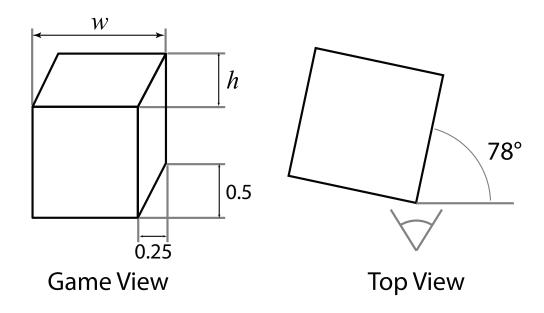
Dimetric View (Top-Depth)

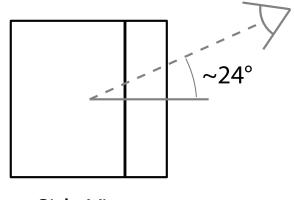
- x, y, z =Axonometric Coords
- x', y' =Screen Coordinates

$$x' = x + \frac{1}{4}(z)$$

 $y' = y + \frac{1}{2}(z)$

$$y' = y + \frac{1}{2}(z)$$





Side View



But Gameplay is Still Orthographic

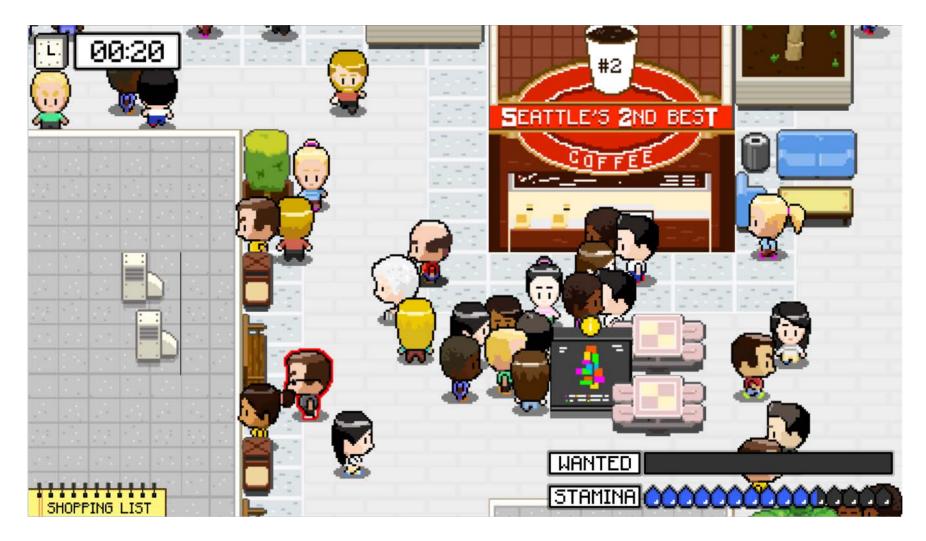




But Gameplay is Still Orthographic



Dimetric: Black Friday



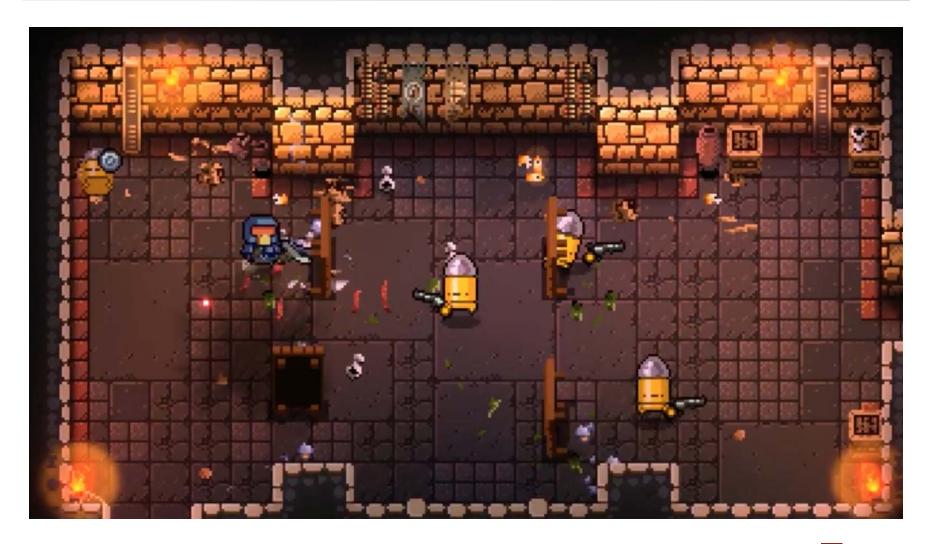


Dimetric: Black Friday





Dimetric: Enter the Gungeon





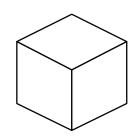
Dimetric: Enter the Gungeon

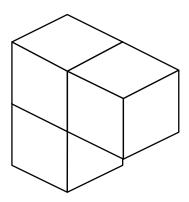




Drawing for Axonometric View

- Use boxes shown on slide
 - Tiling boxes is easy
 - Draw shape inside box
- Complex, large shapes?
 - Glue together boxes
 - Draw inside box group
- Objects need many angles
 - Transparency is tricky
 - Standard: 8 compass points
- Example: LakeHills.ai









Drawing for Axonometric View

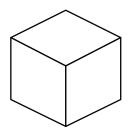
- Use boxes shown on slide
 - Tiling boxes is easy
 - Draw shape inside box
- Complex, large shapes?
 - Glue together boxes
 - Draw inside box group
- Objects need many angles
 - Transparency is tricky
 - Standard: 8 compass points
- Example: LakeHills.ai

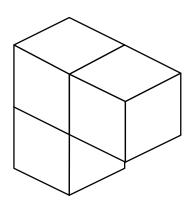











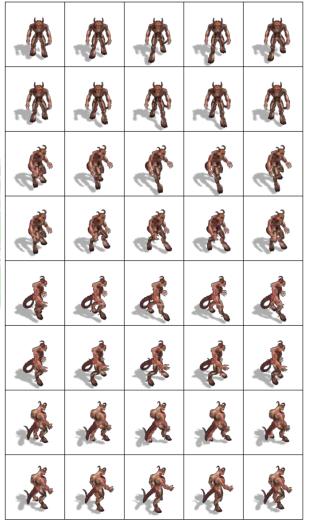




Isometric Walking Animation










Isometric Walking Animation



Which Style to Use?

Orthographic

Axonometric

- Advantages
 - Easy to make tiles
 - Easy to composite
- Disadvantages
 - Movement is 2D
 - Game feels flat
- Common in this class

- Advantages
 - Sort of easy to tile
 - Some 3-D movement
- Disadvantages
 - Harder to composite
 - Objects may be hidden
- Lot of work for artist



Combining the Perspectives





Combining the Perspectives





Summary

- Camera represents "eye space" coordinates
 - 3D games have arbitrary camera movement
 - 2D games are limited to scrolling movement
- 2-D art requires you chose a projection
 - Orthographic is easy, but limits gameplay
 - Axonometric has better gameplay, but harder to draw
- Axonmetric type depends on style of game
 - Isometric common to classic RPGs
 - Dimetric gives depth to traditional orthographic

