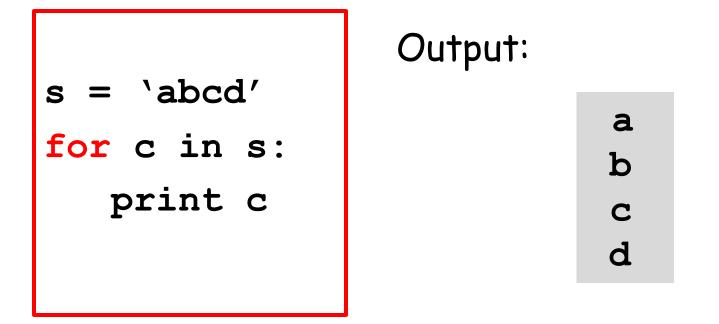
8. More on Iteration with For

Topics:

Using for with range Summation Computing Min's Functions and for-loops Graphical iteration





In this example, the "for-loop" variable is c. One at a time, it takes on the value of each character in s.

for-loop Mechanics

for <loop variable> in <string>:

Loop Body

If the string has length n, then the loop body is executed n times.

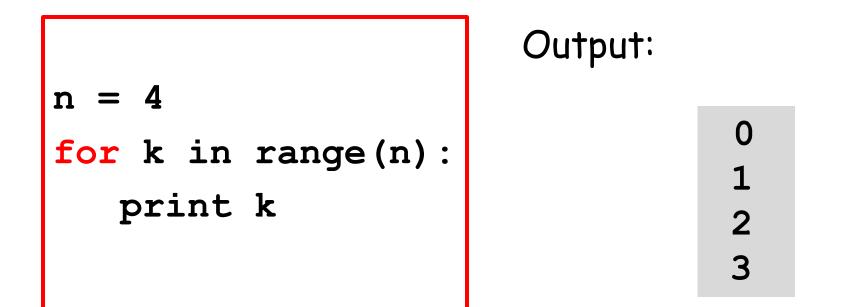
for-loop Mechanics

for x in y:

Loop Body

Let x = y[0] and then execute the loop body. Let x = y[1] and then execute the loop body. Let x = y[2] and then execute the loop body. etc Let x = y[n-1] and then execute the loop body.

More General Iteration with For-Loops



How does this work? What does range(n) mean?

Note the Similarities

n = 4
for k in range(n):
 print k

s = `abcd' for c in s: print c

Output:

Output:

a b c d

Summation is a Good Example

$$n = 4$$

$$s = 0$$

for k in range(n):

$$x = 2**k$$

$$s = s + x$$

print s



15

1 + 2 + 4 + 8 = 15

We are repeating something 4 times

for-loop Mechanics with range

for k in range(4):

Loop Body

Let $\mathbf{k} = 0$ and then execute the loop body. Let $\mathbf{k} = 1$ and then execute the loop body. Let $\mathbf{k} = 2$ and then execute the loop body. Let $\mathbf{k} = 3$ and then execute the loop body.

k is called the loop variable a.k.a. the count variable

Summation is a Good Example

n = 4	
s = 0	
<pre>for k in range(n):</pre>	
$\mathbf{x} = 2^{**}\mathbf{k}$	
s = s + x	
print s	



15

1 + 2 + 4 + 8 = 15

Let's Derive this Code. It's about adding up powers of two

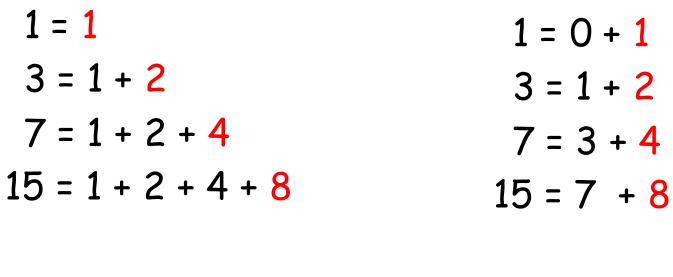
Summation: How Do We Do It?

Let's add up powers of 2...

And so on

Do we "start from scratch" each time we generate a new sum?

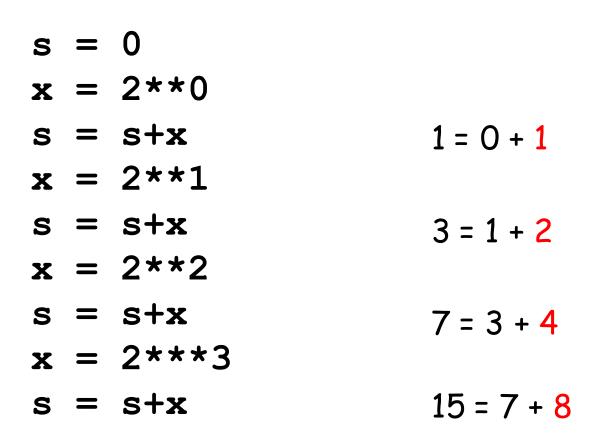
Let's add up powers of 2...

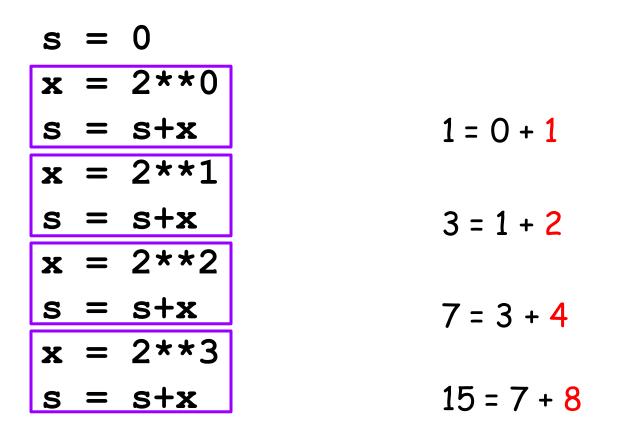


And so on

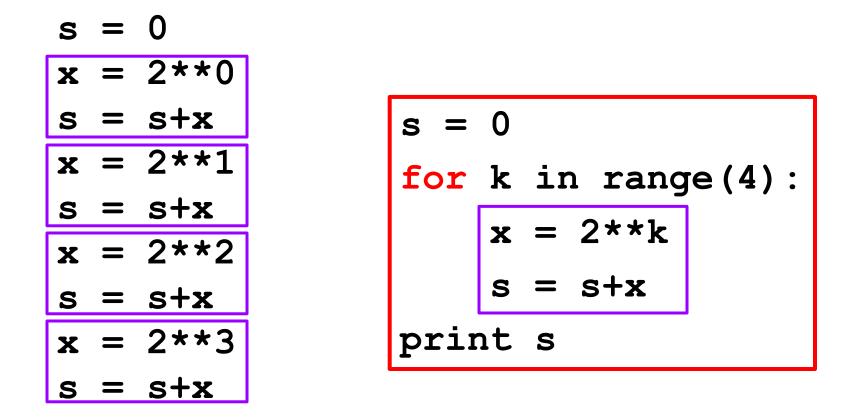
And so on

Nope! We keep a "running sum" into which we add powers of 2





Note the pattern



Let's step through the mechanics of this for-loop

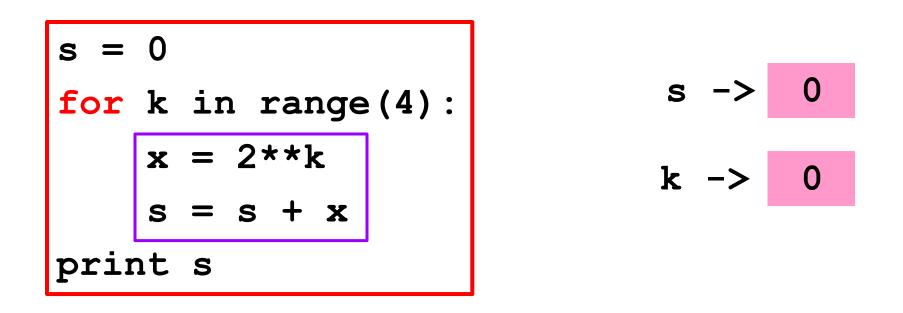
s = 0	
for k	<pre>in range(4):</pre>
x	= 2**k
S	= s + x
print	S

Initialize the running sum s.

s = 0	
<pre>for k in range(4):</pre>	s ->
x = 2**k	1- \
s = s + x	k ->
print s	

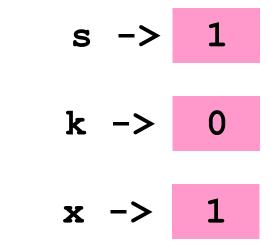
We enter the loop.

The loop variable k is set to zero



k<4 is true so we execute the loop body with that value of k.

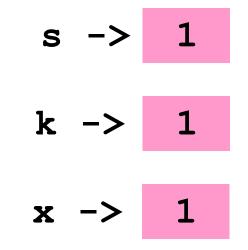
s =	0	
for	k	<pre>in range(4):</pre>
	x	= 2**k
	S	= s + x
prin	nt	S

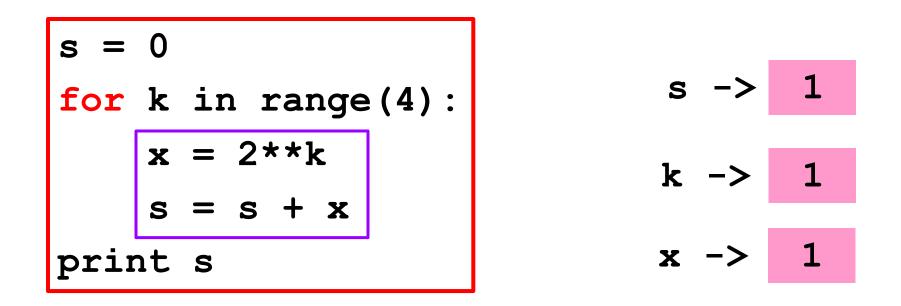


s = 0	
<pre>for k in range(4):</pre>	s -> 1
$\mathbf{x} = 2^{**}\mathbf{k}$	k -> 0
s = s + x	
print s	x -> 1

k is increased by 1

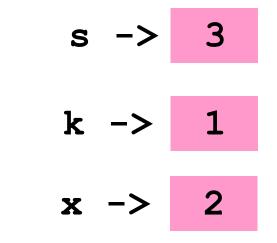
s = 0	
for k	in range(4):
x =	= 2**k
s =	= s + x
print s	5





k<4 is true so we execute the loop body with that value of k.

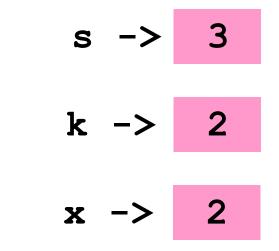
s =	0	
for	k	<pre>in range(4):</pre>
	x	= 2**k
	S	= s + x
prir	nt	S

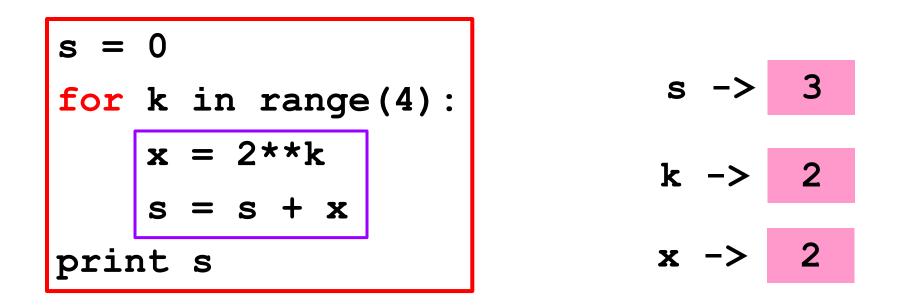


s = 0	
<pre>for k in range(4):</pre>	s -> 3
$\mathbf{x} = 2^{*}\mathbf{k}$	k -> 1
s = s + x	
print s	x -> 2

k is increased by 1

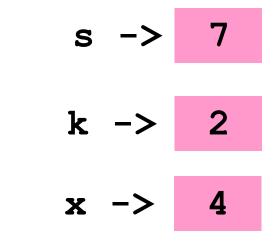
s = 0	
for k in range	(4):
$\mathbf{x} = 2^{*}\mathbf{k}$	
s = s + x	
print s	





k<4 is true so we execute the loop body
 with that value of k.</pre>

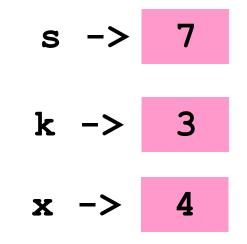
s =	0	
for	k	<pre>in range(4):</pre>
	x	= 2**k
	S	= s + x
prir	nt	S

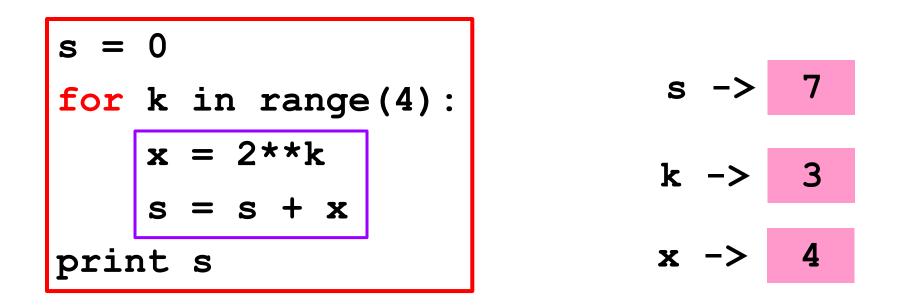


s = 0	
<pre>for k in range(4):</pre>	s -> 7
$\mathbf{x} = 2^{**}\mathbf{k}$	k -> 2
s = s + x	
print s	x -> 4

k is increased by 1

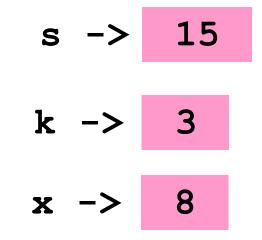
s = 0	
for k	<pre>in range(4):</pre>
x	= 2**k
S	= s + x
print	S





k<4 is true so we execute the loop body
 with that value of k.</pre>

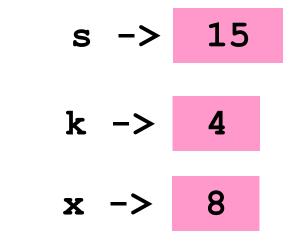
s =	0						
for	k	ir	נו	rar	nge	.(4)	•
	x	=	2,	**]	٢		
	S	Ξ	S	+	X		
prir	nt	S				•	

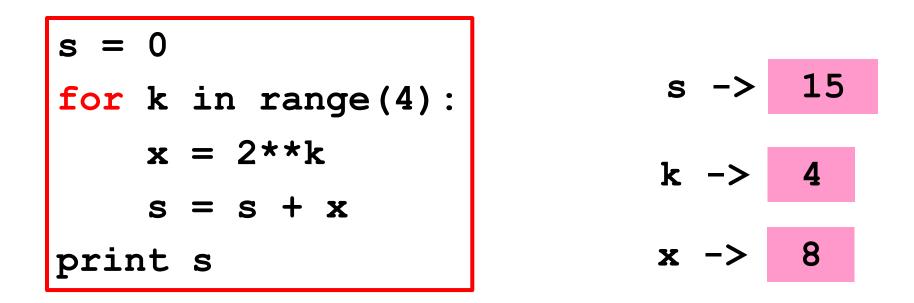


s = 0		
<pre>for k in range(4):</pre>	s -> 1	5
x = 2 * k	k -> 3	
s = s + x		
print s	x -> 8	

k is increased by 1

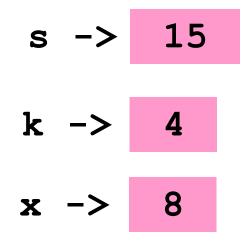
s = 0	
for k	<pre>in range(4):</pre>
x	= 2**k
S	= s + x
print	S





k<4 is False so we exit the loop body and proceed with the next statement after the loop.

s = 0	
<pre>for k in range(4):</pre>	
x = 2 * k	
s = s + x	
print s	



More General: $1 + 2 + 4 + ... + 2^{**}(n-1)$

```
n = any positive integer
s = 0
for k in range(n):
    x = 2**k
    s = s+x
print s
```

for-loop Mechanics with range

for k in range(n):

Loop Body

Let k = 0 and then execute the loop body.
Let k = 1 and then execute the loop body.
Let k = 2 and then execute the loop body.
:
Let k = n-1 and then execute the loop body.

for-loop Mechanics with range

for k in range(n):

 $\mathbf{x} = 2^{**k}$

s = s + x

Let $\mathbf{k} = 0$ and then execute the loop body. Let $\mathbf{k} = 1$ and then execute the loop body. Let $\mathbf{k} = 2$ and then execute the loop body. :

Let k = n-1 and then execute the loop body.

Counting: A Special Type of Summation

How Many Integers < 10**6 are there that are divisible by 2, 3, and 5?

N = 0
for k in range(10**6):
 if k%2==0 and k%3==0 and k%5==0:
 N = N+1
print N

Using a For-Loop to Enumerate all Possibilities

"Left-Shifting" a String

	•
s = 'abcd'	
n = len(s)	
<pre>for k in range(n):</pre>	
t = s[k:]+s[:k]	
print t	If k:
	LT K

abcd bcda cdab dabc

Output:

If k==2, then s[2:]+s[:2] looks like this: 'cd' + 'ab'

Iteration with strings doesn't always have the form for c in s

Looking for a Minimum

Assume this Function is Available

def dist(t):

""" Returns a float that is the distance between Earth and a rogue asteroid at time t (days).

PreC: t is a nonnegative float."""

Which of the numbers dist(0), dist(1), dist(2),...,dist(100000) is the smallest and what is the associated t-value?

Solution

```
d \min = dist(0)
t min = 0
for t in range(100001):
    d current = dist(t)
    if d current < d min:
        # A new minimum is found
        d min = d current
        t min = t
print t min, d min
```

We need range (100001) because we want to check dist (100000)

Solution

```
d \min = dist(0)
t min = 0
for t in range(100001):
    d current = dist(t)
    if d current < d min:
        # A new minimum is found
        d min = d current
        # Remember the day it occurred
        t min = t
print t min, d min
```

More on range

In all our examples, the loop variable steps from 0 to some number.

There are other options.

"Counting from 1"

n = 4
for k in range(n):
 print k

Output:

Output:

"Counting from Here to (Almost) There"

0

Here = 20There = 24for k in range(Here,There): print k

"Counting Down"

Here = 20
There = 24
for k in range(There,Here,-1):
 print k

Now Let Us Look at Functions and For Loops

Recall From simpleMath

def sqrt(x): x = float(x) $\mathbf{L} = \mathbf{x}$ L = (L + x/L)/2L = (L + x/L)/2L = (L + x/L)/2L = (L + x/L)/2L = (L + x/L)/2return L

Let's implement this with a for-loop

For-Loop Implementation

def sqrt(x):

- x = float(x)
- L = x

L = (L + x/L)/2

return L

def sqrt(x): x = float(x) L = xfor k in range(5): L = (L + x/L)/2return L

Another For-Loop Implementation

def sqrt(x): x = float(x) L = xfor k in range(5): L = (L + x/L)/2return L def sqrt(x,N=5): x = float(x) L = xfor k in range(N): L = (L + x/L)/2return L

Sample Call: y = sqrt(12345, 20)

The optional argument allows you to determine the number of iterations.

Now Let Us Look at Graphics Procedures and For Loops

Recall DrawRect

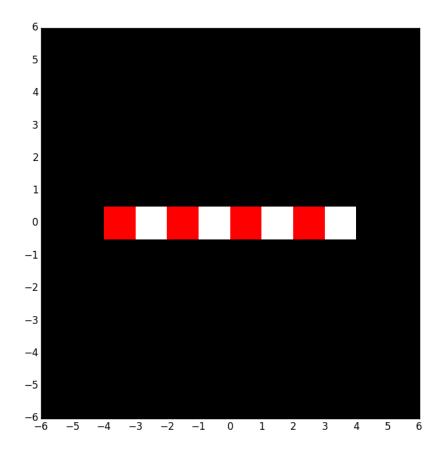
This will draw a red square with side s and center (xc,yc):

DrawRect(xc,yc,s,s,RED)

This will draw a white square with side s and center (xc,yc):

DrawRect(xc,yc,s,s,WHITE)

Let's Write a Procedure that Can Draw a Checkered Row



Assume n squares each with side s.

Assume (x0,y0) is the center of the leftmost square.

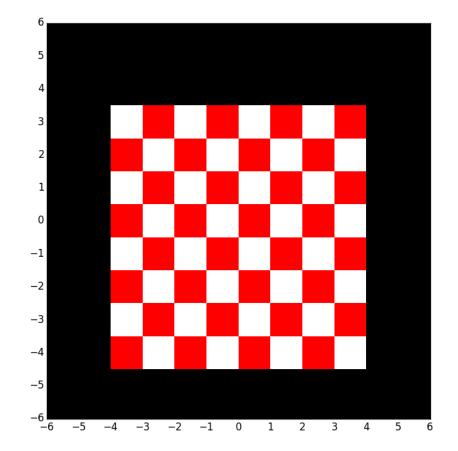
Let c1 and c2 be the Colors of the first and second square

This Draws a Checkered Row

def DrawRow(x0,y0,s,n,c1,c2):

```
# Center of next square is (xc,yc)
xc = x0
yc = y0
for k in range(n):
    if k%2==0:
       DrawRect(xc,yc,s,s,color=c1)
    else:
       DrawRect(xc,yc,s,s,color=c2)
    xc = xc+s
```

Now Let's Draw This



This Draws an 8x8 Checker Board

y0 = -4; x0 = -3.5; n = 8; s = 1

#(x0,y0) is the center of the leftmost

square in the next row to draw

for k in range(n):

Draw the kth row

if k%2==0:

DrawRow(x0,y0,s,n,RED,WHITE)

else:

DrawRow(x0,y0,s,n,WHITE,RED)
The next row is s units higher
y0 = y0+s