CS1110 27 October 2011

Developing array algorithms. Reading: 8.3..8.5

Important point: how we create the invariant, as a picture

Haikus (5-7-5) seen on Japanese computer monitors

Yesterday it worked. Serious error.

Guess which has occurred?

Today it is not working. All shortcuts have disappeared. Windows is like that. Screen. Mind. Both are blank.

Order shall return.

A crash reduces
Your expensive computer
To a simple stone.

The Web site you seek
Cannot be located, but
Countless more exist.

Chaos reigns within.
Death, taxes, and lost data.

Reflect, repent, and reboot.

Quiz in class, Tuesday 1 November

Quiz in class, Tuesday 1 November

Memorize the 4 loopy questions and be able to tell whether a given loop satisfies them or not.

Prelim Tuesday 8 November, 7:30PM. Baker 200, 219, 119.

There will be a review session (announced next week).

Handout (coming later) describes what will be covered.

Reason for quiz:

1. You need to understand the 4 loopy questions in order to understand the array algorithms we will be developing.

3

Developing algorithms on arrays

We develop several important algorithms on arrays.

With each, specify the algorithm by giving its precondition and postcondition as pictures.

Then, draw the invariant by drawing another picture that "generalizes" the precondition and postcondition, since the invariant is true at the beginning and at the end.

Four loopy questions —memorize them:

- 1. How does loop start (how to make the invariant true)?
- 2. How does it stop (is the postcondition true)?
- 3. How does repetend make progress toward termination?
- 4. How does repetend keep the invariant true?


ı

Horizontal notation for arrays, strings, Vectors

	0		k		b.length
b	<=	sorted	>	>=	

Example of an assertion about an array b. It asserts that:

- 1. b[0..k-1] is sorted (i.e. its values are in ascending order)
- 2. Everything in b[0..k-1] is \leq everything in b[k..b.length-1]



Given the index h of the First element of a segment and the index k of the element that Follows the segment, the number of values in the segment is k-h.

b[h ... k-1] has k-h elements in it.



+1) - h = 1

h h+1

Generalize: To derive or induce (a general conception or principle) from particulars.

To make general: render applicable to a wider class

Generalization: All dogs hate cats



rhombus is a generalization of square square is a particular kind of rhombus

problem: Tile an 8 x 8 kitchen


generalization: Tile a 2ⁿ x 2ⁿ kitchen (all using L-shaped tiles)

generalization: Tile an n x n kitchen

6

Invariant as picture: Generalizing pre- and post-condition

Finding the minimum of an array. Given array b satisfying precondition **pre**, store a value in x to truthify result condition **R**:



The invariant as picture: Generalizing pre- and post-condition

Put pegative values before nonnegative ones. Given is precondition pre-

rut ne	0 n				
pre: b	?	(values in 0n-1 are unknown)			



The invariant as picture: Generalizing precondition and result

Dutch national flag. Swap values of 0.n-1 to put the reds first, then the whites, then the blues. That is, given precondition \mathbf{pre} , swap value of b [0.n] to truthify result condition \mathbf{R} :



How to make invariant look like precondition

pre: b ? n

O j k 1 n

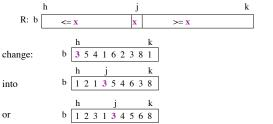
inv: b reds whites ? blues

- 1. Make red, white, blue section empty: use formulas for no. of values in these sections, set j,k, 1 so that they have 0 elements.
- 2. Compare precondition with invariant. E.g. in precondition, 0 marks first unknown. In invariant, k marks first unknown. Therefore, k and 0 must be the same.

9

Partition algorithm: Given an array b[h.k] with some value x in b[h]:

Swap elements of b[h..k] and store in j to truthify R:



x is called the pivot value.


 \boldsymbol{x} is not a program variable; \boldsymbol{x} just denotes the value initially in b[h].

U

Linear search

Vague spec.: Find first occurrence of v in b[h..k-1].

Better spec.: Store an integer in i to truthify result condition R:



11

Binary search: Vague spec: Look for v in sorted array segment b[h..k].

Better spec:

Precondition: b[h..k] is sorted (in ascending order).

Store in i to truthify:

Result: $b[h..i] \le v$ and v < b[i+1..k]

Below, the array is in non-descending order:



Called binary search because each iteration of the loop cuts the array segment still to be processed in half

12

Reversal: Reverse the elements of array segment b[h..k].

 $\begin{array}{c|c} & h & & k \\ \\ precondition: & & not reversed \\ \hline & h & & k \\ \\ result: & & reversed \\ \end{array}$

Change: b 123456789999
into h k
b 999987654321

13