CS 4700: Foundations of Artificial Intelligence

Prof. Bart Selman

selman@cs.cornell.edu

Machine Learning: Neural Networks R&N 18.7

```
Rich history, starting in the early forties.

(McCulloch and Pitts 1943)

(including at least on suspicious death . . . )
```

Two views:

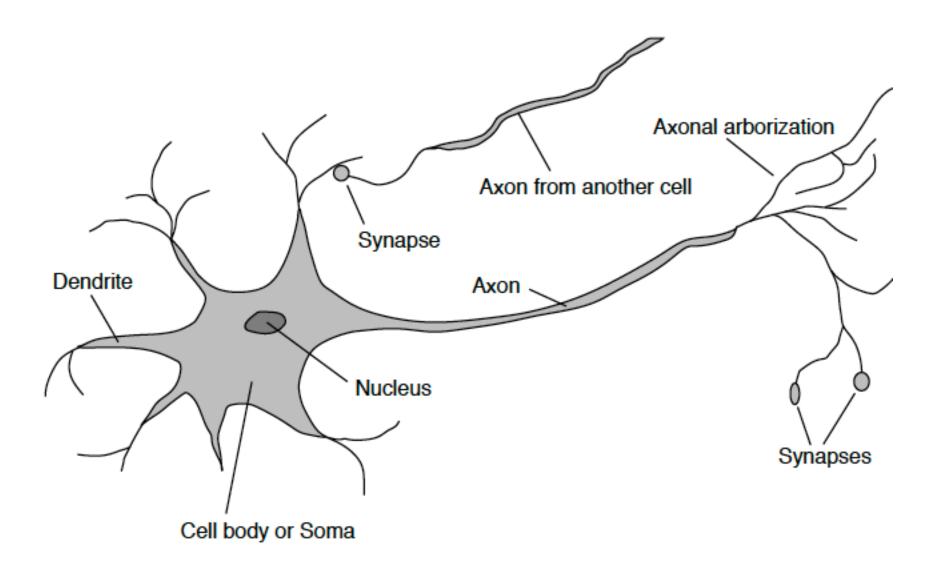
- Modeling the brain.
- "Just" representation of complex functions.

 (Continuous; contrast decision trees.)

Much progress on both fronts.

Drawn interests from:

Neuro-science, Cognitive science, AI, Physics, Statistics, and CS / EE.



Neurons / nerve cells

cell body or soma

branches: dendrited

single long fiber: axom

(100 or more times the diameter of cell body)
axon connects via synapsis to dendrites of other cells
signals propagated via complicated electrochemical
reaction

each cell has a certain electrical potential when above **threshold**, pulse is sent down axon

```
synapses can increase (excitatory) / decrease (inhibitory) potential (signal)
```

but most importantly: have plasticity — can learn / remember!

In fact, learning can happen to single cell!

Note: current model gives neuron with little stucture. Complexity arises out of connectivity. Not clear this is "final" model.

Idea: collection of simple cells leads to complex behavior: thought, action, and consciousness Challenged by e.g. Penrose.

Contrast with current computer design.

Massively Parallel

Neurons: highly parallel computation.

10 to 100 steps — given simple timing constraints, one can deduce that certain visual and other cognitive computations are carried out in about 10 to 100 layers of neurons.

Interesting experiments about how visual features we can detect in parallel.

Appears to need massive parallelism.

	Computer	Human Brain
Computational units Storage units Cycle time Bandwidth Neuron updates/sec	1 CPU, 10 ⁵ gates 10 ⁹ bits RAM, 10 ¹⁰ bits disk 10 ⁻⁸ sec 10 ⁹ bits/sec 10 ⁵	10^{11} neurons 10^{14} synapses 10^{-3} sec 10^{14} bits/sec 10^{14}

Tempting enterprise:

Design computer modeled after the brain.

Good company: Von Neumann (1958)

The Computer and the Brain

But the connection machine was not successful

(Hillis 1989 / Thinking Machines)

64K processors.

What was the problem?

R&N:

The exact way in which the brain enables thought is one of the great mysteries of science.

Much recent progress Still, there are skeptics. Especially in CS.

The Skeptic's Position

- Related to "levels of abstractions" common in CS. (less so in EE / Cogn. Sci.)
- Consider: Try to figure out how a computer program performing a heap sort works.
- Q. How far would you get with a voltmeter? Wiring diagram?

 Possibly the wrong level of abstraction!
- Could be similar problem in understanding higher cognition using FMRI scans!
- Still, let's see what neural net research has achieved.

New York Times: "Scientists See Promise in Deep-Learning Programs," Saturday, Nov. 24, front page.

http://www.nytimes.com/2012/11/24/science/scientists-see-advancesin-deep-learning-a-part-of-artificial-intelligence.html?hpw

Multi-layer neural networks, a resurgence!

- a) Winner one of the most recent learning competitions
- b) Automatic (unsupervised) learning of "cat" and "human face" from 10 million of Google images; 16,000 cores 3 days; multilayer neural network (Stanford & Google).
- c) Speech recognition and real-time translation (Microsoft Research, China).

Aside: see web site for great survey article "A Few Useful Things to Know About Machine Learning" by Domingos, CACM, 2012.



Start at min. 3:00. Deep Neural Nets in speech recognition. 12

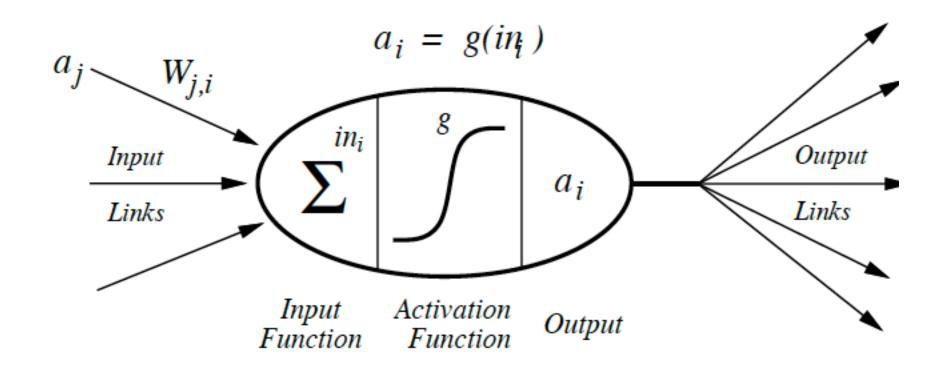
Artificial Neural Networks

Mathematical abstraction!

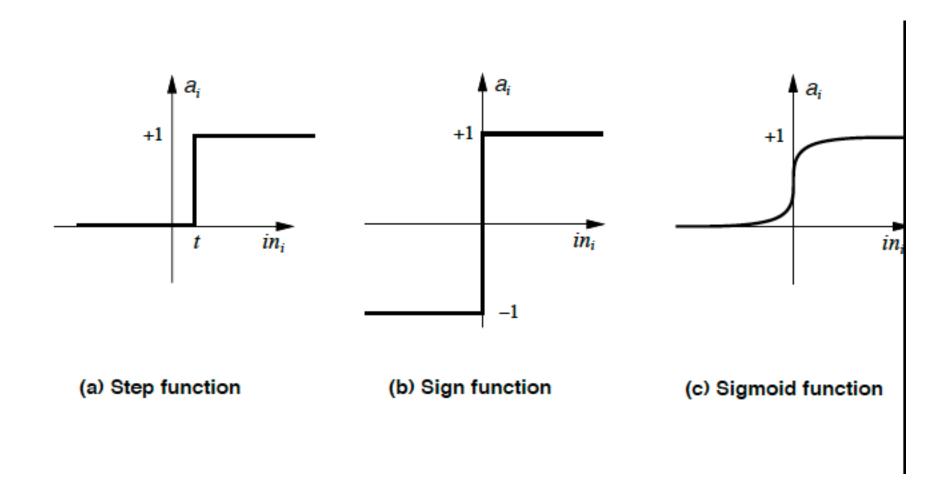
- We have: units, connected by links. Each link has a weight.
- The primary means for long-term storage. (plasticity)

 Later: our learning algorithms will modify
 these weights.
- What about modifying the connectivity? ("rewiring" the brain . . .).
- Each unit has set of inputs links from other units set of output links to other units and an activation level.

A means to compute activation level at next time step.



$$in_i = \sum_j W_{j,i} a_j$$
 $a_i \leftarrow g(in_i) = g(\sum_j W_{j,i} a_j)$ g is the activation function: $step, sign, and sigmoid.$



- a) $step_t(x) = 1$, if $x \ge t$; otherwise 0
- b) sign(x) = +1, if $x \ge 0$; otherwise -1
- c) $sigmoid(x) = \frac{1}{1+e^{-x}}$

What might be the advantage of c?

Aside: Can eliminate thresholds (it's a trick): create extra input a_0 fixed at -1.

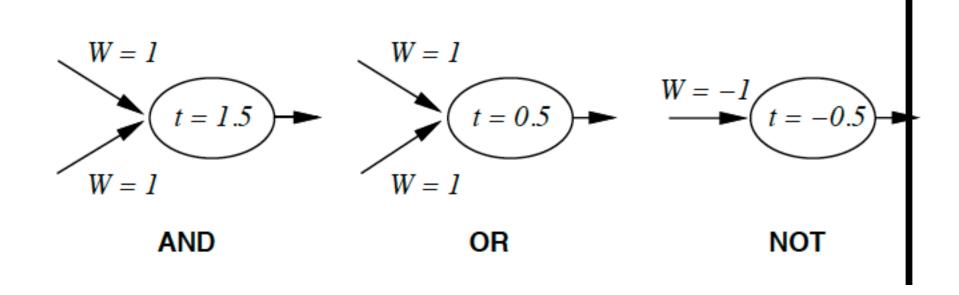
$$a_i = step_t(\sum_{j=1}^n W_{j,i}a_j) = step_0(\sum_{j=0}^n W_{j,i}a_j)$$

where $W_{0,i} = t$ and $a_0 = -1$.

Can simulate Boolean gates!

(original motivation McCulloch and Pitts (1943).

What does this mean?



Topics

Type of network structure.

Type of representations.

Type of learning algorithms (and applicability).

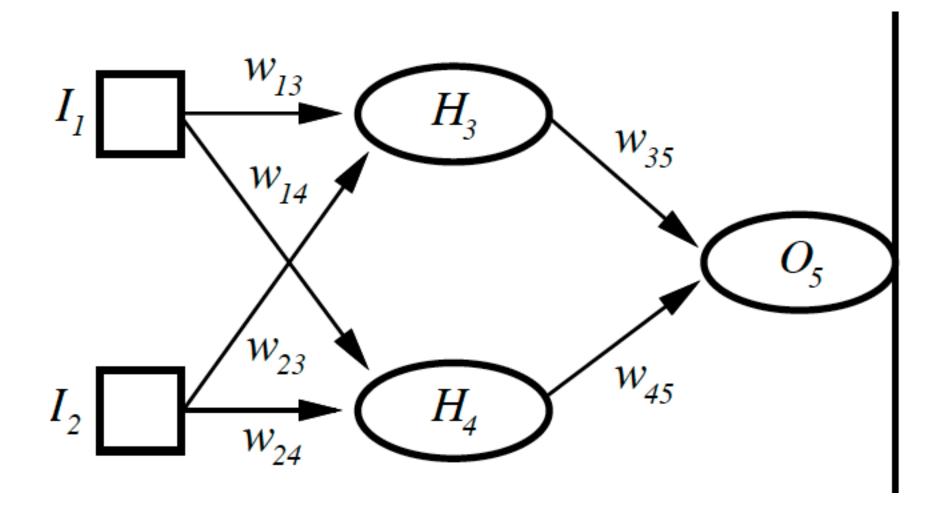
Network Structure

Main distinction: feed-forward vs. recurrent.

Feed-forward: no cycles. Activation flows one direction from input layer via "hidden" layers to output layer.

Extreme (unlikely) example: input layer — retina cells / output layer — muscle control cells.

Next figure: two (three?) layers. Two input units / two hidden units one output unit



$$a_5 = g(W_{3,5} \ a_3 + W_{4,5} \ a_4)$$

= $g(W_{3,5} \ g(W_{1,3} \ a_1 + W_{2,3} \ a_2) + W_{4,5} \ g(W_{1,4} \ a_1 + W_{2,4} \ a_2)))$

- Activation passed from input to output. Does network have internal state? Corresponds to simple reactive agents.
- Much used!. Good learning algorithms for classification / concepts.
- Brain cannot be just a feedforward network!

 Need (need short-term memory)
- Brain has many feed-back connections.

 brain is recurrent network.

 Cycles!

Hopfield Networks

Much harder to analyze. Can capture internal state. (activation keeps going around) More complex agents.

Two main types:

Hopfield networks.

Boltzmann machines.

Hopfield Networks

symmetric connections $(W_{i,j} = W_{j,i})$ output 0/1 only.

train weights to obtain associative memory

eg. store patterns

It can be proven that an N unit Hopfiled net can store up to 0.138N patterns reliably.

Note: no explicit storage. All in the weights.

Boltzmann machines

symmetric connections $(W_{i,j} = W_{j,i})$ output 0/1 only but network in constant motion: compute average output value of each node. stochastic

has nice (but slow) learning algorithm. also closely connected to **probabilistic reasoning**belief networks.

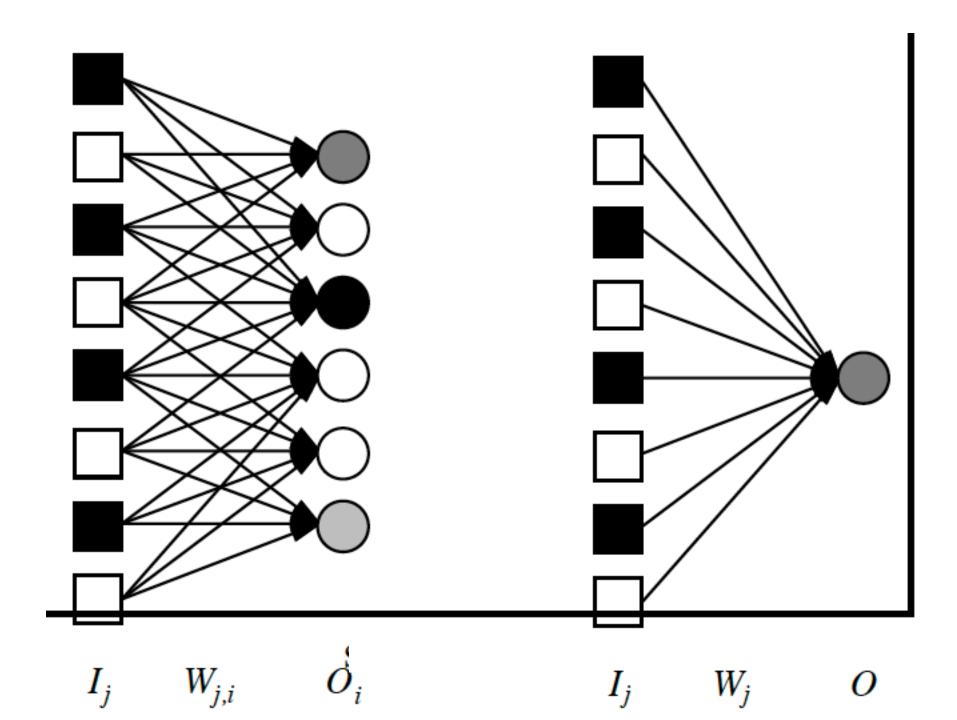
details beyond the scope of this course.

Back to Feed-forward

input / output / hidden units.

perceptrons: no hidden units

multilayered



Perceptron

Cornell Aeronautical Laboratory



Rosenblatt & Mark I Perceptron:

the first machine that could "learn" to recognize and identify optical patterns.

Perceptron

- Invented by Frank Rosenblatt in 1957 in an attempt to understand human memory, learning, and cognitive processes.
- The first neural network model by computation,
 with a remarkable learning algorithm:
 - If function can be represented by perceptron, the learning algorithm is guaranteed to quickly converge to the hidden function!
- Became the foundation of pattern recognition research

One of the earliest and most influential neural networks:

An important milestone in AI.

Perceptrons

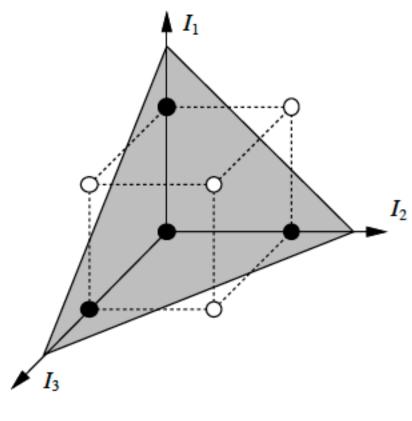
```
Remarkable learning algorithm: (Rosenblatt 1960)
if function can be represented by perceptron,
then learning algorithm is guaranteed to quickly converge
to the hidden function!
```

enormous popularity, early / mid 60's

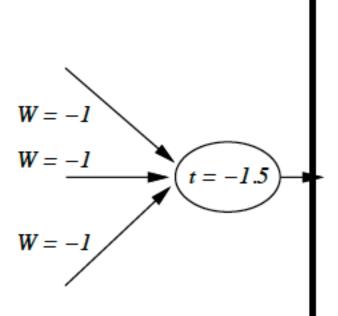
```
But analysis by Minsky and Papert (1969)
showed certain simple functions cannot be represented
(Boolean XOR)
```

Killed the field! (and possibly Rosenblatt (rumored)).

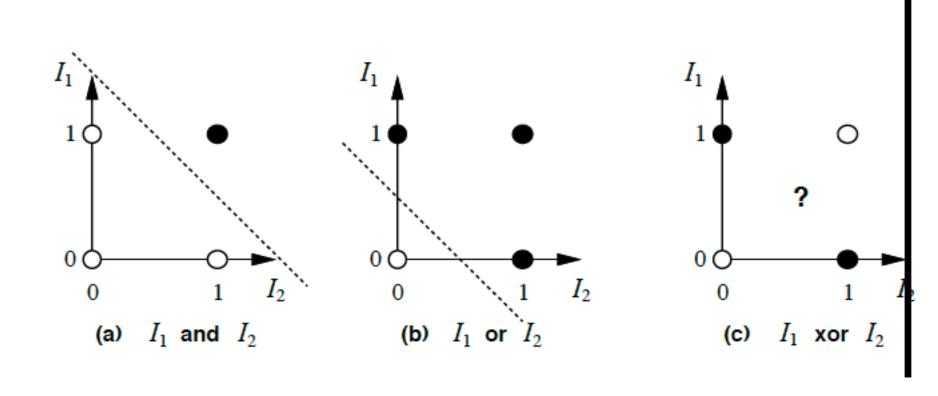
Linearly separable functions only



(a) Separating plane



(b) Weights and threshold



- Mid eighties: comeback multilayed networks
 (Turing machine compatible)
 learning procedures: backpropagation
- Possibly one of the most popular / widely used learning methods today.
- John Denker: "neural nets are the second best thing for learning anything!" Update: or perhaps the best!

backprop and perceptron learning

Representations

How are concepts represented in the brain / neural net?

local representations / grandmother cell distributed representations

```
Pros / Cons?

distributed appeared to have won but

UCLA researchers showed (1997)

single cell can learn a concept! (concept: facial
expressions / a cell responding to "angry face"!)
```

• Neural Net Learning

Perceptrons

Recap previous slides

Representational limit:

linearly separable functions only.

intuition? xor example.

xor with hidden layer.

connectedness example (Minsky/Papert)

Perceptron Learning

A perceptron can learn any linearly separable function, given enough enough training examples.

What does this say about linearly separable functions?

Key idea: adjust weights till all examples correct.

update weights repeatedly (epochs) for each example.

weight update

Single output O; target output for example T.

Define error:
$$Err = T - O$$

Now, just move weights in right direction!

If error is positive, then need to increase O.

Each input unit j contributes $W_j I_j$ to total input.

if I_j is positive, increasing W_j tends to increase O

if I_j is negative, decreasing W_j tends to increase O

So, use:

$$W_j \leftarrow W_j + \alpha \times I_j \times Err$$

Perceptron learning rule (Rosenblatt 1960). α is learning rate

Perceptrons

```
From Patrick Winston (MIT) book
Basic learning strategy for perceptron:
     (simplified from R&N; e.g., learning rate = 1)
Framework and notation:
     0/1 signals
     input signal: \vec{X} = \langle x_1, x_2, ..., x_n, x_{n+1} \rangle
     weight vetor: \overrightarrow{W} = \langle w_1, w_2, \dots, w_n, w_{n+1} \rangle
     x_{n+1} = 1 with w_{n+1} simulates threshold.
     O is output signal (0 or 1) (single output)
```

Threshold function of perceptron:

Let
$$S = \sum_{k=1}^{k=n+1} w_k \times x_k$$

If $S > 0$ then $O = 1$,
else $O = 0$.

We want to train the perceptron with a set of examples.

Each example is given by an

a pair (\vec{X}, l) ,

i.e., an input vector with a label l (0 or 1).

Learning procedure for perceptron:

Called "the error correcting method"

Start with all zero weight vector. Cycle (repeatedly) through examples and for each example (\overrightarrow{X}, l) do:

If perceptron gives wrong answer,

if output perceptron is 0 while it should be 1, add the input vector to the weight vector.

if output perceptron is 1 while it should be 0, subtract the input vector to the weight vector. otherwise do nothing. Note that procedure is intuitively correct.

(e.g., if output is 0 but should be 1 the weights are increased.)

The remarkable thing is that the procedure can be proved to converge (in poly steps) if the function can be represented by perceptron (i.e. is linearly separable) Let's do an example.

Consider learning the logical "or" function.

Our examples are:

sample	x_1	x_2	x_3	1
1	0	0	1	0
2	0	1	1	1
3	1	0	1	1
4	1	1	1	1

Note: x_3 input fixed at 1 to model threshold. Side benefit: no total 0 input.

We'll use a single perceptron with three inputs (x_1, x_2, x_3) and single output (l).

Note artificial input x_3 fixed at 1.

We start with all weights at 0: < 0, 0, 0 >

Let's consider the 1st example.

Perceptron with current weights classifies sample 1 correctly as 0, so no change in weights.

Consider sample 2

Perceptron says 0 (note all weights still 0; S=0) should be 1, so we add input vector to weight vector New weights: <0,1,1>(=<0,0,0>+<0,1,1>)

Note: standard addition and substraction. Weights can take on arbitrary integer values.

Consider sample 3

Classified correctly; do nothing. Consider sample 4

Classified correctly; do nothing. Consider sample 1

Perceptron says 1; should be 0.

Subtract input vector:

New weights:
$$<0,1,0> (=<0,1,1>-<0,0,1>)$$

The next slide shows the next couple of steps.

Please verify those for yourself.

```
sample 2, correctly classified
sample 3, perceptron 0; should be 1
          new weights: <1, 1, 1>
sample 4, correctly classified
sample 1, perceptron 1; should be 0
          new weights: <1, 1, 0>
sample 2, correctly classified
sample 3, correctly classified
sample 4, correctly classified
sample 1, correctly classified
```

So, the weight vector < 1, 1, 0 > classifies all examples correctly, and the perceptron has learned the function.

Aside: in more realistic cases the weight w_3 will not be 0.

(This was just a toy example!)

Also, in general many more inputs (100 to 1000).

Always works, if inputs are linearly separable! Single layer of units.

What about multi-layer NNs? No known learning method until early 80s...

Backpropagation

In order to learn multi-layer neural nets, we need another learning algorithm. (invented ca. 1984)

A multi-layer net has one or more hidden layers.

We will consider the backpropagation algorithm for training such networks. See also R&N. Here we will present a more detailed example.

Backpropagation

Based on Nilsson (Stanford)

Note that in the perceptron case, we looked at the output value, compared it to the desired value and changed the weights accordingly.

We want to do something similar in the multi-layer case but one difficulty is to determine the error in the outputs of the hidden units.

Luckily, we can approximate those errors by "backpropagating" the final output error.

To do so, we need an activition function that is differentiable.

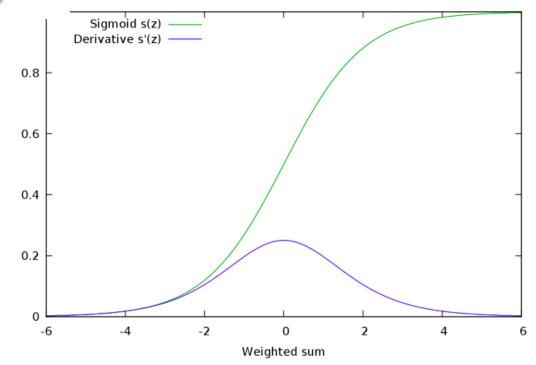
We use the **sigmoid** function to compute our output values.

$$f(x) = \frac{1}{1 + e^{-x}}$$

The derivative of f(x) is:

$$f'(x) = f(x) \times (1 - f(x))$$

$$f(x) = \frac{1}{1 + e^{-x}}$$



Note: largest derivative at x = 0That's where neuron is most sensitive to weight changes (effect of changes is well "controlled").

Output value of neuron is simply the
weighted sum of its input "pushed" through
the sigmoid.

$$f(s) = \frac{1}{1+e^{-s}}$$
, where $s = \sum_{k=1}^{k=n+1} w_k \times x_k$

Again, we assume the threshold is replaced by an extra input fixed at 1. Inputs: 0 or 1.

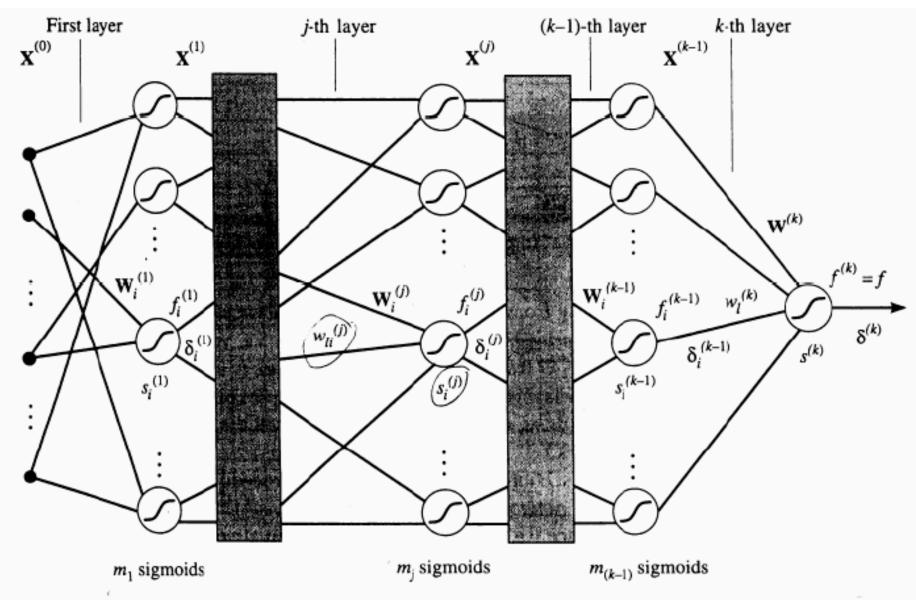


Figure 3.5

Setup and notation:

k-layer network.

Input vector:

$$\overrightarrow{X}^{(0)} = \langle x_1^{(0)}, x_2^{(0)}, \dots, x_{m_0}^{(0)} \rangle$$

The first layer has m_1 units and its output is:

$$\overrightarrow{X}^{(1)} = \langle f_1^{(1)}, f_2^{(1)}, \dots, f_{m_1}^{(1)} \rangle$$

The weights for the *i*th unit in the first layer are given by:

$$\overrightarrow{W_i^{(1)}} = \langle w_{1,i}^{(1)}, w_{2,i}^{(1)}, \dots, w_{m_0,i}^{(1)} \rangle$$

These outputs $X^{(1)}$ are fed into the second layer of m_2 units.

The number of units in the j-th layer is m_j .

In general, the weight vector of unit i in the j-th layer is $W_i^{(j)}$ with components $w_{l,i}^j$ for $l = 1, m_{(j-1)} + 1$.

Note that the previous layer had $m_{(j-1)}$ units (and thus outputs) all connected to each unit in the j-th layer. We use one additional weight and fixed input to model the threshold. (Not given on previous slide.)

The weighted sum of the inputs to *i*-th sigmoid unit in the *j*-th layer is denoted by $s_i^{(j)}$. The output is $f_i^{(j)} = \frac{1}{1+e^{-s_i^{(j)}}}$

We have:

$$s_i^{(j)} = X^{\stackrel{\longrightarrow}{(j-1)}} \cdot W^{\stackrel{\longrightarrow}{(j)}}$$

We used the vector dot product, i.e., $s_i^{(j)} = \sum_{l=1}^{l=m_{(j-1)}+1} x_l^{(j-1)} \times w_{l,j}^{(j)}$ $x_l^{(j-1)} \text{ is the output of unit } l \text{ in the}$ previous layer. It's connected with weight $w_{l,i}^{(j)}$ to the i-th unit in the j-th layer.

Note: again, concerning the "+1" here, we assume that an extra "1" is added to the input vector and an extra weight, to model the threshold.

Finally, the k-th layer is the output layer. It has a single unit with input $s^{(k)}$ (weighted sum) and output value $f^{(k)} = f$. The objective of the backprogation algorithm is to minimize the output error on each example.

That is, we want to minimize:

$$(L - f)^2$$

Where, L the label (0 or 1) of the input example under consideration and f is the output of the network given that example.

Note: we will update the weights after each example

An alternative approach considers the combined
error over the total training set and update after
seeing all examples. In the limit the approaches are the same.

A key observation is that the error $(L - f)^2$ is only a function of the weights.

Note: the number of units etc. is fixed.

Also, the inputs are fixed, since we are considering a particular example.

The idea is now to do a **gradient** descent in the weight space to minimize the error.

The derivation (basically calculus) is somewhat involved but not difficult.

It's "just" multivariate (or multivariable) calculus.

Here we just give the results of the calculation.

First, the weight adjustment for the single unit in the output layer is given by:

$$\overrightarrow{W^{(k)}} \leftarrow \overrightarrow{W^{(k)}} + \alpha \times (d-f) \times f \times (1-f) \times \overrightarrow{X^{(k-1)}}$$

Note: f is the output of the unit; d is desired output. This rule is analogous to the perceptron rule, except that we are now using the sigmoid.

The (d-f) is the error signal.

 α is the learning rate (a constant chosen by the user).

 $f \times (1-f)$ comes from the derivative of the sigmoid.

 $X^{(k-1)}$ is the input to the unit under consideration.

- So, again we're adding (subtracting) the input vector, depending on (d f).
- Please check for yourself that the correction is in the right direction!
- We're basically going to do something similar for the weights in the hidden layer. The only problem is that we don't have a direct measure of the error in the outputs on the hidden units.
- However, we can estimate those errors by considering the constribution (an estimate) of each unit to the final output value (layer k).

Starting with the final layer and moving backwards, we compute for the i-th unit in the j-th layer:

$$\delta_i^{(j)} = f_i^j (1 - f_i^j) \sum_{l=1}^{m_{j+1}} \delta_l^{(j+1)} w_{i,l}^{(j+1)}$$

Note that $f_i^{(j)}$ is the output value of the unit.

So, the δ for a unit in the *i*-th layer is computed by considering the delta in the i+1-th layer.

The base case is the output layer k:

$$\delta^{(k)} = (d - f) \times f \times (1 - f)$$

I.e., the real output error times the gradient.

This values is propagated backwards to get error measures for the internal units (times the gradient again).

Finally, using these δ 's, we can compute the weight updates for the hidden units:

$$\overrightarrow{W_i^{(j)}} \leftarrow \overrightarrow{W_i^{(j)}} + \alpha \times \delta_i^j \times \overrightarrow{X}^{(j-1)}$$

Verify that this rule is consistent with the update rule for the final node. (Check j = k; drop i, since only one unit in layer.)

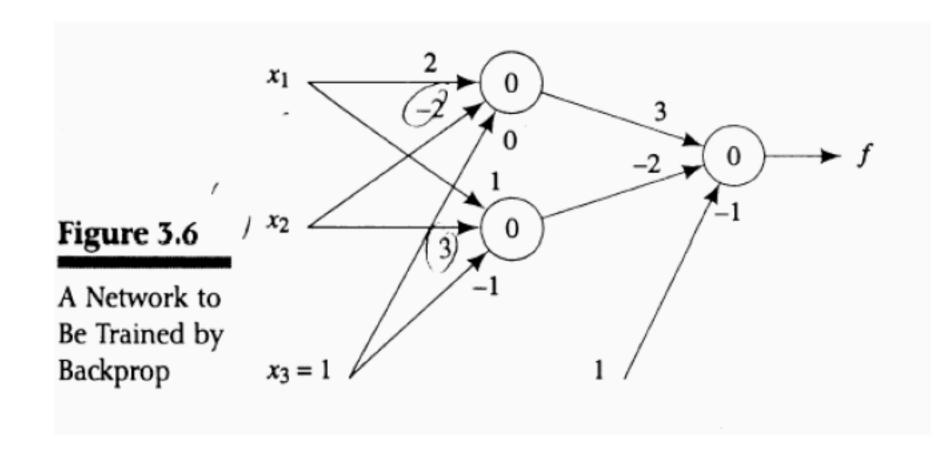
So, first we "backpropagate" the error signal, and then we update the weights, layer by layer.

That's why it's called "backprop learning." Now changing speech recognition, image recognition etc.!

Although, the rules are somewhat intuitive, only by doing the full derivation, can one explain all the terms.

Let us consider an example of the procedure in action.

Trace example at home!



We have two layers (k=2). Two units in first layer, with a total of three inputs $(x_1^{(0)}, x_2^{(0)}, x_3^{(0)})$. $x_3^{(0)}$ will be fixed to 1. The two units in the first layer are connected to a node in the final layer. This node has three inputs: $(x_1^{(1)}, x_2^{(1)}, x_3^{(1)})$. $x_1^{(1)}$ is the output of the 1st unit in the 1st layer. $x_2^{(1)}$ is the output of the 2nd unit in the 2nd layer.

Note the given weights in the figure.

 $x_3^{(1)}$ is fixed at 1.

We want to train the network to capture the following patterns:

ex 1.)
$$x_1^{(0)} = 1, x_2^{(0)} = 0, x_3^{(0)} = 1, d = 0$$

ex 2.)
$$x_1^{(0)} = 0, x_2^{(0)} = 0, x_3^{(0)} = 1, d = 1$$

ex 3.)
$$x_1^{(0)} = 0, x_2^{(0)} = 1, x_3^{(0)} = 1, d = 0$$

ex 4.)
$$x_1^{(0)} = 1, x_2^{(0)} = 1, x_3^{(0)} = 1, d = 1$$

Again, d is the desired output; $x_3^{(0)}$ is the fixed unit. Let's consider the update after the first pattern. Ex 1.) gives input vector < 1, 0, 1 >, which leads via the sigmoid to the following output values:

$$f_1^{(1)} = \frac{1}{1+e^{-2}} = 0.881$$

$$f_2^{(1)} = \frac{1}{1+e^{-0}} = 0.5$$

$$f = \frac{1}{1+e^{-(3\times0.881+(-2)\times0.5-1)}} = 0.665$$

We now compute the values for the δ 's.

First the base case:

$$\delta^{(2)} = (0 - 0.665) \times 0.665 \times (1 - 0.665) = -0.148$$

Backpropagating through the weights gives:

$$\delta_1^{(1)} = 0.881 \times (1 - 0.881) \times (-0.148 \times 3) = -0.047$$

 $\delta_2^{(1)} = 0.5 \times (1 - 0.5) \times (-0.148 \times -2) = 0.074$

Double-check at least one of these!

After computing the δ 's, we can now update the weights. (Use learning rate $\alpha = 1$.) We get for the new weights:

$$\stackrel{
ightarrow}{W_{1}^{(1)}} = <1.953, -2.0, -0.047> \ \stackrel{
ightarrow}{W_{2}^{(1)}} = <1.074, 3.0, -0.926> \ \stackrel{
ightarrow}{W^{(2)}} = <2.870, -2.074, -1.148>$$

Aside: the original weights were:

$$\overrightarrow{W}_{1}^{(1)} = <2.0, -2.0, 0.0 >$$
 $\overrightarrow{W}_{2}^{(1)} = <1.0, 3.0, -1.0 >$
 $\overrightarrow{W}_{2}^{(2)} = <3.0, -2.0, -1.0 >$

Let's do an example calculation of the first weight vector.

$$\overrightarrow{W}_{1}^{(1)} = <1.953, -2.0, -0.047>$$

$$w_{1,1}^{(1)} = w_{1,1}^{(1)} + (1 \times \delta_1^1 \times x_1^{(0)})$$

= 2 + (1 \times (-0.047) \times 1) = 1.953

$$w_{1,2}^{(1)} = w_{1,2}^{(1)} + (1 \times \delta_1^1 \times x_2^{(0)})$$

= -2 + (1 \times (-0.047) \times 0) = -2.0

$$w_{1,3}^{(1)} = w_{1,3}^{(1)} + (1 \times \delta_1^1 \times x_3^{(0)})$$

= 0 + (1 \times (-0.047) \times 1) = -0.047

Let's do the calculation of the third weight vector.

$$\overrightarrow{W(2)} = < 2.870, -2.074, -1.148 > w_1^{(2)} = w_1^{(2)} + (1 \times \delta^2 \times x_1^{(1)})$$

= $3 + (1 \times (-0.148) \times 0.881)$
= 2.870

$$w_2^{(2)} = w_2^{(2)} + (1 \times \delta^2 \times x_2^{(1)})$$

$$= -2 + (1 \times (-0.148) \times 0.5)$$

$$= -2.074$$

$$w_3^{(2)} = w_3^{(2)} + (1 \times \delta^2 \times x_3^{(1)})$$

= -1 + (1 \times (-0.148) \times 1)
= -1.148

Summary ©

A tour of AI:

- I) AI
 - --- motivation
 - --- intelligent agents
- II) Problem-Solving
 - --- search techniques
 - --- adversarial search
 - --- constraint satisfaction

Summary, cont. ©

III) Knowledge Representation and Reasoning

- --- logical agents
- --- first-order logic and inference

V) Learning

- --- from examples
- --- decision tree learning (info gain)
- --- PAC learning
- --- neural networks

The field has grown (and continues to grow) exponentially but you have now seen a good part!

Have a great winter break!!!!