CS4120/4121/5120/5121—Spring 2023 Homework 4 Program Analysis and Optimization Due: Monday, April 24, 11:59PM

0 Updates

1 Instructions

1.1 Partners

You may work alone or with *one* partner on this assignment. But remember that the course staff is happy to help with problems you run into. Use Ed for questions, attend office hours, or set up meetings with any course staff member for help.

1.2 Homework structure

All problems are required of all students.

1.3 Tips

You may find the Dot and Graphviz packages helpful for drawing graphs. You can get these packages for multiple OSes from the Graphviz download page.

2 Problems

1. Preventing the billion-dollar mistake through program analysis

Accesses to null pointers are a frequent source of bugs and security vulnerabilities. To protect against these accesses, one option is to rely on hardware memory protection to prevent these accesses, but that protection is probably not available on embedded platforms. Another option is to use a more defensive type system to ensure null pointer accesses do not occur at run time.

In this problem, we explore yet another alternative. You will design a dataflow analysis that ensures memory accesses do not go to memory address zero, by conservatively computing the set of variables at each program point that may contain zero. Accesses to memory location [x], where x is a variable, can then be prevented at a program point where x might be zero. To make this analysis useful, it should be possible to write code that explicitly tests whether a memory address is non-zero, and then to access memory at that address if so.

- (a) What is the top element \top for this dataflow analysis?
- (b) Define the ordering and the meet operator for elements in this lattice (including \top).

(c) Give dataflow equations for this analysis for each of the possible kinds of IR nodes. Recall that we have been using five IR node types: $x \leftarrow e$, $[e_1] \leftarrow e_2$, if e, start, return e. For simplicity, we will use a simpler syntax in which expressions can only occur as right-hand side of an assignment to a variable: $x \leftarrow e$, $[x_1] \leftarrow x_2$, if x, start, return x where e can only take the forms n (constant), x, $x_1 + x_2$, and [x].

Also, note that this is an analysis where, as with conditional constant propagation, it is sometimes helpful to propagate different information along different exiting edges from an if node.

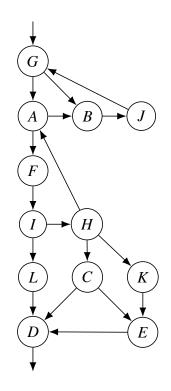
2. Defending against zombies with dataflow analysis

Let us define "undead" code as code that depends on a variable that is *always* uninitialized. When such undead code is removed, additional program regions may become undead due to the disappearance of variable declarations. The goal of this exercise is to remove all undead code from a function using only a single analysis pass. No variables will be assumed to be live-in at the start of the CFG.

- (a) Design a dataflow analysis that can be used for cascading undead-code removal. Describe its ordering, the meet operator, the top element, as well as the flow function. Where necessary, be conservative. You only need to specify the flow function for assignments x = expr.
- (b) Show that the flow functions you defined are monotonic, and either show that they are distributive or construct a counterexample.
- (c) Show that one run of your analysis leads to the removal of the following grayed-out undead code (remember that meets are used at merge points in the CFG):

3. Control-flow analysis

For the control-flow graph below, give the dominator tree, with back edges added as dashed edges. Identify the loops and the control tree, and for each loop indicate its set of nodes, its header node, and its exit edges.



4. Handling Potentially Irreducible Control Flow

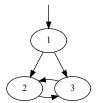
So far in the course, we have been working primarily with *natural loops*. Recall that a natural loop is defined as the smallest set of nodes which includes the head and tail of a back edge (an edge $A \rightarrow B$ such that B dom A), and which has no predecessors outside the set other than the predecessor(s) of the header. Put another way, we may construct a natural loop about a back edge as long as the loop header dominates all loop exits.

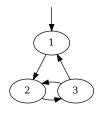
If every cycle in a program contains a back edge, it is said to have *reducible* control flow. In a program with reducible control flow, after removing every back edge, what remains must be a directed acyclic graph in which every node is reachable from the entry point. A program that violates this condition is said to have *irreducible* control flow.

Most programming languages are designed so that they only produce reducible control flow. Standard programming constructs such as for and while loops combined with if-else branching and even break and continue statements always keep the control flow reducible. Reducible control flow simplifies loop-based program analyses and transformations. However, older languages such as C still support arbitrary control flow by means of goto statements. Likewise, some domain-specific languages such as P4 include syntax for defining finite state machines (FSMs) which may cause irreducible control flow in the general case. In these settings, an optimizing compiler that does loop optimizations must check for irreducible control flow.

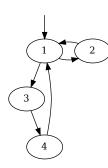
For each of the following example CFGs, indicate whether the control flow is reducible or irreducible. If it is reducible, give a brief explanation and list each set of nodes forming a natural loop. If it is irreducible, name a specific edge in the CFG and explain why the edge you've named causes the control flow not to be reducible.

(a)

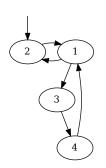


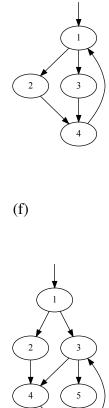


(c)



(d)

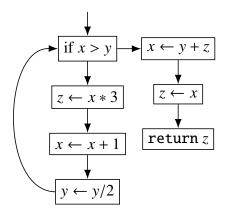




(e)

5. Single Static Assignment and Induction Variables

Consider the following control-flow graph:



Assume that there are prior definitions of x, y, and z that reach the if node.

- (a) Convert to SSA using the least number of φ nodes possible and draw the result.
- (b) Identify all induction variables in the original code and whether they are basic, linear, or derived (or some combination). Do not include any loop-invariant variables. For derived induction variables, give their representation in the form $\langle i, a, b \rangle$.
- (c) Perform a strength reduction optimization on the original CFG to compute z more efficiently, and show the resulting CFG.

3 Submission

Submit your solution as a PDF file on CMS. This file should contain your name, your NetID, all known issues you have with your solution, and the names of anyone with whom you have discussed the homework.