the gamedesigninitiative at cornell university

Lecture 12

Take-Aways for Today

- Why does memory in games matter?
 - Is there a difference between PC and mobile?
 - Where do consoles fit in all this?
- Do we need to worry about it in Java?
 - Java has garbage collection
 - Handles the difficult bits for us, right?
- What can we do in LibGDX?

Gaming Memory (Last Generation)

- Playstation 3
 - 256 MB RAM for system
 - 256 MB for graphics card
- X-Box 360
 - 512 MB RAM (unified)
- Nintendo Wii
 - 88 MB RAM (unified)
 - 24 MB for graphics card
- iPhone/iPad
 - 1 GB RAM (unified)











Gaming Memory (Current Generation)

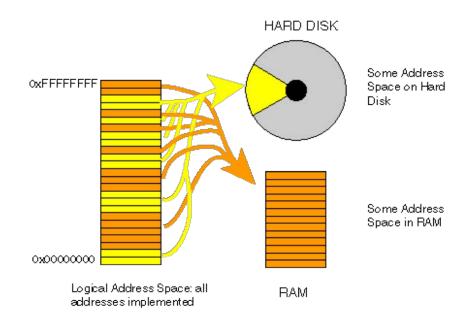
- Playstation 4
 - 8 GB RAM (unified)
- X-Box One (X)
 - 12 GB RAM (unified)
 - 9 GB for games
- Nintendo Switch
 - 3 GB RAM (unified)
 - 1 GB only for OS
- iPhone/iPad
 - 2 GB RAM (unified)





Why Not Virtual Memory?

- Secondary storage exists
 - Consoles have 500 GB HD
 - iDevices have 64 GB Flash
- But access time is slow
 - HDs transfer at ~160 MB/s
 - Best SSD is ~500 MB/s
- Recall **16 ms** per frame
 - At best, can access 8 MB
 - Yields uneven performance





Aside: Java Memory

- Initial heap size
 - Memory app starts with
 - Can get more, but stalls app
 - Set with –Xms flag
- Maximum heap size
 - OutOfMemory if exceed
 - Set with -Xmx flag
- Defaults by RAM installed
 - Initial 25% RAM (<16 MB)
 - Max is 75% RAM (<2 GB)
 - Need more, then set it

> java -cp game.jar GameMain

> java –cp game.jar –<mark>Xms:64m</mark> GameMain

> java –cp game.jar –Xmx:4g GameMain

> java –cp game.jar –Xms:64m –Xms:64m GameMain



Memory Usage: Images

- Pixel color is 4 bytes
 - 1 byte each for r, b, g, alpha
 - More if using HDR color
- Image a **2D array** of pixels
 - 1280x1024 monitor size
 - 5,242,880 bytes ~ 5 MB
- More if using **mipmaps**
 - Graphic card texture feature
 - Smaller versions of image
 - Cached for performance
 - But can double memory use





Memory Usage: Images

- Pixel color is 4 bytes
 - 1 byte each for r, b, g, alpha
 - More if using HDR color
- Image a **2D array** of pixels Original Image
 - 1280x1024 monitor size
 - 5,242,880 bytes ~ 5 MB
- More if using mipmaps
 - Graphic card texture feature
 - Smaller versions of image
 - Cached for performance
 - But can double memory use

MipMaps

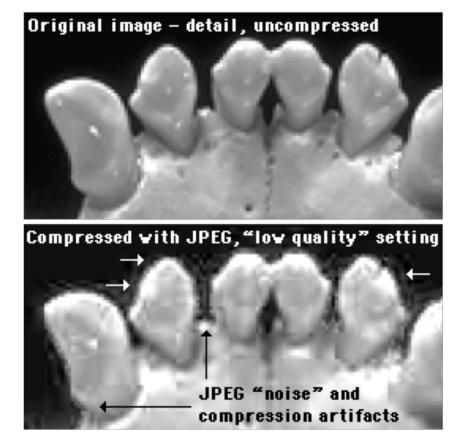






But My JPEG is only 8 KB!

- Formats often **compressed**
 - JPEG, PNG, GIF
 - But not always TIFF
- Uncompress to display
 - Need space to uncompress
 - In RAM or graphics card
- Only load when needed
 - Loading is primary I/O operation in AAA games
 - Causes "texture popping"





But My JPEG is only 8 KB!

Formats often compressed Original image - detail, uncompressed JPEG, PNG, GIF But not always TIFF **Uncompress** to display Sounds have a similar problem Need space to uncommute Need space to uncommute quality" setting In RA Only lo Loading 1s primary I/O operation in AAA games JPEG "noise" and compression artifacts Causes "texture popping"



Loading Screens

Rebel Mages

WHEREAS THE CIRCLE WAS ESTABLISHED NOT MERELY TO PROTECT THE WORLD FROM MAGES, BUT ALSO TO ALLOW MAGES TO PRACTICE THEIR ART SAFELY AND WITHOUT FEAR, AND,

WHEREAS UNDER LORD SEEKER LAMBERT'S COMMAND, THE TEMPLARS SWORN TO PROTECT ALL PEOPLE—INCLUDING MAGES—FROM THE HARMFUL EFFECTS OF MAGIC, HAVE INSTEAD PERSECUTED MAGES WITH SUCH BIASED JUDGMENT AS TO WORSEN THE PROBLEMS THEY WERE MEANT TO MITIGATE, AND,

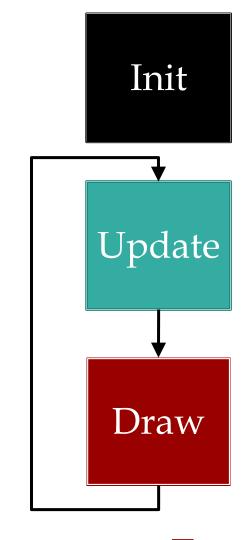
WHEREAS THE RITE OF TRANQUILITY, INTENDED AS A TOOL OF LAST RESORT TO STOP UNCONTROLLED MAGES FROM HURTING THEMSELVES OR OTHERS, HAS INSTEAD BEEN USED FOR PUNITIVE AND POLITICAL PURPOSES TO SILENCE DISSENT AND INHIBIT CIVILIZED DISCOURSE, AND,

WHEREAS ANDRASTE HERSELF INTENDED THE RELATIONSHIP BETWEEN MAGE AND TEMPLAR TO BE ONE OF PRACTITIONER AND PROTECTOR, NOT PRISONER AND



Problems with Asset Loading

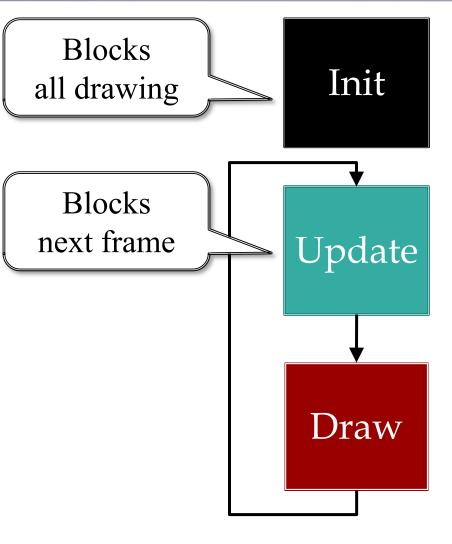
- How to load assets?
 - May have a lot of assets
 - May have large assets
- Loading is **blocking**
 - Game stops until done
 - Cannot draw or animate
- May need to **unload**
 - Running out of memory
 - Free something first





Problems with Asset Loading

- How to load assets?
 - May have a lot of assets
 - May have large assets
- Loading is **blocking**
 - Game stops until done
 - Cannot draw or animate
- May need to **unload**
 - Running out of memory
 - Free something first



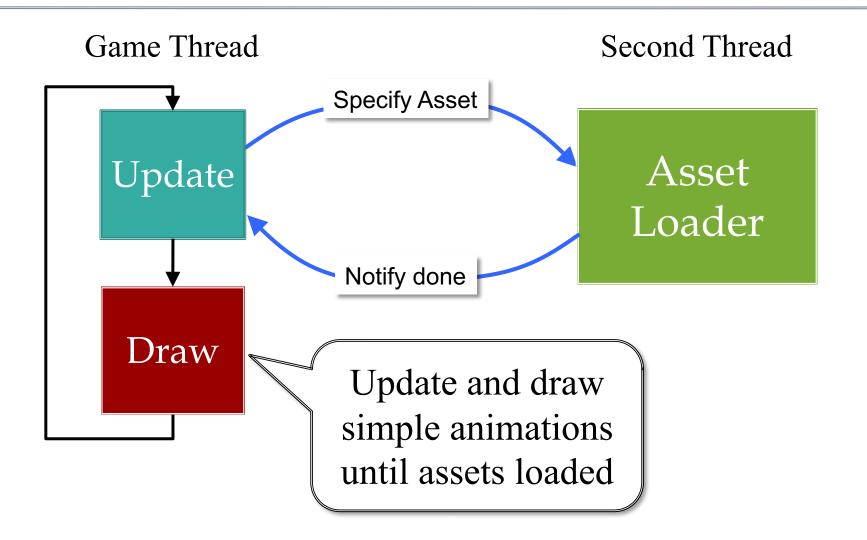


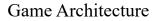
Loading Screens





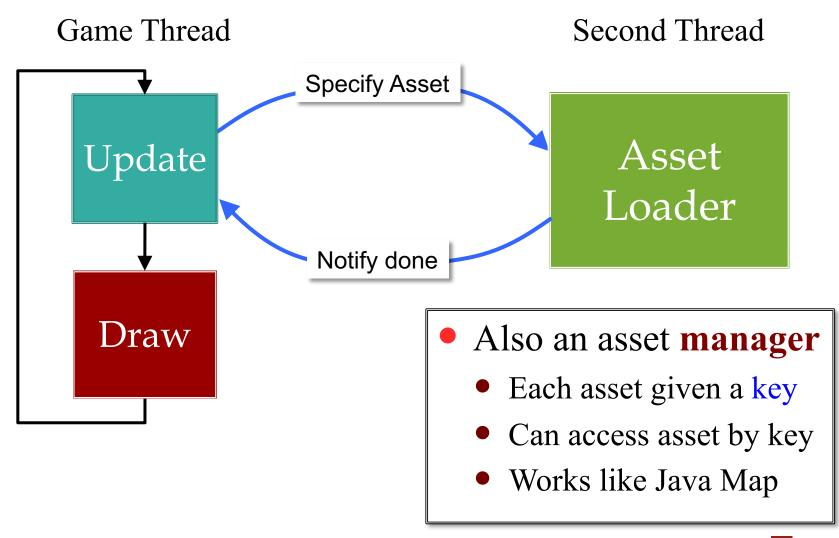
Solution: Asynchronous Loader

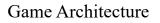




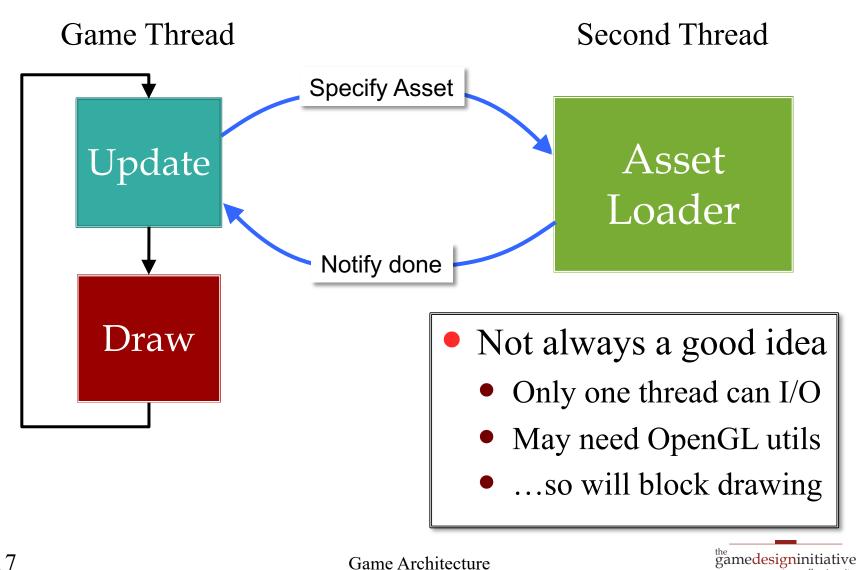


Solution: Asynchronous Loader





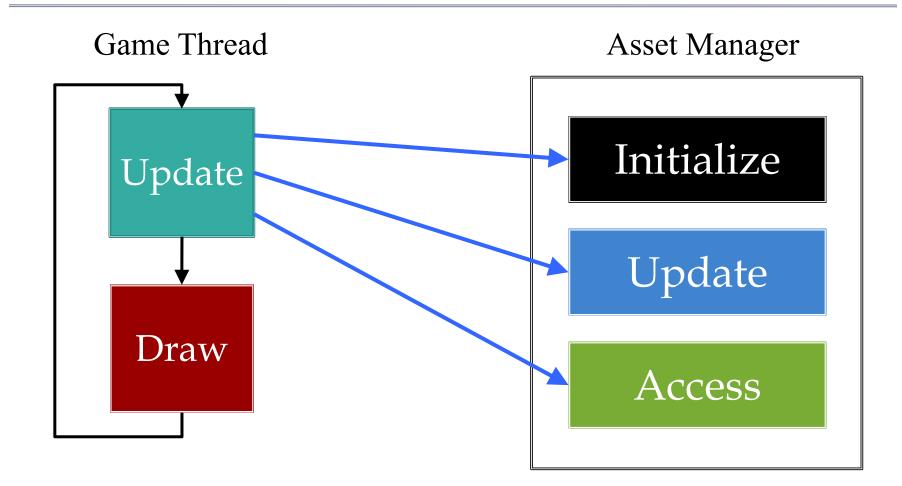
Solution: Asynchronous Loader



Game Architecture

at cornell university

Alternative: Iterative Loader





Alternative: Iterative Loader

- Uses a time budget
 - Give set amount of time
 - Do as much as possible
 - Stop until next update
- Better for OpenGL
 - Give time to manager
 - Animate with remainder
 - No resource contention
- LibGDX approach
 - Re-examine game labs

Asset Manager Initialize

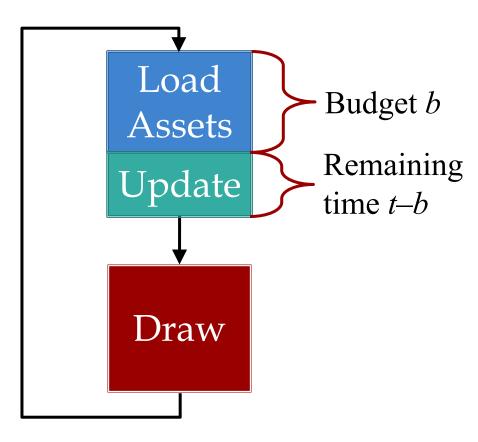
Update

Access



Alternative: Iterative Loader

- Uses a time budget
 - Give set amount of time
 - Do as much as possible
 - Stop until next update
- Better for OpenGL
 - Give time to manager
 - Animate with remainder
 - No resource contention
- LibGDX approach
 - Re-examine game labs

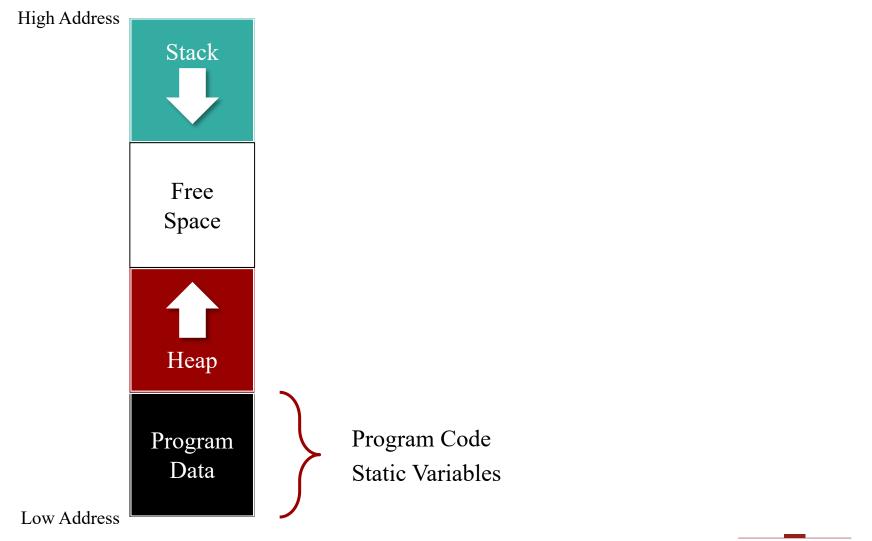




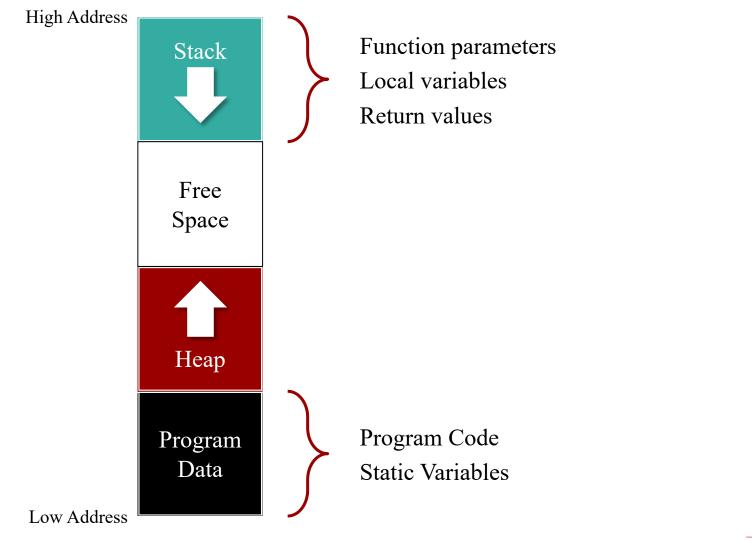
Assets Beyond Images

- AAA games have a lot of 3D geometry
 - Vertices for model polygons
 - Physics bodies **per polygon**
 - Scene graphs for organizing this data
- When are all these objects created?
 - At load time (filling up memory)?
 - Or only when they are needed?
- We need to understand memory better

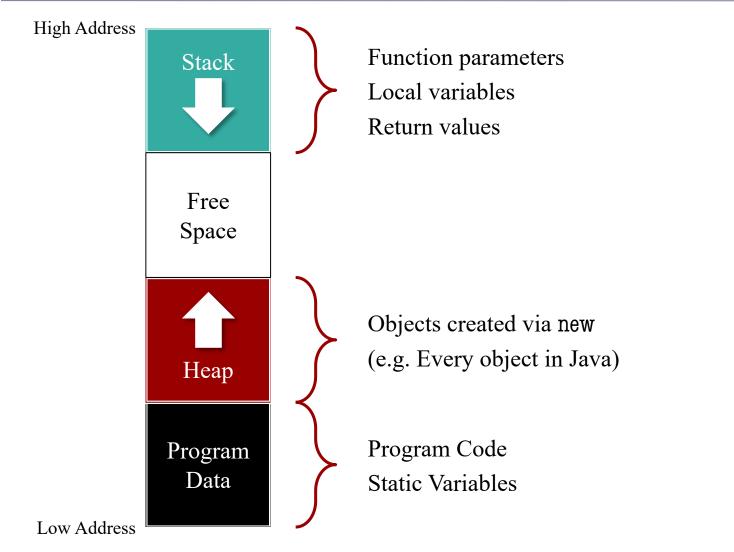




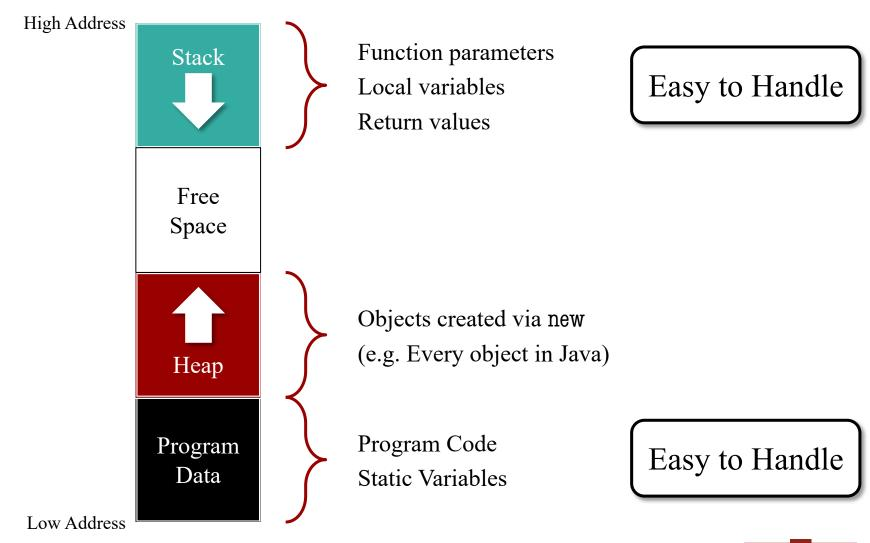




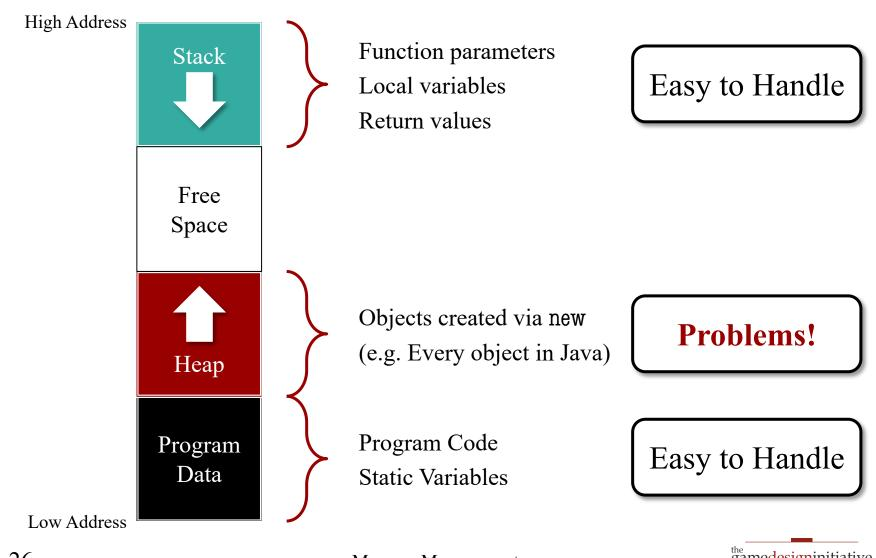












Memory Management

the gamedesigninitiative at cornell university

Problem with Heap Allocation

...

- It can be slower to access
 - Not always contiguous
 - Stacks are nicer for caches
- Garbage collection is brutal
 - Old collectors would block
 - New collectors are better...
 - ...but slower than manual
- Very bad if high churn
 - Rapid creation/deletion
 - **Example**: Particle systems

private void handleCollision(Shell s1, Shell s2) {
 // Find the axis of "collision"
 Vector2 axis = new Vector2(s1.getPosition());
 axis.sub(s2.getPosition());

// Compute the projections

Vector2 temp1 = new Vector2(s2.getPosition()); temp1.sub(s1.getPosition()).nor(); Vector2 temp2 = new Vector2(s1.getPosition()); temp2.sub(s2.getPosition()).nor();

// Compute new velocities
temp1.scl(temp1.dot(s1.getVelocity()));
temp2.scl(temp2.dot(s2.getVelocity()));

// Apply to the objects

sl.getVelocity().sub(temp1).add(temp2); s2.getVelocity().sub(temp2).add(temp1);



Problem with Heap Allocation

- It can be slower to access
 - Not always contiguous
 - Stacks are nicer for caches
- Garbage collection is brutal
 - Old collectors would block
 - New collectors are better...
 - ...but slower than manual
- Very bad if high churn
 - Rapid creation/deletion
 - **Example**: Particle systems

private void handleCollision(Shell s1, Shell s2) {
 // Find the axis of "collision"
 Vector2 axis = new Vector2(s1.getPosition());
 axis.sub(s2.getPosition());

... Created/deleted every frame

// Compute the projections

Vector2 temp1 = new Vector2(s2.getPosition()); temp1.sub(s1.getPosition()).nor(); Vector2 temp2 = new Vector2(s1.getPosition()); temp2.sub(s2.getPosition()).nor();

// Compute new velocities

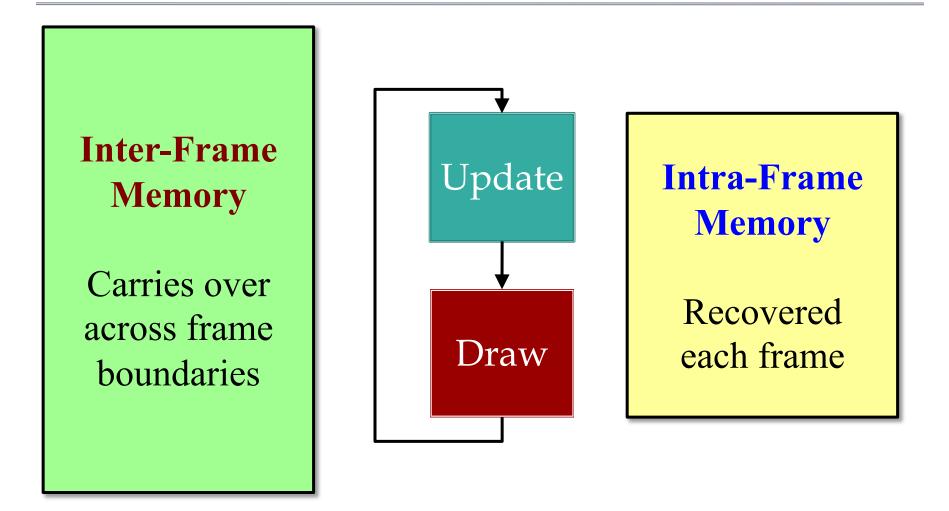
templ.scl(templ.dot(sl.getVelocity())); temp2.scl(temp2.dot(s2.getVelocity()));

// Apply to the objects

sl.getVelocity().sub(temp1).add(temp2); s2.getVelocity().sub(temp2).add(temp1);

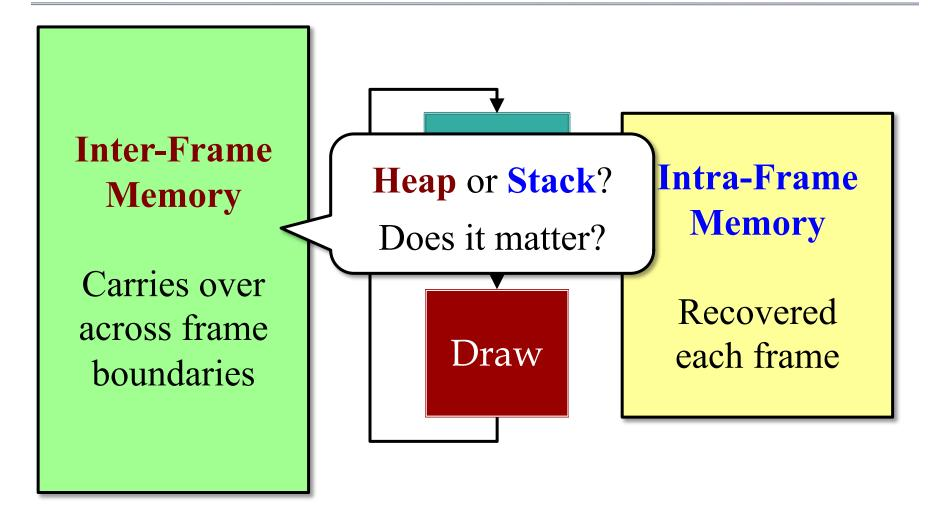


Memory Organization and Games





Memory Organization and Games





Distinguishing Data Types

Intra-Frame

Local computation

- Local variables (managed by compiler)
- Temporary objects (not necessarily managed)

Transient data structures

- Built at the start of update
- Used to process update
- Can be deleted at end

Inter-Frame

Game state

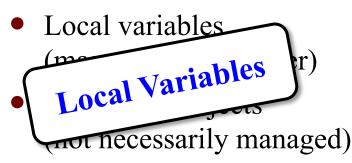
- Model instances
- Controller state
- View state and caches
- Long-term data structures
 - Built at start/during frame
 - Lasts for multiple frames
 - May adjust to data changes



Distinguishing Data Types

Intra-Frame

Local computation

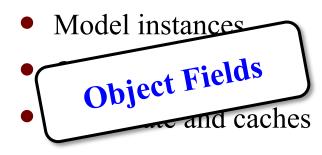


Transient data structures

- Built at the start of update
- Used to process update
- Can be deleted at end

Inter-Frame

Game state



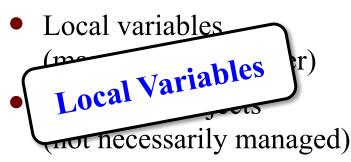
- Long-term data structures
 - Built at start/during frame
 - Lasts for multiple frames
 - May adjust to data changes



Distinguishing Data Types

Intra-Frame

Local computation

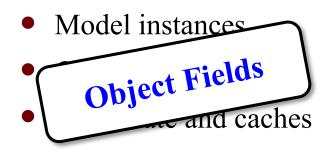


Transient data structures

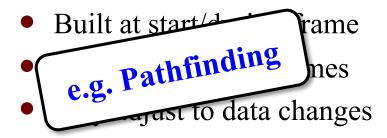


Inter-Frame

Game state



Long-term data structures





Handling Game Memory

Intra-Frame

- Does not need to be paged
 - Drop the latest frame
 - Restart on frame boundary
- Want size reasonably **fixed**
 - Local variables always are
 - Limited # of allocations
 - Limit new inside loops
- Make use of cached objects
 - Requires careful planning

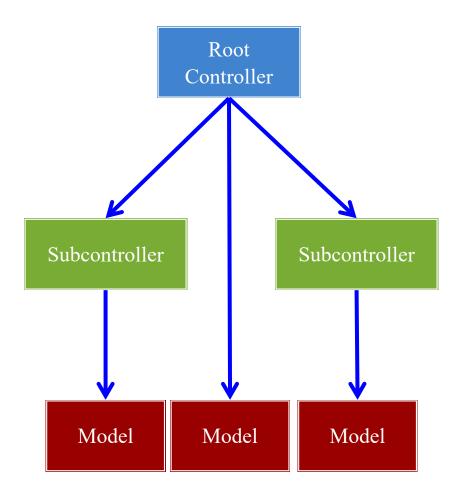
Inter-Frame

- Potential to be paged
 - Defines current game state
 - May just want level start
- Size is more **flexible**
 - No. of objects is variable
 - Subsystems may turn on/off
 - User settings may affect
- **Preallocate** as possible
 - Recycle with **free lists**



Rule of Thumb: Limiting new

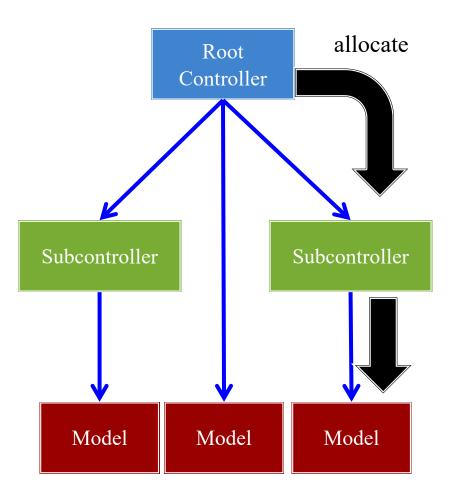
- Limit new to constructors
 - Identify the object owner
 - Allocate in owner constructor
- **Example**: cached objects
 - Look at what algorithm needs
 - Allocate all necessary objects
 - Algorithm just sets the cache
- **Problem**: readability
 - Naming is key to readability
 - But new names = new objects
 - Make good use of comments





Rule of Thumb: Limiting new

- Limit new to constructors
 - Identify the object owner
 - Allocate in owner constructor
- **Example**: cached objects
 - Look at what algorithm needs
 - Allocate all necessary objects
 - Algorithm just sets the cache
- **Problem**: readability
 - Naming is key to readability
 - But new names = new objects
 - Make good use of comments





Object Preallocation

- Idea: Allocate before need
 - Compute maximum needed
 - Create a list of objects
 - Allocate contents at start
 - Pull from list when neeeded
- **Problem**: Running out
 - Eventually at end of list
 - Want to reuse older objects
 - Easy if deletion is FIFO
 - But what if it isn't?
- Motivation for free list

// Allocate all of the particles
Particle[] list = new Particle[CAP];
for(int ii = 0; ii < CAP; ii++) {
 list[ii] = new Particle();
}
// Keep track of next particle</pre>

int next =
$$0;$$

•••

// Need to "allocate" particle
Particle p = list[next++];
p.set(...);



Free Lists

- Create an object **queue**
 - Separate from preallocation
 - Stores objects when "freed"
- To allocate an object...
 - Look at front of free list
 - If object there take it
 - Otherwise make new object
- Preallocation unnecessary
 - Queue wins in long term
 - Main performance hit is garbage collector

// Free the new particle freelist.push(p);

•••

```
// Allocate a new particle
Particle q;
```

```
if (!freelist.isEmpty()) {
    q = freelist.pop();
} else {
    q = new Particle();
```

}

q.set(...)

LibGDX Support: Pool

Pool<T>

- **public void** free(T obj);
 - Add an object to free list
- public T obtain();
 - Use this in place of new
 - If object on free list, use it
 - Otherwise make new object
- **public** T newObject();
 - Rule to create a new object
 - Could be preallocated

Pool.Poolable

- public void reset();
 - Erases the object contents
 - Used when object freed
- Must be implemented by T
 - Parameter free constructors
 - Set contents with initializers
- See MemoryPool demo
 - Also PooledList in Lab 4



Summary

- Memory usage is always an issue in games
 - Uncompressed images are quite large
 - Particularly a problem on mobile devices
- Asset loading must be balanced with animation
 LibGDX uses an incremental approach
- Limit calls to new in your animation frames
 - Intra-frame objects: cached objects
 - Inter-frame objects: free lists

