Recitation 2

Exception handling

Exceptions make your code crash

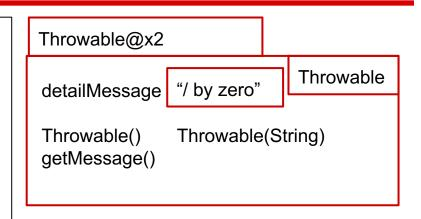
```
public static void main(String[] args) {
      System.out.println(args[0]);
public static void main(String[] args) {
      System.out.println(8 / 0);
public static void main(String[] args) {
      System.out.println(null.toString());
```

What could happen without exceptions?

```
public static double getAverage(double[] b) {
      double sum = 0;
      for (int i = 0; i < b.length; i++) {
             sum += b[i];
      return sum / b.length;
If b.length is 0, what should be returned?
- Infinity
- "special" int - Integer.MAX VALUE? 2110? 0?
```

Superclass of exceptions: Throwable

When some sort of exception occurs, an object of class <code>java.lang.Throwable</code> (or one of its subclasses) is created and "thrown" --we explain later what "throw" means.



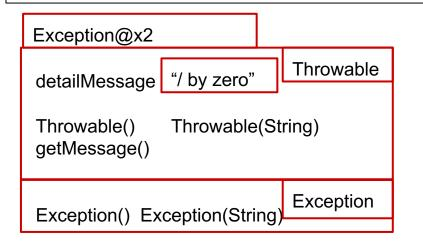
The object has

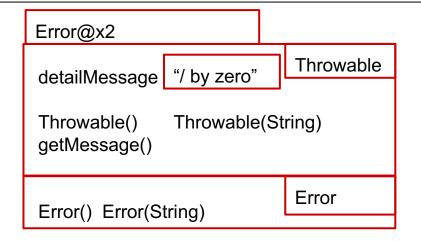
- 1. Field to contain an error message
- 2. Two constructors
- 3. Function to get the message in the field

Superclass of exceptions: Throwable

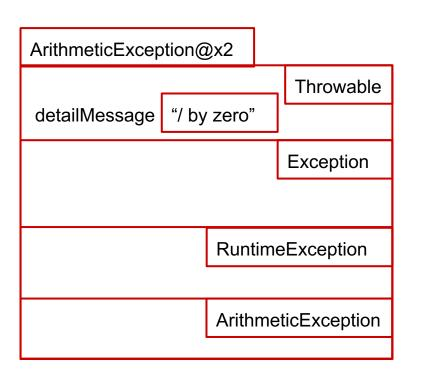
Two subclasses of Throwable exist:

Error: For errors from which one can't recover –don't "catch" them Exception: For errors from which a program could potentially recover –it's ok to "catch" them

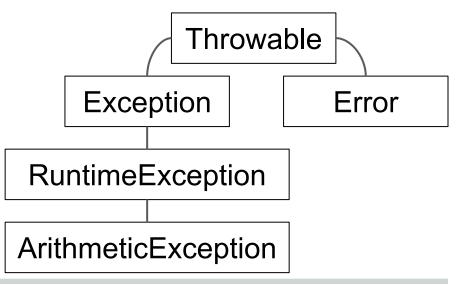




A Throwable instance: ArithmeticException



There are so many different kinds of exceptions we need to **organize** them.



Throwing an exception

When an exception is thrown, it is thrown to the place of call, which throws it out further to where that method was called. The code that called main will "catch" the exception and print the error message

at Ex.main(Ex.java:3)

```
class Ex {
            static void main(...) {
                  second():
                        AE
    5
    6
            static void second() {
                     third():
    8
                           AE
    10
            Static void third()
    11
                 int c=5/0;
    12
                                  AE
    13 }
AE = ArithmeticException
```

Decoding the output from an exception

```
public static void main(String[] args) {
          int div= 5/0;
                       Exception that
                        is thrown
                                                         message
Exception in thread "main" java.lang.ArithmeticException: / by zero
       at Animal.main(Animal.java:2)
                                            line number
    called method
```

Try statement: catching a thrown exception

```
try {
    code (this is the try-block)
}
catch (MyException ae) {
    code (this is the catch-block)
}
S; (code following the try statement)
```

ae is like a parameter. When the catch-block catches a thrown object,ae contains the object

To execute the try statement:

Execute the try-block. If it finishes without throwing an exception, fine.

If the try-block throws a MyException object, catch it (execute the catch block); else throw it out further.

If the exception was caught, execution proceeds to the code S following the try-statement.

throw keyword: Forcing a crash

Why might I want to crash the application?

```
parseInt("42") -> 42
parseInt("Sid") -> ???
```

```
class Integer {
  /** Parse s as a signed decimal integer.
    * Throw a NumberFormatException
    * if not possible */
    public static int parseInt(String s) {
        if (can't convert to int) {
              throw new NumberFormatException();
```

Demo 1: Read an Integer

- Ask the user to input an int
- Try to convert user input to an int
- If an exception is thrown, catch it and ask for more input

Exercise 3: Illegal Arguments

Create class Person with two fields, name and age.
Throw an IllegalArgumentException instead of having preconditions when given a null name or a non-positive age.

How to write an exception class

```
/** An instance is an exception */
public class OurException extends Exception {
       /** Constructor: an instance with message m*/
       public OurException(String m) {
          super(m);
       /** Constructor: an instance with no message */
       public OurException() {
          super();
```

throws clause

```
public static void second() {
    ...
    String line= kyboard.readLine();
    ...
    Unhandled exception type IOException
```

You may get an error message like the yellow one above. In that case, insert a throws clause as shown below.

```
public static void second() throws IOException {
    ...
    String line= kyboard.readLine();
}
```

throws clause for checked exceptions

```
/** Class to illustrate exception handling */
public class Ex {
       public static void main() {
       try { second(); } catch (OurException e) {}
       public static void second() throws OurException {
       third();
       public static void third() throws OurException {
       throw new OurException("mine");
```

If you're interested in the "controversy", http://docs.oracle.com/javase/tutorial/essential/exceptions/runtime.html

Demo 2: Pythagorean Solver

- Given a and b: solve for c in $a^2 + b^2 = c^2$
- Reads in input from keyboard
- Handles any exceptions

Key takeaways

Thrown exceptions bubble up the call stack until they are handled by a try-catch block. In the system, the call of method main **is** in a try-catch statement, and its catch block prints out information about the thrown exception.

```
CLASS BALL EXTENDS THROWABLE {}
CLASS P{
 P TARGET;
 P(P TARGET) {
    THIS.TARGET = TARGET;
  VOID AIM(BALL BALL) {
    TRY {
      THROW BALL;
    CATCH (BALL B) {
      TARGET, AIM(B);
  PUBLIC STATIC VOID MAIN (STRING[] ARGS) {
    P PARENT = NEW P(NULL):
    P CHILD = NEW P(PARENT):
    PARENT. TARGET = CHILD;
    PARENT, AIM (NEW BALL());
                         http://xkcd.com/1188/
```

Alt-Text: I'm trying to build character but Eclipse is really confusing.