

Disks and Files

- DBMS stores information on ("hard") disks.
- * This has major implications for DBMS design!
 - READ: transfer data from disk to main memory (RAM).
 - WRITE: transfer data from RAM to disk.
 - Both are high-cost operations, relative to in-memory operations, so must be planned carefully!

CS 432 Fall 2007

CS 432 Fall 2007

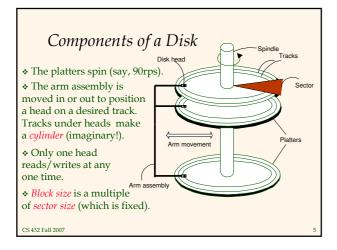
Why Not Store Everything in Main Memory?

- Costs too much. \$1000 will buy you either 128MB of RAM or 7.5GB of disk today (2002).
- * 2007: 12GB RAM or 4500GB of disk.
- Main memory is volatile. We want data to be saved between runs. (Obviously!)
- ✤ Typical storage hierarchy:
 - Main memory (RAM) for currently used data.
 - Disk for the main database (secondary storage).
 - Tapes for archiving older versions of the data (tertiary storage).

Disks

- * Secondary storage device of choice.
- Main advantage over tapes: <u>random access</u> vs. sequential.
- Data is stored and retrieved in units called disk blocks or pages.
- Unlike RAM, time to retrieve a disk page varies depending upon location on disk.
 - Therefore, relative placement of pages on disk has major impact on DBMS performance!

CS 432 Fall 2007



Accessing a Disk Page

- Time to access (read/write) a disk block:
 - *seek time* (moving arms to position disk head on track)
 - rotational delay (waiting for block to rotate under head)
 - transfer time (actually moving data to/from disk surface)
- Seek time and rotational delay dominate.
 - Seek time varies from about 1 to 20msec
 - Rotational delay varies from 0 to 10msec
 - Transfer rate is about 1msec per 4KB page
- Key to lower I/O cost: reduce seek/rotation delays! Hardware vs. software solutions?

Arranging Pages on Disk

- * `Next' block concept:
 - blocks on same track, followed by
 - blocks on same cylinder, followed by
 - blocks on adjacent cylinder
- Blocks in a file should be arranged sequentially on disk (by `next'), to minimize seek and rotational delay.
- For a sequential scan, <u>pre-fetching</u> several pages at a time is a big win!

CS 432 Fall 2007

RAID

- Disk Array: Arrangement of several disks that gives abstraction of a single, large disk.
- $\boldsymbol{\star}$ Goals: Increase performance and reliability.
- Two main techniques:
 - Data striping: Data is partitioned; size of a partition is called the striping unit. Partitions are distributed over several disks.
 - Redundancy: More disks => more failures. Redundant information allows reconstruction of data if a disk fails.

CS 432 Fall 2007

RAID Levels

- ✤ Level 0: No redundancy
- Level 1: Mirrored (two identical copies)
 - Each disk has a mirror image (check disk)
 - Parallel reads, a write involves two disks.
 - Maximum transfer rate = transfer rate of one disk
- Level 0+1: Striping and Mirroring
 - · Parallel reads, a write involves two disks.
 - Maximum transfer rate = aggregate bandwidth

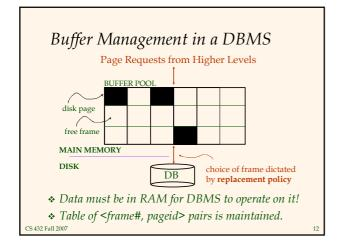
RAID Levels (Contd.)

- ✤ Level 3: Bit-Interleaved Parity
 - Striping Unit: One bit. One check disk.
 - Each read and write request involves all disks; disk array can process one request at a time.
- Level 4: Block-Interleaved Parity
 - Striping Unit: One disk block. One check disk.
 - Parallel reads possible for small requests, large
 - requests can utilize full bandwidth
- Writes involve modified block and check disk
- Level 5: Block-Interleaved Distributed Parity
 Similar to RAID Level 4, but parity blocks are
 - distributed over all disks

CS 432 Fall 2007

Disk Space Management

- Lowest layer of DBMS software manages space on disk.
- ✤ Higher levels call upon this layer to:
 - allocate/de-allocate a page
 - read/write a page
- Request for a *sequence* of pages must be satisfied by allocating the pages sequentially on disk! Higher levels don't need to know how this is done, or how free space is managed.





When a Page is Requested ...

- ✤ If requested page is not in pool:
 - Choose a frame for *replacement*
 - If frame is dirty, write it to disk
 - Read requested page into chosen frame
- \clubsuit Pin the page and return its address.

☑ If requests can be predicted (e.g., sequential scans) pages can be <u>pre-fetched</u> several pages at a time!

CS 432 Fall 2007

More on Buffer Management

- Requestor of page must unpin it, and indicate whether page has been modified:
 - *dirty* bit is used for this.
- Page in pool may be requested many times,
 a *pin count* is used. A page is a candidate for replacement iff *pin count* = 0.
- CC & recovery may entail additional I/O when a frame is chosen for replacement. (Write-Ahead Log protocol; more later.)

CS 432 Fall 2007

CS 432 Fall 2007

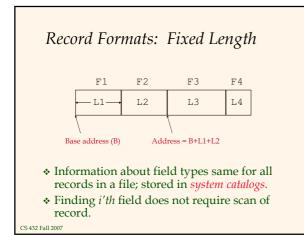
Buffer Replacement Policy

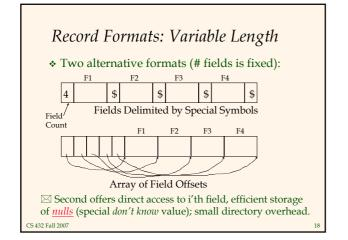
- Frame is chosen for replacement by a replacement policy:
- Least-recently-used (LRU), Clock, MRU etc.
- Policy can have big impact on # of I/O's; depends on the access pattern.
- * <u>Sequential flooding</u>: Nasty situation caused by LRU + repeated sequential scans.
 - # buffer frames < # pages in file means each page request causes an I/O. MRU much better in this situation (but not in all situations, of course).

DBMS vs. OS File System

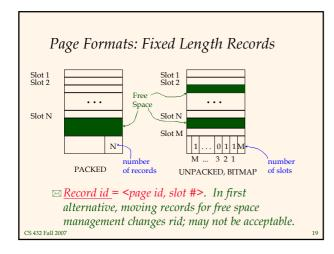
OS does disk space & buffer mgmt: why not let OS manage these tasks?

- Differences in OS support: portability issues
- Some limitations, e.g., files can't span disks.
- Buffer management in DBMS requires ability to:
 pin a page in buffer pool, force a page to disk
 - pin a page in buffer pool, force a page to disk (important for implementing CC & recovery),
 - adjust *replacement policy,* and pre-fetch pages based on access patterns in typical DB operations.














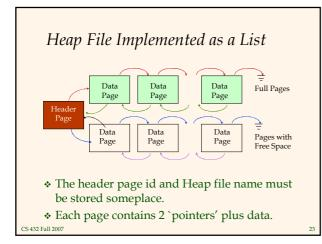


Files of Records


- Page or block is OK when doing I/O, but higher levels of DBMS operate on *records*, and *files of records*.
- * FILE: A collection of pages, each containing a collection of records. Must support:
 - insert/delete/modify record
 - read a particular record (specified using record id)
 - scan all records (possibly with some conditions on the records to be retrieved)

Unordered (Heap) Files

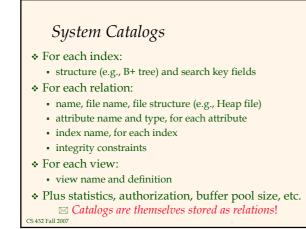
- Simplest file structure contains records in no particular order.
- As file grows and shrinks, disk pages are allocated and de-allocated.
- ✤ To support record level operations, we must:
 - keep track of the *pages* in a file
 - keep track of *free space* on pages
 - keep track of the *records* on a page
- There are many alternatives for keeping track of this.











Attr_Cat(attr_name, rel_name, type, position)

		type	position
attr_name	Attribute_Cat	string	1
rel_name	Attribute_Cat	string	2
type	Attribute_Cat	string	3
position	Attribute_Cat	integer	4
sid	Students	string	1
name	Students	string	2
login	Students	string	3
age	Students	integer	4
gpa	Students	real	5
fid	Faculty	string	1
fname	Faculty	string	2
sal	Faculty	real	3

Summary

- * Disks provide cheap, non-volatile storage.
 - Random access, but cost depends on location of page on disk; important to arrange data sequentially to minimize *seek* and *rotation* delays.
- * Buffer manager brings pages into RAM.
 - Page stays in RAM until released by requestor.
 - Written to disk when frame chosen for replacement (which is sometime after requestor releases the page).
 - Choice of frame to replace based on *replacement policy*.
 - Tries to *pre-fetch* several pages at a time.

Summary (Contd.)

* DBMS vs. OS File Support

- DBMS needs features not found in many OS's, e.g., forcing a page to disk, controlling the order of page writes to disk, files spanning disks, ability to control pre-fetching and page replacement policy based on predictable access patterns, etc.
- Variable length record format with field offset directory offers support for direct access to i'th field and null values.
- Slotted page format supports variable length records and allows records to move on page.
 CS 432 Fall 2007

Summary (Contd.)

- File layer keeps track of pages in a file, and supports abstraction of a collection of records.
 - Pages with free space identified using linked list or directory structure (similar to how pages in file are kept track of).
- Indexes support efficient retrieval of records based on the values in some fields.
- Catalog relations store information about relations, indexes and views. (*Information that is common to all records in a given collection.*)