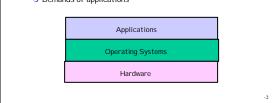
<u>2:</u> <u>Architectural Underpinnings</u> <u>and Application Requirements</u> 1/11/2004 8:59 PM

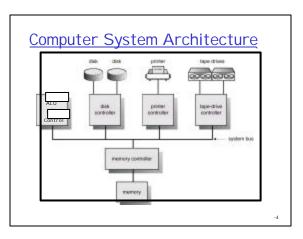
OS Layer

- Remember OS is a layer between the underlying hardware and application demands
- OS functionality determined by both
 Features of the hardware
 Demands of applications



Raw Materials

- What does the OS have to work to provide an efficient, fair, convenient, secure computing platform?
- Raw hardware
 - CPU architecture (instruction sets, registers, busses, caches, DMA controllers, etc.)
 - Peripherals (CD-ROMs, disk drives, network interfaces, etc.)



<u>CPU</u>

Registers

- Local storage or scratch space
- Arthimetic logic unit (ALU)
 - Addition, multiplication, etc (integer and/or floating point)
 - Logical operations like testing for equality or 0
 Operations performed by loading values into registers from memory, operating on the values in the registers, then saving register values back to memory
- Control unit
 - Cause a sequence of instructions, stored in memory to be retrieved and executed
 - Fetch instruction from memory, decode instruction, signal
 - functional units to carry out tasksPC = program counter contains memory address of
 - instruction being processed
 - IR instruction register copy of the current instruction

Bus and Memory

Bus

- ${\scriptstyle \bigcirc}$ Address lines, data lines, some lines for arbitration
- $\odot\,$ Internal communication pathway between CPU, memory and device controllers
- \odot Sometimes one system bus; sometimes separate memory bus and I /O bus
- Memory
 - Both data and instructions must be loaded from memory into the CPU in order to be executed
 - To access memory, address placed in memory address register and command register written
 - Range of memory addresses? Size of data register? Determined by memory technology

Devices

- Device controllers
 - Small processing units that connect a device to the system bus
 - Registers that can be read/written by CPU
 command register (what to do), status register (is the device busy? Has the device completed a request?), data register to store data bring written to the device or read from the device
- Device drivers
 - Software to hide the complexities of the device
 - controller interface behind a higher level logical API • Example: read Iba 10 instead vs. write command value 0x30 to command register, address 10 to address register,...

Better Raw Material?

- The "better" the underlying hardware, the better computing experience the OS can expose
- Certainly the faster the CPU, the more memory, etc. the better experience the OS can expose to applications
- Also there are some features that the hardware can provide to make the OS's job much easier
- Lets see if we can guess some...

Enforcing Protection

- I f we want the operating system to be able to enforce protection and policies on all user processes, what can give the OS the power to do that?
 - Protected Instructions
 - Deny applications direct access to the hardware
 - Protected Mode of Execution (user vs kernel)
 - Memory protection hardware

Protected Instructions

- If you would look over the assembly language for a computer, you may notice that some instructions look pretty dangerous
 - Should any application be allowed to directly execute the halt instruction? Denial of service attack?
 - Should any application be allowed to directly access I /O devices? Read any ones files from disk?
- Hardware can help OS by designating some instructions as protected instructions that only the OS can issue
- How can the hardware tell whether it is OS (kernel) code or user code?

-10

Protected Mode

- In addition to designating certain instructions as protected instructions, the hardware would need to be able to distinguish the OS from user apps
- Most architectures have a "mode" value in a protected register
 - When user applications execute, the mode value is set to one thing
 - When the OS kernel executes, the mode value set to something else
 - $\odot\,$ I f code running in user mode, an attempt to execute protected instructions will generate an exception
- Switching the mode value must of course be protected
 Some architectures support more protection
 - modes than just user/kernel

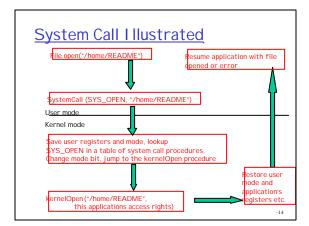
-11

Switching Modes

- So how do we switch between an OS running in kernel mode and an application running in user mode?
 - \odot OS could set the mode bit to a different mode before allowing the application to run on the CPU
 - If an application needs to access a protected resource to accomplish its task (like read a file or send a message on the network), how can it do that at user mode?
- Once an application is running how can we force it to relinquish control?

System Calls

- If an application legitimately needs to access a protected feature (Ex. read a file from disk, it calls a special OS procedure called a "system call"
 - System call instruction executed with a parameter that designates specific call desired and any other parameters needed
 - The state of the user program is saved so that it can be restored (context switch to the OS)
 - Control passed to an OS procedure to accomplish the task and mode bit changed!
 - OS procedure runs at the request of the user program but can verify the user program's "rights" and refuse to perform the action if necessary
 - On completion of the system call, the state of user program including the old mode bit is restored



Memory Protection Image: All code that executes on the CPU must be loaded into memory (its code, its data, etc.) Image: Image:

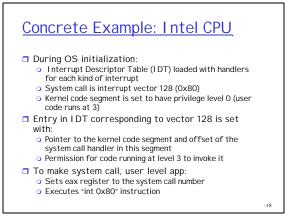
-15

-13

Simple Memory Protection Hardware Give each process a contiguous set of memory addresses to use and dedicate two registers to specifying the top and the bottom of this region • Of course, changing the base and limit register must be protected! When process 1 executing, base and limit set to point to process 1's memory region if process 1 tries to load or store to addresses outside this region then hardware will transfer control to the OS Memory protection hardware generally more powerful that base and limit registers (page tables, TLB, etc.) -16

Transferring Control to the OS A system call causes control to be transferred to the OS at the application's request Other things can cause control to be transferred to the OS but not at the application's request Could be that the application did something wrong like tried to address memory it shouldn't or tries to divide by 0, etc.

Could be that a hardware device is requesting service



A Day in the Life of the OS

- When a machine reboots, the operating system will execute for some time to initialize the state of the machine and to start up certain system processes
- Once initialization is complete, the OS only executes when some "event" (e.g. system call, device interrupt) occurs that require its attention
- When an event occurs
 - The current state of the machine is saved
 - The mode changes to protected mode
 - An event handler procedure is executed (handlers for all possible events must be specified)

-19

Interrupts and Exceptions

- Two main types of events
- Exceptions are caused by software
 - Normal software requests for OS service are called "traps"
 Software errors that transfer control to the OS are
 - called "faults"
- Interrupts are caused by hardware (e.g. device notifies CPU that it has completed an I/O request)
- Warning: Understand the various types but don't worry too much about the names
 - Sometimes system calls called software interrupts
 Sometimes say "trap to the OS" to handle a hardware interrupt

-22

Overlapping I/O and Computation

- □ If we want the OS to be able to efficiently keep the CPU busy, then I/O devices need to be able to operate independently
- Even if CPU can do other work while I/O is pending, system is still inefficient if CPU constantly needs to check for I/O completion (polling)
 - Interrupts
 - O DMA
 - Buffering

-21

Interrupt Driven I/O

- CPU uses special instructions or writes to special memory addresses (memory mapped I/O) to initiate the I/O request
- Device will perform the request while the CPU does other work
- When the request is complete, the device will send an interrupt signal to the CPU via a shared bus
- Interrupt causes control to transfer to the OS (even if an application is in the middle of execution)
- Interrupt handler saves the context of the current process and then uses the interrupt type to index into a vector table of routines
- Control switches to the procedure registered in the table to handle the specific interrupt

Interrupting interrupts?

- What happens if get another interrupt while processing one? I nformation about first interrupt could be lost
- Disable interrupts while processing an interrupt
- When finished processing an interrupt, check other devices with pending requests for a "done" status

-23

Intel Architecture's PIC

- Programmable Interrupt Controller (PIC) is a chip that offloads some interrupt processing from the main CPU
- Serves a referee to prioritize interrupt signals and allows devices to prevent conflicts
 - Device interrupts go to the PIC; PIC determines which device raised the interrupt; Sends interrupt to the CPU with a value indicating the interrupt service routine to invoke
 - $\odot\,$ I f multiple interrupts, PIC will buffer them and send them one at a time to the CPU
- Treated by the main CPU as a peripheral

<u>Request Processing With</u> Interrupts

- To issue a request, OS executes the "top half" initiates request processing
 - O Check if device is available
 - If so write command, address and data registers
 - Stores info about the request issued
 - CPU returns to other processing: device controller gets busy working on request
- When request is done, "bottom half" completes request
 - ${\scriptstyle \bigcirc}$ device controller interrupts the CPU, finds interrupt
 - handler and retrieves info stored about the request • CPU copies data from the device controller registers to
 - main memory if needed Sets device status to available

-25

DMA

- Still if we want to transfer large chunks of data,
 - CPU will still need to be very involved • For each small chunk of data, CPU must write a command to the command and address registers and transfer data to/from the data register
 - Very regular pattern
- DMA or Direct Memory Access automates this process and provides even greater overlap of computation and I/O
 - Tell device controller with DMA: Starting memory address and length and it will get each piece directly from memory as it needs it
 - Scatter/gather list: don't limit it to single start/length

Buffering

- \hfill Still more can be one to overlap computation and $\hfill{I/O}$
- What if I/O is slow enough and requested frequently enough, all processes may be waiting for I/O
 - I/O bound vs compute bound jobs
- For writes, copy data to a buffer and then allow process to continue while data is written from buffer to device
 - If system crashes?
- For reads, read data ahead in anticipation of demand

-27

Memory Mapped I/O

- will be mapped to the registers of the device
 The CPU thinks it is reading/writing memory locations (same instructions, same addressing scheme)
- Without memory mapped I/O, CPU needs a way to name each register on each device controller
 - Special instructions? Device/register addresses?
 Required knowledge of number and type of devices at design time

-28

-26

Regaining the CPU

- □ If a user application is running on the CPU, what can the OS do to make it yield the CPU after its turn?
 - Timer (clock) operation
 - Timer generates interrupts on a regular interval to transfer control back to the OS
- What will the OS due when it regains control? Give another application a chance to run
 - Which one? Scheduling
 - How? Context Switch
 - More on this later...

-29

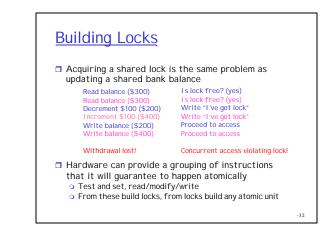
Synchronization

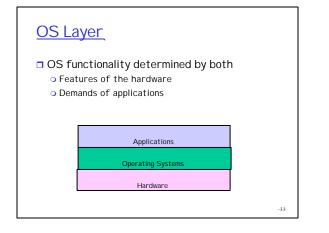
- When we write a program, we think about adjacent instructions happening in order without interruption
- We've seen lots of things that can interrupt the execution of a process (timers, I/O request completion, etc.)
 - Most times this is ok; the state of our process is restored and the illusion is maintained
 - But sometimes it is really important that two things happen together with no interruption
 - Specifically if two processes are sharing resources
 Example: two processes updating a shared database of account balances; one reads balance and adds \$100, one reads balance and removes \$100

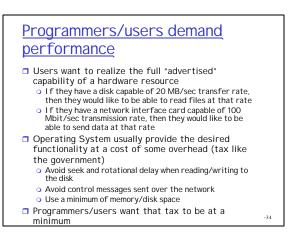
Hardware support for Synchronization

- Need a way to guarantee that a sequence of instructions occur at once – at least with respect to other entities that are accessing the same data
- Solution 1: Disable Interrupts
 - Until re-enabled, instruction sequence will run to completion
 - Would you like to allow applications to do this?
- Solution 2: Provide Locks
 - Acquire lock, perform sequence, release lock
 - Sequence may be interrupted but interruption not visible to others because they wait to acquire the lock


-31







Performance Optimization **OS** Goals Operating systems try to optimize their So operating systems should: algorithms to minimize the "tax" on applications Abstract the raw hardware What algorithms minimize the tax? That is a hard Protect apps from each other Not allow applications to monopolize more that their fair question - depends on what your workload is share of system resources Example: What data do you keep in memory? Provide desired functionality • LRU is generally good but is exactly the wrong thing for • Expose the raw capability of the hardware, minimizing large sequential accesses the "tax" Optimize for the "common" case? Adapt? Let Optimize for the expected (any?) workload applications give hints? • Be simple enough that the code executes quickly and can be debugged easily Does this sound like a big job to anyone?



<u>Application demands exceed OS</u> <u>functionality?</u>

- Not all applications are happy with the operating system's services
- Many things an operating system does, application programmers could do on their own if they were sufficiently motivated
- Examples:
 - Databases traditionally ask for a raw disk partition and manage it themselves (who needs the FS?)
 - User-level thread libraries can be more efficient than kernel level threads

-39

Application Moves Into the OS

If a computer system is going to be used, for one application, can avoid overhead of crossing user/kernel protection boundary by putting the application in the kernel

Driving forces for OS development?

- Many times platform implies operating system; system hardware usually marketed more than OS
- Choice of OS for the PC platform is not the norm
 Even on PC platform, what drives OS development
- Application mix, stability, politics bigger factors than OS features?
 - OS features driven by stability and ease of porting/writing apps
- All this implies OS you use every day doesn't follow the bleeding edge like hardware